

Products and Solutions for Science and Research



Products and Solutions for Science and Research





About Sartorius

Sartorius is an internationally leading process technology supplier covering the segments of biotechnology and mechatronics. The Goettingen-based company founded in 1870 currently employs a good 3,660 persons. Its biotechnology segment focuses on filtration and separation applications, fermenters and proteomics. The mechatronics segment particularly consists of products for weighing, measurement and automation technology in laboratory and industrial applications.

Sartorius key customers are from the pharmaceutical, chemical and food and beverage industries and from numerous research and educational institutes of the public sector.

Sartorius has its own production facilities in Europe, Asia and America as well as sales subsidiaries and local commercial agencies in more than 110 countries.

Table of Content

Major Filtration Applications	11	Minisart® SRP Units with PTFE Membrane	39	Sartoclear® P Depth Filter Capsules for Bench Scale Trials	83
Sample Cleaning		WITH FILL MEMOTANE	39	Capsules for Belieff Scale Illais	03
Particle and Protein Removal	12	Re-usable 13 mm Syringe Filter Holders	41	Low-cost Polycarbonate Holder	85
Concentration of Proteins	13	Re-usable 25 mm Syringe	71	25 mm Stainless Steel Filter Holder for In-line Filtration	86
Sterile Venting; Air Gas Filtration; Clean Room Monitoring	14	Filter Holders	43	47 mm Stainless Steel Filter	00
		Ultrasart D20 for LAL Tests		Holder for In-line Filtration	87
Sterilizing Filtration of Aqueous Solutions	15	without Interference	45	Chemical-resistant PTFE Holders	88
MI. 1 II 6 1 . 1 . 1 . 2	4.5	Accessories for Minisarts®		6	
Which Unit for which Volume?	15	and Re-usable Syringe Filter Holders	46	Stainless Steel Holder with 200 ml Capacity	90
Microbiological Quality Control	16	Sartorius Sartolab® RF BT		Stainless Steel Holder	
		Vacuum Filtration Units	47	with 2 Liter Capacity	91
Filtration	19		••	men 2 2.ce. Supue.cy	٠.
Low Adsorption Cellulose Acetate		25 mm Glass Holder for the Filtration of Small Volumes	48	142 mm Stainless Steel Holder for the Filtration of up to about	
Membrane Filters, Type 111, for the Filtration of Aqueous Solutions	20	50 mm Glass Holder with		50 Liter Volumes	92
Chemical Resistant RC-Membrane	20	Protective PTFE Ring	49	GMP-complying 142 mm Stainless Steel Holder with Sanitary Flanges	03
Filters, Type 184, for the Filtration		All-glass Holder	50	Steer Holder With Samtary Hanges	55
of Organic Solvents	22	3		GMP-complying 293 mm Stainless	
D. I. I. M. I. File		Polycarbonate Holders	51	Steel Holder with Sanitary Flanges	94
Polyethersulfone Membrane Filters, Type 154, for the Filtration of		Accessories for		Modular Assembly System	
Aqueous and Aggressive Solutions	23	Vacuum Filter Holders	53	for Stainless Steel Filter	
Cellulose Nitrate (Ester) Membrane		Sartolab® P20 and Sartolab® P20		Housings	95
Filters, Type 113, for Sample		plus for Reliable Sterile Filtration		Accessories for Pressure	
Pretreatment, Particle Testing		of Tissue Culture Solutions	56	Filtration Units	96
and Chemotaxis	24				
		SartoScale Filter		Filtration Systems	
Polyamide Membrane Filters,		Test Disposables	58	with Pressure Tanks	97
Type 250, for the Filtration of Alkalin Solutions and Organic Solvents	26	Sartobran® P 150 and		Midisart® 2000	
Solutions and Organic Solvents	20	Sartobran® P 300 Capsules	60		104
Hydrophobic PTFE Membrane		•		3	
Filters, Type 118, for the Filtration		Sartoguard PES Membrane		Midisart® BV Sterile Venting	
of Air, Gases or Chemicals	27	Prefiltration MidiCaps®	61	Filter on Disposable Bag and	100
Polycarbonate Track-Etch-		Sartobran® P MidiCaps®		Tubing Assemblies	106
Membrane Filters, Type 230,		Sterilizing MidiCaps®	64	Sartofluor® MidiCaps® with PTFE	
for the Analysis of Particles	29				107
		Sartopore® 2 150		J	
Glass Fiber Prefilters for Larger		and Sartopore® 2 300	66	Hydrophobic PTFE Membranes,	
Totally Filterable Volumes in Clarification and Sterile Filtration	30	Sartopore® 2		Type 118, for the Filtration of Air, Gases or Chemicals	109
Clarification and Sterile Hitration	30	Sterilizing Grade MidiCaps®	67	All, Gases of Chemicals	109
Ultrafiltration Membrane Filters		Seemang Grade Marcaps	07	25 mm Stainless Steel Filter	
from PES 146, CTA 145 and		Sartopore® 2 XLI 0.2 μm			111
RC 144 for the Concentration,		Sterilizing Grade MidiCaps®			
Purification and Removal of	0.4	and Capsules	69	47 mm Stainless Steel Filter	440
Proteins	31	Sartopore® 2 XLG 0.2 μm		Holder for In-line Filtration	112
Minisart® 0.2 μm Syringe Filter		Sterilizing Grade MidiCaps®	72	Sartofluor® Mini Cartridges	
Holders for Rapid Small		Jeening Grade invariants	, _	_	113
Volume Sterilization with		MidiCaps® for the Particle		-	
Maximum User Convenience	33	Removing Filtration or	7.5	Housings for Sterile Air Venting	
High Flow Bata Minisont® Coming		Prefiltration	75	and for Air Gas Filtration	115
High Flow Rate Minisart® Syringe Filters for Particle Removal,		Wash Water Capsules	79	Sartocon® Slice	116
Ultracleaning and Prefiltration	34	rasii rratei Capsuics	, ,	Surfacein Since	0
J		Mini Filter Cartridges for the		SartoJet Pump. Four-piston	
Minisart® RC Units with Hydrophilic,		Particle-removing Filtration or		Diaphragm Pump for Sartocon®	_
Solvent_resistant RC_membranes	36	Prefiltration	Ω1	Slice Crossflow Filtration System	117

Sartocon® Slice 2000 Crossflow Cassette	119	Vivawell Vac 8-Strip Plate	174	Filtration
Sartocon® Slice 200	100	Vivapure® mini maxiprep Protein A & G Spin Columns	176	riitration
Stainless Steel Holder	120	V		
Sartoflow [®] Slice 200 Benchtop Crossflow System	121	Vivapure® mini maxiprep MC Spin Columns	178	Ultrafiltration & Sample Preparation
Filter Papers	122	Vivapure® Anti-HSA/IgG Kits – for Human Albumin and Human Albumin/IgG Depletion	179	
Chemical Compatibility	124	Vivapure® C18 Micro Spin Columns	180	Membrane Chromatography
Ultrafiltration &		Spiri Columns	100	
Sample Preparation	131	Adenovirus Purification with Vivapure® AdenoPACK kits	181	
Vivaspin 500	132			Microbiological Control
24-Well Ultrafiltration Frame Sa and Fast Protein Concentration	fe	Lentivirus Purification with Vivapure® LentiSELECT Kit	184	
in High Throughput Format	133	UV-Vis Spectrophotometer VivaSpec	186	Bags for Fluid Handling
Vivaspin 2	134			bays for Fluid Handling
Centrisart® I	136	Membrane Chromatography	187	
Vivaspin 4	137	Sartobind® –		
Vivaspin 6	139	The Pace Maker in Membrane Adsorber Technology	188	Laboratory Water Systems
Vivaspin 15	141	for Robust Separations	189	
Vivaspin 15R	143	Sartobind® 4 mm Capsules	102	Cell Cultivation Systems
Vivaspin 20	144	for Polishing	192	
Vivaspin 20 Vivaclear Centrifugal Filters	144 147	Microbiological Control	197	
·		Microbiological Control Air Sampler for	197	Homogenizers & Centrifuges
Vivaclear Centrifugal Filters Vivacell 70	147	Microbiological Control		Homogenizers & Centrifuges
Vivaclear Centrifugal Filters	147 148	Microbiological Control Air Sampler for	197	Homogenizers & Centrifuges
Vivaclear Centrifugal Filters Vivacell 70	147 148	Microbiological Control Air Sampler for Critical Applications AirPort MD8 Air Sampler	197 198 199	Homogenizers & Centrifuges
Vivacell 70 Vivacell 100 Vivacell 250	147 148 151 154	Microbiological Control Air Sampler for Critical Applications	197 198	Homogenizers & Centrifuges Filter Integrity Testing Systems
Vivaclear Centrifugal Filters Vivacell 70 Vivacell 100	147 148 151	Microbiological Control Air Sampler for Critical Applications AirPort MD8 Air Sampler	197 198 199	
Vivacell 70 Vivacell 100 Vivacell 250	147 148 151 154	Microbiological Control Air Sampler for Critical Applications AirPort MD8 Air Sampler Gelatine Membrane Filters BACTair™	197 198 199 200	
Vivaclear Centrifugal Filters Vivacell 70 Vivacell 100 Vivacell 250 Vivaflow 50 Vivaflow 200	147 148 151 154 156	Microbiological Control Air Sampler for Critical Applications AirPort MD8 Air Sampler Gelatine Membrane Filters BACTair™ Accessories	197 198 199 200 201	Filter Integrity Testing Systems
Vivaclear Centrifugal Filters Vivacell 70 Vivacell 100 Vivacell 250 Vivaflow 50	147 148 151 154 156 158	Microbiological Control Air Sampler for Critical Applications AirPort MD8 Air Sampler Gelatine Membrane Filters BACTair™	197 198 199 200	Filter Integrity Testing Systems Weighing Technology
Vivaclear Centrifugal Filters Vivacell 70 Vivacell 100 Vivacell 250 Vivaflow 50 Vivaflow 200 Vivapore Solvent Absorption Concentrators Ultrafiltration Membrane Filters	147 148 151 154 156	Microbiological Control Air Sampler for Critical Applications AirPort MD8 Air Sampler Gelatine Membrane Filters BACTair™ Accessories for the MD8 Air Samplers Gridded Membrane Filters from Cellulose Nitrate	197 198 199 200 201	Filter Integrity Testing Systems
Vivaclear Centrifugal Filters Vivacell 70 Vivacell 100 Vivacell 250 Vivaflow 50 Vivaflow 200 Vivapore Solvent Absorption Concentrators Ultrafiltration Membrane Filters from PES 146, CTA 145 and	147 148 151 154 156 158	Microbiological Control Air Sampler for Critical Applications AirPort MD8 Air Sampler Gelatine Membrane Filters BACTair™ Accessories for the MD8 Air Samplers Gridded Membrane Filters from Cellulose Nitrate (Cellulose Ester)	197 198 199 200 201	Filter Integrity Testing Systems Weighing Technology for Laboratories
Vivaclear Centrifugal Filters Vivacell 70 Vivacell 100 Vivacell 250 Vivaflow 50 Vivaflow 200 Vivapore Solvent Absorption Concentrators Ultrafiltration Membrane Filters	147 148 151 154 156 158	Microbiological Control Air Sampler for Critical Applications AirPort MD8 Air Sampler Gelatine Membrane Filters BACTair™ Accessories for the MD8 Air Samplers Gridded Membrane Filters from Cellulose Nitrate	197 198 199 200 201	Filter Integrity Testing Systems Weighing Technology for Laboratories Moisture & Water Content
Vivaclear Centrifugal Filters Vivacell 70 Vivacell 100 Vivacell 250 Vivaflow 50 Vivaflow 200 Vivapore Solvent Absorption Concentrators Ultrafiltration Membrane Filters from PES 146, CTA 145 and RC 144 for the Concentration,	147 148 151 154 156 158	Microbiological Control Air Sampler for Critical Applications AirPort MD8 Air Sampler Gelatine Membrane Filters BACTair™ Accessories for the MD8 Air Samplers Gridded Membrane Filters from Cellulose Nitrate (Cellulose Ester) acc. to ISO Standards, Sterile and	197 198 199 200 201	Filter Integrity Testing Systems Weighing Technology for Laboratories
Vivacelar Centrifugal Filters Vivacell 70 Vivacell 100 Vivacell 250 Vivaflow 50 Vivaflow 200 Vivapore Solvent Absorption Concentrators Ultrafiltration Membrane Filters from PES 146, CTA 145 and RC 144 for the Concentration, Purification and Removal of	147 148 151 154 156 158	Microbiological Control Air Sampler for Critical Applications AirPort MD8 Air Sampler Gelatine Membrane Filters BACTair™ Accessories for the MD8 Air Samplers Gridded Membrane Filters from Cellulose Nitrate (Cellulose Ester) acc. to ISO Standards, Sterile and Individually Packaged, for Colony Counting Microsart® e.motion Dispenser	197 198 199 200 201 202	Filter Integrity Testing Systems Weighing Technology for Laboratories Moisture & Water Content
Vivacelar Centrifugal Filters Vivacell 70 Vivacell 100 Vivacell 250 Vivaflow 50 Vivaflow 200 Vivapore Solvent Absorption Concentrators Ultrafiltration Membrane Filters from PES 146, CTA 145 and RC 144 for the Concentration, Purification and Removal of Proteins Vivacon® 500 – For DNA Sample Desalting and Concentration	147 148 151 154 156 158 160	Microbiological Control Air Sampler for Critical Applications AirPort MD8 Air Sampler Gelatine Membrane Filters BACTair™ Accessories for the MD8 Air Samplers Gridded Membrane Filters from Cellulose Nitrate (Cellulose Ester) acc. to ISO Standards, Sterile and Individually Packaged, for Colony Counting Microsart® e.motion Dispenser Microsart® e.motion	197 198 199 200 201 202 205 206	Filter Integrity Testing Systems Weighing Technology for Laboratories Moisture & Water Content
Vivacelar Centrifugal Filters Vivacell 70 Vivacell 100 Vivacell 250 Vivaflow 50 Vivaflow 200 Vivapore Solvent Absorption Concentrators Ultrafiltration Membrane Filters from PES 146, CTA 145 and RC 144 for the Concentration, Purification and Removal of Proteins Vivacon® 500 – For DNA Sample Desalting and Concentration Vivacon® 2	147 148 151 154 156 158 160	Microbiological Control Air Sampler for Critical Applications AirPort MD8 Air Sampler Gelatine Membrane Filters BACTair™ Accessories for the MD8 Air Samplers Gridded Membrane Filters from Cellulose Nitrate (Cellulose Ester) acc. to ISO Standards, Sterile and Individually Packaged, for Colony Counting Microsart® e.motion Dispenser	197 198 199 200 201 202	Filter Integrity Testing Systems Weighing Technology for Laboratories Moisture & Water Content Measurement
Vivacelar Centrifugal Filters Vivacell 70 Vivacell 100 Vivacell 250 Vivaflow 50 Vivaflow 200 Vivapore Solvent Absorption Concentrators Ultrafiltration Membrane Filters from PES 146, CTA 145 and RC 144 for the Concentration, Purification and Removal of Proteins Vivacon® 500 – For DNA Sample Desalting and Concentration	147 148 151 154 156 158 160	Microbiological Control Air Sampler for Critical Applications AirPort MD8 Air Sampler Gelatine Membrane Filters BACTair™ Accessories for the MD8 Air Samplers Gridded Membrane Filters from Cellulose Nitrate (Cellulose Ester) acc. to ISO Standards, Sterile and Individually Packaged, for Colony Counting Microsart® e.motion Dispenser Microsart® e.motion Membrane Filters	197 198 199 200 201 202 205 206	Filter Integrity Testing Systems Weighing Technology for Laboratories Moisture & Water Content Measurement
Vivacell 70 Vivacell 70 Vivacell 100 Vivacell 250 Vivaflow 50 Vivaflow 200 Vivapore Solvent Absorption Concentrators Ultrafiltration Membrane Filters from PES 146, CTA 145 and RC 144 for the Concentration, Purification and Removal of Proteins Vivacon® 500 – For DNA Sample Desalting and Concentration Vivacon® 2 For DNA Sample Desalting and Concentration	147 148 151 154 156 158 160	Microbiological Control Air Sampler for Critical Applications AirPort MD8 Air Sampler Gelatine Membrane Filters BACTair™ Accessories for the MD8 Air Samplers Gridded Membrane Filters from Cellulose Nitrate (Cellulose Ester) acc. to ISO Standards, Sterile and Individually Packaged, for Colony Counting Microsart® e.motion Dispenser Microsart® e.motion Membrane Filters Cellulose Nitrate (Cellulose Ester) Membrane Filters Gridded,	197 198 199 200 201 202 205 206	Filter Integrity Testing Systems Weighing Technology for Laboratories Moisture & Water Content Measurement
Vivacell 70 Vivacell 70 Vivacell 100 Vivacell 250 Vivaflow 50 Vivaflow 200 Vivapore Solvent Absorption Concentrators Ultrafiltration Membrane Filters from PES 146, CTA 145 and RC 144 for the Concentration, Purification and Removal of Proteins Vivacon® 500 – For DNA Sample Desalting and Concentration Vivacon® 2 For DNA Sample Desalting and Concentration Vivapure® – Ion Exchange	147 148 151 154 156 158 160 162 164	Microbiological Control Air Sampler for Critical Applications AirPort MD8 Air Sampler Gelatine Membrane Filters BACTair™ Accessories for the MD8 Air Samplers Gridded Membrane Filters from Cellulose Nitrate (Cellulose Ester) acc. to ISO Standards, Sterile and Individually Packaged, for Colony Counting Microsart® e.motion Dispenser Microsart® e.motion Membrane Filters Cellulose Nitrate (Cellulose	197 198 199 200 201 202 205 206	Filter Integrity Testing Systems Weighing Technology for Laboratories Moisture & Water Content Measurement Mass Metrology Electroanalysis
Vivacell 70 Vivacell 70 Vivacell 100 Vivacell 250 Vivaflow 50 Vivaflow 200 Vivapore Solvent Absorption Concentrators Ultrafiltration Membrane Filters from PES 146, CTA 145 and RC 144 for the Concentration, Purification and Removal of Proteins Vivacon® 500 – For DNA Sample Desalting and Concentration Vivacon® 2 For DNA Sample Desalting and Concentration	147 148 151 154 156 158 160	Microbiological Control Air Sampler for Critical Applications AirPort MD8 Air Sampler Gelatine Membrane Filters BACTair™ Accessories for the MD8 Air Samplers Gridded Membrane Filters from Cellulose Nitrate (Cellulose Ester) acc. to ISO Standards, Sterile and Individually Packaged, for Colony Counting Microsart® e.motion Dispenser Microsart® e.motion Membrane Filters Cellulose Nitrate (Cellulose Ester) Membrane Filters Gridded, Individually, Sterile Packaged	197 198 199 200 201 202 205 206 207	Filter Integrity Testing Systems Weighing Technology for Laboratories Moisture & Water Content Measurement Mass Metrology
Vivacell 70 Vivacell 70 Vivacell 100 Vivacell 250 Vivaflow 50 Vivaflow 200 Vivapore Solvent Absorption Concentrators Ultrafiltration Membrane Filters from PES 146, CTA 145 and RC 144 for the Concentration, Purification and Removal of Proteins Vivacon® 500 – For DNA Sample Desalting and Concentration Vivacon® 2 For DNA Sample Desalting and Concentration Vivapure® – Ion Exchange	147 148 151 154 156 158 160 162 164	Microbiological Control Air Sampler for Critical Applications AirPort MD8 Air Sampler Gelatine Membrane Filters BACTair™ Accessories for the MD8 Air Samplers Gridded Membrane Filters from Cellulose Nitrate (Cellulose Ester) acc. to ISO Standards, Sterile and Individually Packaged, for Colony Counting Microsart® e.motion Dispenser Microsart® e.motion Dispenser Microsart® e.motion Membrane Filters Cellulose Nitrate (Cellulose Ester) Membrane Filters Gridded, Individually, Sterile Packaged Cellulose Nitrate (Cellulose Ester)	197 198 199 200 201 202 205 206 207	Filter Integrity Testing Systems Weighing Technology for Laboratories Moisture & Water Content Measurement Mass Metrology Electroanalysis
Vivacell 70 Vivacell 70 Vivacell 100 Vivacell 250 Vivaflow 50 Vivaflow 200 Vivapore Solvent Absorption Concentrators Ultrafiltration Membrane Filters from PES 146, CTA 145 and RC 144 for the Concentration, Purification and Removal of Proteins Vivacon® 500 – For DNA Sample Desalting and Concentration Vivacon® 2 For DNA Sample Desalting and Concentration Vivapure® – Ion Exchange Protein Purification Products	147 148 151 154 156 158 160 162 164	Microbiological Control Air Sampler for Critical Applications AirPort MD8 Air Sampler Gelatine Membrane Filters BACTair™ Accessories for the MD8 Air Samplers Gridded Membrane Filters from Cellulose Nitrate (Cellulose Ester) acc. to ISO Standards, Sterile and Individually Packaged, for Colony Counting Microsart® e.motion Dispenser Microsart® e.motion Membrane Filters Cellulose Nitrate (Cellulose Ester) Membrane Filters Gridded, Individually, Sterile Packaged	197 198 199 200 201 202 205 206 207	Filter Integrity Testing Systems Weighing Technology for Laboratories Moisture & Water Content Measurement Mass Metrology Electroanalysis

Cellulose Nitrate (Cellulose Ester) and Cellulose Acetate Membrane		Systems	269	Homogenizers and Centrifuges	313
Filters, White, Individually, Sterile Packaged	212	arium [®] 613L Reverse Osmosis Systems	270	Homogenizers	314
Hydrophobic Edged Cellulose Nitrate (Cellulose Ester), Cellulose Acetate and Regenerated		arium® 613AOV Open Gravity Tanks for Reverse Osmosis Water Produced by arium® 613L Systems	272	Laboratory Centrifuges	316
Cellulose Membrane Filters Individually, Sterile Packaged & Non-sterile	214	arium® RO 61316 Reverse Osmosis Systems	273	Filter Integrity Testing Systems	317
Nutrient Pad Sets	217	arium® EDI 61215 ASTM Type 2 Pure Water System	276	Sartocheck® mini – Filter Integrity Tester for Food & Beverage Applications	318
Culture Media in Bottles and Tubes Absorbent Pads and Petri Dishes	221	arium® 613CPF05V	270	Sartocheck® 3 plus	319
Biosart® 100 Monitors	223	Pretreatment Cartridge	279	Sartocheck® 4 plus	321
Biosart® 100 Nutrient Media	225	arium® 613CPM4V Reverse Osmosis Modules	280	Sartocheck® 4 MultiUnit	324
Microsart® @filter 100 Microsart® @filter 250		arium® Pressure Tanks – for Reverse Osmosis Systems		WIT Trolley	326
Sterile Disposable Filter Units Microsart® Funnel 100 Microsart®	226	arium [®] 61215 and Type 2 Water Systems arium [®] 61316	281	Weighing Technology for Laboratories	329
Funnel 250 Sterile Disposable Funnels	228	arium® basic Ultrapure Water System	282	Cubis®. Definition of a New Class.	330
Biosart® 250 Funnels	230	arium® pro Ultrapure Water System	284	Premium Microbalance ME36S	
Combisart® – The Sterile-vented Filter Station	231	arium® Cartridge Kits Disposables for Ultrapure Water Systems	287	Highest Precision – Even for the Smallest Sample Quantities	336
Microsart® Combi.jet 2-branch Stainless Steel Manifold	236	arium® Water Guard	288	Standard Micro-, Semimicro-, Analytical and Precision Balances	
How to Set-up a Vacuum Filtration System	238	Cell Cultivation Systems	289	The New Sartorius CPA: Unrivalled in Its Performance Class	337
Accessories for Vacuum Filter Holders and Manifold Systems	245	CERTOMAT® Benchtop Shakers	290	Standard Analytical and	
Electric Vacuum Pumps	247	CERTOMAT® Incubation Shakers Accessories	291292	Precision Balances Extend The New Achievers for Your Lab	340
School Kit			232	Budget-class Analytical and	
for Microbiological Experiments	254	CultiFlask® 50 Disposable Bioreactor	294	Precision Balances Talent The Affordable Introduction	
Sterility Testing Systems Sterisart® Universal Pump	255	CELLine Disposable Two-compartement-Bioreactor	295	to Sartorius Weighing Technology	342
Sterility Testing Systems Sterisart® NF	256	SENSOLUX® Stand-alone Version	296	Accessories	344
Re-usable Sterility Test System	259	SuperSpinner D 1000	297	Safety Weighing Cabinet SWC Safe Weighing of Toxic and	240
Bags for Fluid Handling	261	VoluPAC™ Tubes	298	Powdery Substances Sartorius Density Determination	349
Standard Flexboy® Bags	262	UniVessel® SU Single-use Stirred Tank Bioreactor	299	The Optimal Equipment for All Methods	351
Laboratory Water Systems	267	Biostat® Aplus – The Compact, Autoclavable Fermentor Bioreactor	304	Eliminate Static Electricity Quickly and Reliably	352
arium® 615S Softener Systems Water Pretreatment Systems	268	BIOSTAT® Bplus Integrated System Design for Convenience Research	305	Sartorius Pipette Calibration Totally Accurate, Efficient and Independent	353
arium® 615DI Deionization Cartridges Water Pretreatment		Single-use Bioreactors	308	OEM Products	355

Moisture & Water Content Measurement	357	mg Weights (YCW)	382	Filtration
The Right Equipment for		Weights (YCW)	383	
Any Application	358	Test Weights (YCW8)	384	
Sartorius MA35 Easy Very Easy!	360	Accessories for Weights (YAW)	385	Ultrafiltration & Sample Preparation
Sartorius MA150. The Compact Class with Maximum Performance and		Electroanalysis for Laboratories	387	
Minimum Space Requirements	361	Sartorius DocuClip® & Docu-pH _{Meter}		Membrane Chromatography
Sartorius MA100. Analytical Precision, Combined with Flexibility and Dynamics	362	The New Standard for Reliability in Electrochemical Analysis	388	
Specifications MA35 MA100 MA150	363	Professional Meter: Multitalented Instruments for the Most Sophisticated Measurement Tasks	390	Microbiological Control
Accessories MA35 MA100 MA150	365	pH mV Meter – Reliability in All Applications	392	Bags for Fluid Handling
Sartorius LMA200PM Speed Meets Analytical Precision	366	Sensors for the Highest Quality Measurements	393	
Specifications Accessories LMA200PM	367	Accessories	395	Laboratory Water Systems
Sartorius LMA321 and 316 Moisture Analysis in a Fraction of a Second	368	Services	397	
	300	Instrument Services	398	Cell Cultivation Systems
Specifications Accessories LMA321 and 316	369	EXPAND® Training Courses and Seminars	399	
Sartorius PMD320PA and PMD325PA Online Moisture Analysis in a		CONFIDENCE® Validation Services	407	Homogenizers & Centrifuges
Fraction of a Second Specifications Accessories	370	DISCOVER® Plant, Process and System Survey	409	
PMD320PA and PMD325PA	371	INCREASE®		Eilton Intoquity Tosting Systems
PMD500 Series Process Analyzer with NIR Technology	372	Process Optimization	410	Filter Integrity Testing Systems
Specifications PMD500	373	Sartorius Stedim Biotech Sales & Service Contact	412	Webber Technology
Mass Metrology	375	Sartorius Mechatronics Sales & Service Contact	413	Weighing Technology for Laboratories
Automatic Mass Comparators and Robots	376			Moisture & Water Content
Manual Mass Comparators	377			Measurement
Accessories for Mass Determination	378			Mars Materia
Weights and Weight Sets (YCW, YCS)	379			Mass Metrology
Metrological Weight Sets inWooden Cases with Forceps*	380			Electroanalysis for Laboratories
Weight Sets (YCS)	381			



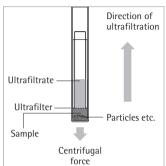


Major Filtration Applications

Sample Cleaning Particle and Protein Removal	12
Concentration of Proteins	13
Sterile Venting; Air Gas Filtration; Clean Room Monitoring	14
Sterilizing Filtration of Aqueous Solutions	15
Microbiological Quality Control	16

Sample Cleaning Particle and Protein Removal





Samples for HPLC

Membrane filters have established themselves as the filters of choice for particle removing preparation of the small volume samples used for HPLC. The most commonly used pore size for this application is 0.45 μ m, although 0.2 μ m is preferred when the sample contains very fine particles.

Ready to use Minisart® RC and Minisart® SRP syringe filtration units are available in both pore sizes and in 4 mm, 15 mm and 25 mm diameters. The small 4 mm units are packed for ease of removal from the box.

The combination of PTFE filter holders and PTFE membrane filters is particularly suitable for the filtration of samples for the NMR spectrometry and also for the filtration of extremely hydrolysis-prone or oxygen sensitive samples (see pages 27 and 88).

Water Samples

Analytical methods for various substances in water require larger sample volumes. Particle removal using 0.45 μ m membrane filters is described in the respective instructions as well as using 50 mm membrane filters in glass or stainless steel vacuum filter holders. Difficult to filter samples, such as sludge samples, must be filtrated with pressure (see page 56).

Aqueous Solutions and Solvents

A 47 mm pressure holder (see page 87) allows particle removal from liter volumes of solutions for cell counters. The all-glass filter holder with a 0.45 µm membrane filter, Type 184, is perfectly suitable for the particle removal from solvents for HPLC.

Colloid and Protein Removal

As shown in the guide below, smaller filters must be inserted for the removal of colloids, e.g. pore sizes of 0.1 µm or smaller for samples in nephelometry. Proteins require ultrafilters, which tend to quickly cause blockage due to their fineness. The Centrisart® I centrifugal units prevent this blockage by filtering in the opposite direction of the centrifugal force. The easy accessibility of the filtrate makes Centrisart® I units extremely practical for the preparation of clinical samples and for liposome separations.

Samples for LAL Tests

The samples are normally clean solutions free of ultrafilter blocking substances. Ultrasart D20 units are designed for the removal of interfering, low-molecular substances from these samples by simple pressure filtration (see page 45).

Separation Ranges of Membrane Filters and Ultrafilters

Coarse	particle		Fine pa	rticles			Liposomes		
Cells	Yeasts	moulds		Bacter	ia	Vir	uses Proteins	Pyrogens Peptid	les Salts
8 μm	3 μm	0.8 μm	0.65 μm	0.45 μm	0.2 μm	0.1 μm	300,000 D MWCO	20,000 D MWCO	5,000 D MWCO
		— Ме	mbrane	Filters –		+	UI	tra Filters	



Minisart® RC and Minisart® SRP syringe units Pages 33 to 40



Glass filter holders: Pages 48 to 50



Centrisart® I and Vivaspin centrifugal units Pages 132 to 136



Membrane filters pages 20 to 31

Concentration of Proteins

The Sartorius separation techniques for biomolecules include ultrafiltration and membrane adsorption.

Vivaspin centrifugal units or Vivacell pressure filtration units are commonly used for small volume concentration with ultrafiltration. Centrisart[®] I, because of its patented separation concept, is particularly advantageous when the ultrafiltrate is of interest.

Crossflow filtration has established itself as an economical means of processing medium to large volumes. Vivaflow units perfectly fill the gap between the centrifugal units and the cassette systems. These ready-to-connect units are a time- and cost-saving method to treat samples according to laboratory standards and, at the same time, offer forecasts concerning the scale-up to larger volumes.

All of the above products utilize ultrafiltration membranes which separate based on the size and low protein adsorption characteristics the volume exhibits.




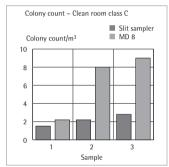
Scale-up. Which Unit for which Volume?

Filtrations Unit	Filter Area	Typical Sample Volume
Vivaspin 500	0.50 cm ²	0.5 ml
Vivaspin 2	1.20 cm ²	2 ml
Centrisart® I	0.79 cm ²	2,5 ml
Vivaspin 4	2.00 cm ²	4 ml
Vivaspin 6	2.50 cm ²	6 ml
Vivaspin 15	4.00 cm ²	15 ml
Vivaspin 20	6.00 cm ²	20 ml
Vivacell 70	20.00 cm ²	70 ml
Vivacell 100	23.50 cm ²	90 ml
Vivacell 250	40.00 cm ²	250 ml
Vivaflow 50	50.00 cm ²	11
Vivaflow 200	200.00 cm ²	5
Sartocon® Slice 200	200.00 cm ²	5
Sartocon® Slice	0.10-0.50 m ²	50

Sterile Venting; Air Gas Filtration; Clean Room Monitoring







Sterile Venting and Air Gas Filtration
The naturally hydrophobic PTFF membran

The naturally hydrophobic PTFE membranes are the filters of choice for these applications. They are heat-resistant and can be repeatedly autoclaved or steam-sterilized, whether they are used as disc filters in stainless steel holders or ready-to-connect units, or as pleated filters in Capsules and Mini cartridges.

Midisart® 2000 units can be autoclaved. The larger packs of these units contain Memory Discs, which slip over the hose nipple connector and keep track of the number of sterilizing cycles.

Midisart® 2000 units are designed for the sterile venting of small fermenters and culture vessels (6–120 liters), as well as for the venting of filling vessels for sterile, distilled water and culture media, and for the sterilization of air fed into small fermenters.

Midisart® BV (page 106) disposable venting filter manufactured with hydropobic, reinforced PTFE membranes, are specially designed for sterile venting on disposable bag manifolds and tubing systems. Midisart® BV allows sterilization by gamma irridiation and is integrity testable.

Minisart® HY (page 104), has only a fourth of the filtration area and is used for sterile venting of flasks and for air sterilization in tube systems.

The 47 mm stainless-steel device, Type 16254 (page 87), is designed for the installation in lines. It features a valve on the inlet side for the drainage of condensation. The air flow rate corresponds to that of Midisart® 2000.

Higher flow rates require proportionately more filter area.

Sartofluor® Capsules are ready-to-connect units, including valves, for the sterile venting of tanks and vessels. They are individually pretested and integrity testable at any time. The Capsule is available in a choice of three different sizes, with the following pleated filtration areas: 0.05 m³, 0.1 m3 and 0.2 m³. Air flow rates are shown in the diagram on page 107.

Sartofluor® Mini Cartridges are recommended when the ventilation filter has to be sterilized simultaneously with the corresponding vessel via in-line steam-sterilization. They are mounted in one of the stainless steel housings described on page 113.

Clean Room Monitoring

The effectiveness with which the gelatine membrane filters (page 200) can collect airborne microorganisms and simultaneously maintain their viability is demonstrated in comparison with a slit sampler. The watersoluble gelatine membranes are also becoming increasingly important for the collection of viruses.



PTFE membrane filters Page 27



Sartofluor® capsules Page 107



Midisart® 2000 Page 104



Sartofluor® Mini cartridges Page 113

Sterilizing Filtration of Aqueous Solutions

How ready-to-connect units from Sartorius fulfill the requirements of the customers.

Scale-up

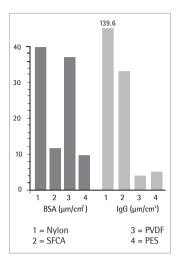
The combination of the large filter area and the optimized geometry of the filter supports of Minisarts® and Sartolab® P20 units ensure high flow rates at low pressures and optimal throughputs. Often, the filterable volume can even be doubled by using Minisart® plus or Sartolab® P20 plus units with an integrated prefilter. Sartobran® 150 and 300 and Sartobran® P Capsules contain a pleated double membrane for maximum economy.

Regulatory Compliance

All units are comprised of practice-proven cellulose acetate or polyethersulfone membrane filters, tested according to HIMA. Each single unit is tested for housing and membrane integrity prior to packaging, and statistically valid numbers of units from each batch are subjected to the Bacteria Challenge Test. All types can be integrity tested by the user before and after filtration.

All materials pass the USP Plastics Test Class VI. Sartorius cellulose acetate and PES membrane filters have proven to display particularly low adsorption and assure minimal loss of proteins and preservatives (see diagram).

Comparison of the Adsorption of Various Filter Materials



Which Unit for which Volume?

Filtration Unit	Filter Area	Typical Sample Volume	
Minisart®	5.3 cm ²	100 ml	
Minisart® plus	5.3 cm ²	200 ml	
Sartolab® P20	20 cm ²	5	
Sartolab® P20 plus	20 cm ^{2*}	10 l	
Sartobran® 150	150 cm ^{2**}	25 l	
Sartobran® 300	300 cm ^{2**}	50 l	
Sartobran® P	up to 0.45 m ^{2**}	200	

- * = with integrated glass fiber prefilter
- ** = with heterogeneous double membrane



Standard Minisart® and Minisart® plus syringe units Page 33



Sartobran® P 150 and 300 capsules Page 60




Sartolab® P20 and Sartolab® P20 plus units Page 56



Sartobran® P capsules Page 64

Microbiological Quality Control





Colony Counting

Quantitative and reproducible detection of trace contamination or infection as well as the capability of performing efficient, costeffective testing procedures under routine conditions are the requirements placed on a practical microbiological testing method. The membrane filter method optimally meets these requirements, and Sartorius Stedim Biotech offers the ideal range of filters and equipment to carry out this method.

In the standard membrane filter method, a membrane filter with the appropriate pore size is placed in a filter holder and the sample is filtered. Any microorganisms present in the sample are retained by the pore structure on the surface of the membrane filter. The membrane filter is then placed on an appropriate culture medium and incubated to detect these microbes.

During incubation, the exchange of nutrients and metabolites takes place through the pore system of the membrane filter. The colonies that develop during incubation on the membrane filter surface are then counted and related to the filtered sample volume.

Sartorius Stedim Biotech specifically manufactures individually packaged gridded membrane filters for this application. These are ready to use and strictly quality controlled for colony growth.

Microsart®

The product family for innovative colony counting

The Microsart® product family consists of all the most recent products from SSB for microbiological analysis, which are especially characterized by innovation and clever design. Simple handling on less working area in comparison to conventional products that's it where Microsart® products have always stood out.

- Easy membrane removal
- Easy funnel removal
- All consumables are ready-to-use
- The hardware is intelligent and functional in design

The fully automated Microsart® e.motion membrane filter dispenser releases gridded membranes from their individual, specially developed and sterile packaging that does not require any interleaving paper. Moreover, Sartorius Stedim Biotech also offers individually, sterile-packaged membrane filters in easy-to-open envelopes. Each one is clearly labeled with the product identification and lot number. Membranes with a 0.45 µm pore size are used on a standard basis for microbiological analysis.

Sartorius Stedim Biotech additionally supplies special membrane versions known as highflow membranes. They deliver 30% higher flow rates compared with conventional 0.45 µm pore size membranes. The specially designed pore structures of 0.45 µm pore size membranes enable faster filtration runs thanks to their high flow rate performance and throughput. Especially E. coli shows best growth promotion on High Flow Membranes. Just like every lot of Sartorius Stedim Biotech 0.45 µm membrane filters, the special high flow versions are tested and released in compliance with ISO 7704.

Microsart® @vance® – Advance your Microbiological Control of Pharma-Biotech Products

A new product line within the successful Microsart® product family is aimed directly at microbiological applications in the pharmaceutical and biotech industry: Microsart® @vance®. @vance® stands for even more progress and intelligent design, enhanced safety and thus more reliable results.

Following the trend of using Single-use products, these products are delivered sterile, ready-to-use and can be disposed of in an environmentally friendly manner. The new Microsart® @vance® product line is being launched with the Microsart® @filter 100 and 250 filter units, a ready-to-use combination funnel and gridded membrane in one unit. The process of producing pharmaceuticals and bringing new drugs to the market is becoming an increasingly costly business. The pharmaceutical and biotech industries are driven by the need to optimize their work flows and increase efficiency without compromising their level of safety. Microsart® @filter not only saves time and labor costs but minimizes the risk of secondary contamination - that's advanced colony counting by Sartorius Stedim Biotech.



Nutrient pad sets Page 217



Microsart® e.motion membrane filter dispenser: Page 206



Individually packed, gridded membrane filters Page 205 Nutrient Pad Sets (NPS) provide added convenience. These are dehydrated culture media that are already individually inserted in a petri dish and sterilized. After they have been moistened with 3.0–3.5 ml of demineralized, sterile water, they are ready to use immediately. To find out which colonies typically grow on which NPS, please refer to page 217. Our wide array of culture media covers all the types needed in the food and beverage industry and in the pharmaceutical industry as well as for water analysis.

NPS are continuously enhanced as part of our development program to adapt our products to changing application requirements. Besides the new NPS types, we also offer Nutrient Pads in a new packaging design. The standard NPS box contains 100 sterile Nutrient Pads, each of which is individually inserted in a petri dish and sterilized. Ten each of these petri dishes are sealed in an aluminum bag. This special packaging in bags protects the sensitive formula constituents of the Nutrient Pad from fluctuations in humidity and temperature during transportation and storage. As a result, it guarantees the high quality of our NPS throughout their entire shelf life up to 24 months.

And this is precisely what makes the Sartorius Stedim Biotech Nutrient Pads Sets so unique: No other ready-to-use culture media around the globe assure such consistently high quality and reproducible results for up to 24 months.

Other Bacteriological Water Tests

A procedure for collecting Legionella organisms specifies polyamide membranes (diameter 142 mm), of the pore size 0.2 μ m or 0.45 μ m. For isolation of bacteriophages from water, Sartocon® cross-flow filter cassettes with polyether sulfone membrane (100,000 MWCO) deliver excellent results.

Airborne Bacteria and Viruses

Gelatin membrane filters are routinely used for quantitative sampling of airborne microbes in cleanroom and isolator monitoring. In addition, their effectiveness in collecting the smallest airborne viruses and bacteriophages has been proven. The reason: Gelatin appears to have a protective effect on the viruses collected and can be dissolved in buffer or a different medium for subsequent identification of the type of virus (page 200).

Gelatin membrane filters can also be used for routine monitoring of bacteriophages in the ambient air of dairies.

For Faster and More Convenient Filtration of Samples

Sterile Single-use funnels and preassembled Monitors can be used in place of stainless steel funnels and vacuum filters holders.

Biosart® 250 Funnels

The 250-ml Biosart® funnels eliminate time-consuming sterilization of one sample to the next. The large inner diameter of the funnel base ensures exceptionally fast filtration runs (page 230).

Biosart® 100 Monitors

These complete Monitors featuring a 100-ml capacity are available with incorporated filters in a choice of different pore sizes, filter colors and diameters. The completely sterile units need to be used in conjunction with various culture media. After pouring in an appropriate liquid culture medium to wet the interior cellulose pad, the lid and base of the Monitor can be easily converted into a petri dish (page 223).

Combisart® Systems

The Combisart® design enables equipment and consumables to be optimally combined to meet specific needs. Each filter station on the multi-branch manifold has an air filter for sterile venting.

Sterisart®

Sterisart® enables sterility testing to be performed in a completely closed system according to international pharmacopeias.



Biosart® 250 Funnels Page 230



Biosart® 100 Monitors Page 223



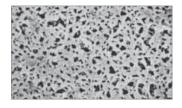
Gelatine membrane filters Page 200

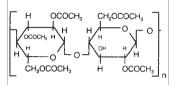


Filtration

Low Adsorption Cellulose Acetate Membrane Filters, Type 111, for the Filtration of Aqueous Solutions	20	25 mm Glass Holder for the Filtration of Small Volumes	48	Stainless Steel Holder with 2 Liter Capacity	91
Chemical Resistant RC-Membrane Filters, Type 184, for the Filtration	!	50 mm Glass Holder with Protective PTFE Ring	49	142 mm Stainless Steel Holder for the Filtration of up to about 50 Liter Volumes	92
of Organic Solvents	22	All-glass Holder	50	GMP-complying 142 mm Stainless	
Polyethersulfone Membrane Filters Type 154, for the Filtration of	5,	Polycarbonate Holders	51	Steel Holder with Sanitary Flanges	
Aqueous and Aggressive Solutions	23	Accessories for Vacuum Filter Holders	53	GMP-complying 293 mm Stainless Steel Holder with Sanitary Flanges	
Cellulose Nitrate (Ester) Membrane Filters, Type 113, for Sample Pretreatment, Particle Testing		Sartolab® P20 and Sartolab® P20 plus for Reliable		Modular Assembly System for Stainless Steel Filter	
and Chemotaxis	24	Sterile Filtration of Tissue Culture Solutions	56	Housings	95
Polyamide Membrane Filters, Type 250, for the Filtration of Alkaline Solutions and Organic Solvents	26	SartoScale Filter Test Disposables	58	Accessories for Pressure Filtration Units	96
Hydrophobic PTFE Membrane Filters, Type 118, for the Filtration		Sartobran® P 150 and Sartobran® P 300 Capsules	60	Filtration Systems with Pressure Tanks	97
of Air, Gases or Chemicals Polycarbonate Track-Etch-	27	Sartoguard PES Membrane Prefiltration MidiCaps®	61	Midisart® 2000 Sterile Venting Units	104
Membrane Filters, Type 230, for the Analysis of Particles	29	Sartobran® P MidiCaps® Sterilizing MidiCaps®	64	Midisart® BV Sterile Venting Filter on Disposable Bag and Tubing Assemblies	106
Glass Fiber Prefilters for Larger Totally Filterable Volumes in Clarification and Sterile Filtration	30	Sartopore® 2 150 and Sartopore® 2 300	66	Sartofluor® MidiCaps® with PTFE Membrane for Sterile Venting	107
Ultrafiltration Membrane Filters from PES 146, CTA 145 and RC 144 for the Concentration,		Sartopore® 2 Sterilizing Grade MidiCaps®	67	Hydrophobic PTFE Membranes, Type 118, for the Filtration of Air, Gases or Chemicals	109
Purification and Removal of Proteins	31	Sartopore® 2 XLI 0.2 µm Sterilizing Grade MidiCaps® and Capsules	69	25 mm Stainless Steel Filter Holder for In-line Filtration	111
Minisart® 0.2 µm Syringe Filter Holders for Rapid Small Volume Sterilization with Maximum User Convenience	33	Sartopore® 2 XLG 0.2 μm Sterilizing Grade MidiCaps®	72	47 mm Stainless Steel Filter Holder for In-line Filtration	112
High Flow Rate Minisart® Syringe Filters for Particle Removal,		MidiCaps® for the Particle Removing Filtration or Prefiltration	75	Sartofluor® Mini Cartridges for Sterile Venting	113
Ultracleaning and Prefiltration	34	Wash Water Capsules	79	Housings for Sterile Air Venting and for Air Gas Filtration	115
Minisart® RC Units with Hydrophili Solvent-resistant RC-membranes		Mini Filter Cartridges for the		Sartocon® Slice	116
Minisart® SRP Units with PTFE Membrane	39	Particle-removing Filtration or Prefiltration	81	SartoJet Pump. Four-piston Diaphragm Pump for Sartocon®	
Re-usable 13 mm Syringe Filter Holders	41	Sartoclear® P Depth Filter Capsules for Bench Scale Trials	83	Slice Crossflow Filtration System	117
Re-usable 25 mm Syringe		Low-cost Polycarbonate Holder	85	Sartocon® Slice 2000 Crossflow Cassette	119
Filter Holders Ultrasart D20 for LAL Tests	43	25 mm Stainless Steel Filter Holder for In-line Filtration	86	Sartocon® Slice 200 Stainless Steel Holder	120
without Interference	45	47 mm Stainless Steel Filter Holder for In-line Filtration	87	Sartoflow® Slice 200	
Accessories for Minisarts® and Re-usable Syringe Filter Holders	46	Chemical-resistant PTFE Holders	88	Benchtop Crossflow System	121
Sartorius Sartolab® RF BT	47	Stainless Steel Holder	00	Filter Papers	122
Vacuum Filtration Units	47	with 200 ml Canacity	90	Chemical Compatibility	124

Low Adsorption Cellulose Acetate Membrane Filters, Type 111, for the Filtration of Aqueous Solutions





Cellulose acetate membranes combine high flow rates and thermal stability with very low adsorption characteristics, and are therefore excellently suited for use in pressure filtration devices. The 0.2 µm membrane is the filter of choice for sterile filtration of aqueous solutions, such as nutrient media, buffers and sera.

The results of publications on adsorption are difficult to correlate, as mostly different test substances, conditions and detection methods were used, and the membranes were tested without previous sterilization.

Typical Performance for Cellulose Acetate Membrane Filters


Adsorption	Bovine serum albumin <10 μg/cm²
Bubble point acc. DIN 58355	Minimum value for 0.2 μ m > 2.9 when measured with an automatic integrity tester, for 0.45 μ m = 1.9 bar 190 kPa 27.5 psi, for 0.65 μ m = 1.3 bar 130 kPa 18.9 psi, for 0.8 μ m = 0.8 bar 80 kPa 11.6 psi
Chemical compatibility	Resistant to aqueous solutions, pH 4-8, against most alcohols, hydrocarbons and oils
Extractables with water	Less than 1%
Flow rate for water acc. DIN 58355	Average value per cm² area at ⊠p = 1 bar 100 kPa 14.5 psi: 24 ml/min for 0.2 μm, 69 ml/min for 0.45 μm, 130 ml/min for 0.65 μm, 200 ml/min for 0.8 μm pore size
Material	Cellulose acetate
Sterilization	By autoclaving at 121 °C or 134 °C with ⊠-radiation, dry heat or ethylene oxide
Sterilizing filtration	Filters with 0.2 μm pore sizes are validated by Bacteria Challenge Tests.
Thermal stability	Max. 180 °C
Thickness acc. DIN 53105	Average value 120 μm

Order Numbers for Cellulose Acetate Membrane Filters, Type 111

	Acctate Memorane Friters	7 1 y p c 1 1 1
13 mm diameter	1110413N 1110613N 1110713N	0.8 μm, pack of 100 0.45 μm, pack of 100 0.2 μm, pack of 100
25 mm diameter	1110425N 1110525N 1110625N 1110725N	0.8 μm, pack of 100 0.65 μm, pack of 100 0.45 μm, pack of 100 0.2 μm, pack of 100
30 mm diameter	1110630N 1110730N	0.45 μm, pack of 100 0.2 μm, pack of 100
47 mm diameter	1110447N 1110547N 1110647N 1110747N	0.8 μm, pack of 100 0.65 μm, pack of 100 0.45 μm, pack of 100 0.2 μm, pack of 100
50 mm diameter	1110450N 1110550N 1110650N 1110750N 1110750ACN	0.8 μm, pack of 100 0.65 μm, pack of 100 0.45 μm, pack of 100 0.2 μm, pack of 100 0.2 μm, pack of 100 individually, sterile packed
85 mm diameter	1110685N	0.45 μm, pack of 100
90 mm diameter	1110690G 1110790G	0.45 μm, pack of 25 0.2 μm, pack of 25
100 mm diameter	11106-100G 11106-100N 11107-100G 11107-100N	0.45 μm, pack of 25 0.45 μm, pack of 100 0.2 μm, pack of 25 0.2 μm, pack of 100
142 mm diameter	11104-142G 11104-142N 11105-142G 11106-142N 11107-142G 11107-142N	0.8 μm, pack of 25 0.8 μm, pack of 100 0.65 μm, pack of 25 0.45 μm, pack of 25 0.45 μm, pack of 100 0.2 μm, pack of 25 0.2 μm, pack of 100
293 mm diameter	11104-293G 11104-293N 11105-293G 11106-293N 11107-293G 11107-293N	0.8 μm, pack of 25 0.8 μm, pack of 100 0.65 μm, pack of 25 0.45 μm, pack of 25 0.45 μm, pack of 100 0.2 μm, pack of 25 0.2 μm, pack of 100

Special brochure for all membrane filters available. Order no. SM-1503-e.

Chemical Resistant RC-Membrane Filters, Type 184, for the Filtration of Organic Solvents



These solvent-resistant, hydrophilic membrane filters are excellently suited for their major application, particle removal from solvents.

The 50 mm diameter, 0.45 µm pore size filter, for example, is standardly used in combination with the all-glass holder (described on page 50) to ultraclean and de-gas solvents and mobile phases for HPLC.

Regenerated cellulose membranes also feature low non-specific adsorption.

Typical Performance for Regenerated Cellulose Membrane Filters

Adsorption Bovine serum albumin approx. <10	
Bubble point acc. DIN 58355	Min. values, wetted with water, 4.4 bar 440 kPa 63.8 psi for 0.2 μm, 2.8 bar 280 kPa 40.6 psi for 0.45 μm
Chemical compatibility	Resistant to almost all solvents (see list above) and against aqueous solutions in the pH-range 3–12. Further details on page 124.
Extractables with water	Less than 1%
Flow rate acc. DIN 58355	Average value per cm² area for water at 1 bar 100 kPa 14.5 psi pressure, 16 ml/min for 0.2 μm, 28 ml/min for 0.45 μm pore size.
Material	Regenerated cellulose, reinforced with non-woven cellulose
Sterilization	By autoclaving (at 121 °C or 134 °C), Dry heat (180 °C), and gamma radiation (25 kGy) or with ethylene oxide
Thickness acc. DIN 53105 160–200 μm	

Order Numbers for Regenerated Cellulose Membrane Filters, Type 184

13 mm diameter	18406-013 N 18407-013 N	0.45 μm, pack of 100 0.2 μm, pack of 100
25 mm diameter	18407-025 N	0.2 μm, pack of 100
47 mm diameter	18406-047 N 18407-047 N	0.45 μm, pack of 100 0.2 μm, pack of 100
50 mm diameter	18407-050 N	0.2 μm, pack of 100
100 mm diameter	18406-100 G	0.45 μm, pack of 25
142 mm diameter	18406-142 G 18407-142 G 18407-142 N	0.45 μm, pack of 25 0.2 μm, pack of 25 0.2 μm, pack of 100
293 mm diameter	18406-293 G 18407-293 G	0.45 μm, pack of 25 0.2 μm, pack of 25


Special brochure for all membrane filters available. Order no. SM-1503-e

Polyethersulfone Membrane Filters, Type 154, for the Filtration of Aqueous and Aggressive Solutions

The new polyethersulfone membrane filters feature excellent flow speeds and a high filterable volume.

Biologic and pharmaceutic solutions can be filtered in the wide pH-range of pH 2-12, because of their low protein adsorption. Furthermore, the membranes are very well suited for samples of the environmental sector.

The 0.1 μ m filters are used for the ultracleaning of solutions, e.g. in the case of nephelometry.



Typical Performance for Polyethersulfone Membrane Filters


Adsorption	10 μg/cm² for lgG, 5 μm/cm² for BSA, 1.9 μg/cm² for Insulin
Bubble point acc. DIN 58355	0.1 μm with Isopropanol water (60 40) >2.1 bar 30.45 psi 0.2 μm = 3.2 bar 320 kPa 46 psi 0.45 μm = 2.3 bar 33.4 psi
Chemical compatibility	Resistant to some solutions and aggressive, aqueous solutions, pH 1-13.
Extractables with water	Less than 0.2%
Flow rate for water acc. DIN 58355	Average value per cm² area at ⊠p = 1 bar 100 kPa 14.5 psi: 0.1 μm − >7 ml/min. 0.2 μm − >28 ml/min. 0.45 μm − >32 ml/min.
Material	Polyethersulfone (non ionic)
Sterilization	By autoclaving at 121 °C or 134 °C, gamma radiation or with ethylenoxide.
Sterilizing filtration	Filters with 0.2 µm pore sizes have been validated with the Bacteria Challenge Test.
Thickness acc. DIN 53105	150 μm

Order Numbers for Polyethersulfone Membrane Filters, Type 154

25 mm diameter	1545825N 1540725MIN 1540625N	0.1 μm, pack of 100 0.2 μm, pack of 100 0.45 μm, pack of 100
47 mm diameter	1545847N 1540747MIN 1540647N	0.1 μm, pack of 100 0.2 μm, pack of 100 0.45 μm, pack of 100
50 mm diameter	1545850N 1540750MIN 1540650N	0.1 μm, pack of 100 0.2 μm, pack of 100 0.45 μm, pack of 100


Special brochure for all membrane filters available. Order no. SM-1503-e.

Cellulose Nitrate (Ester) Membrane Filters, Type 113, for Sample Pretreatment, Particle Testing and Chemotaxis



Cellulose nitrate is a standard material for membrane filters and offers a wide range of pore sizes from 8 μm to 0.45 μm . The larger pore sizes (8 μm , 5 μm , 3 μm) can be used for chemotaxis and cell retention, the 0.45 μm pore size for particle collection.

The high non-specific adsorption of the cellulose nitrate membrane is very advantageous for diagnostic kits. The adsorption decreases with increasing pore size, as shown in the diagram.



160 120 40 1 2 3 4 5 6 7 8 Porengröße (µm)

Adsorption (⊠-Globulin, approx. 125 μg/cm²)

Typical Performance for Cellulose Nitrate (Ester) Membrane Filters

Adsorption	See diagram	
Bubble point acc. DIN 58355	Wetted with water, minimum values: 0.3 bar 30 kPa 4.35 psi for 8 µm pore size, 11301 0.5 bar 50 kPa 7.25 psi for 5 µm pore size, 11342 0.6 bar 60 kPa 8.7 psi for 3 µm pore size, 11302 1.0 bar 100 kPa 14.5 psi for 1.2 µm pore size, 11303 1.4 bar 140 kPa 20.3 psi for 0.8 µm pore size, 11304 2.0 bar 200 kPa 29 psi for 0.65 µm pore size, 11305 2.4 bar 240 kPa 34.8 psi for 0.45 µm pore size, 11306	
Chemical compatibility	Resistant to aqueous solutions in the pH-range 4–8 to hydrocarbons and to some solvents.	
Extractables with water	Less than 1%	
Flow rate for water acc. DIN 58355	Average values per cm² area at $\square p = 1 \text{ bar} 100 \text{ kPa} 14.5 \text{ psi}$: 750 ml/min for 8 μm pore size, 11301 570 ml/min for 5 μm pore size, 11342 430 ml/min for 3 μm pore size, 11302 320 ml/min for 1.2 μm pore size, 11303 200 ml/min for 0.8 μm pore size, 11304 130 ml/min for 0.65 μm pore size , 11305 69 ml/min for 0.45 μm pore size, 11306	
Material	Cellulose nitrate	
Sterilization	By autoclaving at 121 °C, gamma radiation (25 kGy) or with ethylene oxide.	
Thermal stability	Max. temperature 130 °C	
Thickness acc. DIN 53105	130 µm	

Order Numbers for Cellulose Nitrate Membrane Filters, Type 113

		**	
13 mm diameter	11301-013 N 11342-013 N	8 μm, pack of 100	
		5 μm, pack of 100	
	11302-013 N	3 μm, pack of 100	
	11304-013 N	0.8 μm, pack of 100	
	11306-013 N	0.45 μm, pack of 100	
20 mm diameter	11304-020 N	0.8 μm, pack of 100	
	11306-020 N	0.45 μm, pack of 100	
25 mm diameter	11301-025 N	8 μm, pack of 100	
	11342-025 N	5 μm, pack of 100	
	11302-025 N	3 μm, pack of 100	
	11303-025 N	1.2 μm, pack of 100	
	11304-025 N	0.8 μm, pack of 100	
	11305-025 N	0.65 μm, pack of 100	
	11306-025 N	0.45 μm, pack of 100	
30 mm diameter	11306-030 N	0.45 μm, pack of 100	
37 mm diameter	11301-037 N	8 μm, pack of 100	
	11304-037 N	0.8 μm, pack of 100	
	11306-037 N	0.45 μm, pack of 100	

Order Numbers for Cellulose Nitrate Membrane Filters, Type 113

Order Numbers for	Cellulose Nitrate Me	mbrane Filters, Type 113
47 mm diameter	11301-047 N	8 μm, pack of 100
	11342-047 N	5 μm, pack of 100
	11302-047 N	3 μm, pack of 100
	11303-047 N	1.2 μm, pack of 100
	11304-047 N	0.8 μm, pack of 100
	11305-047 N	0.65 μm, pack of 100
	11306-047 N	0.45 μm, pack of 100
50 mm diameter	11301-050 N	8 μm, pack of 100
	11342-050 N	5 μm, pack of 100
	11302-050 N	3 μm, pack of 100
	11303-050 N	1.2 μm, pack of 100
	11304-050 N	0.8 μm, pack of 100
	11305-050 N	0.65 μm, pack of 100
	11306-050 N	0.45 μm, pack of 100
80 mm diameter	11301-080 ALN	8 μm, pack of 100 sterile, non-individually packed
85 mm diameter	11306-085 N	0.45 μm, pack of 100
90 mm diameter	11342-090 G	5 μm, pack of 25
	11303-090 G	1.2 μm, pack of 25
	11304-090 G	0.8 μm, pack of 25
	11306-090 G	0.45 μm, pack of 25
	11306-090 N	0.45 μm, pack of 100
142 mm diameter	11301-142 G	8 μm, pack of 25
	11302-142 G	3 μm, pack of 25
	11303-142 G	1.2 μm, pack of 25
	11304-142 G	0.8 μm, pack of 25
	11304-142 N	0.8 μm, pack of 100
	11305-142 G	0.65 μm, pack of 25
	11306-142 G	0.45 μm, pack of 25
	11306-142 N	0.45 μm, pack of 100
	11342-142 G	5 μm, pack of 25
	11342-142 N	5 μm, pack of 100
293 mm diameter	11301-293 G	8 μm, pack of 25
	11303-293 G	1.2 μm, pack of 25
	11304-293 G	0.8 μm, pack of 25
	11304-293 N	0.8 μm, pack of 100
	11306-293 G	0.45 μm, pack of 25
	11306-293 N	0.45 μm, pack of 100
	11342-293 G	5 μm, pack of 25



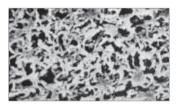
47 mm and 50 mm filters are, in some pore sizes, sterile, individually packed, available in packs of 100.

Order Numbers

Oruci Numbers		
47 mm diameter	11301-047 ACN	8 μm
	11302-047 ACN	3 μm
	11303-047 ACN	1.2 μm
	11304-047 ACN	0.8 μm
	11305-047 ACN	0.65 μm
	11306-047 ACN	0.45 μm
50 mm diameter	11301-050 ACN	8 μm
	11302-050 ACN	3 μm
	11303-050 ACN	1.2 μm
	11304-050 ACN	0.8 μm
	11305-050 ACN	0.65 μm
	11306-050 ACN	0.45 μm

Order Number	Description	<> μm	length [m]	width [cm]
1132741BL	Nitrocellulose	0.22	3	30
1130641BL	Nitrocellulose	0.45	3	30

Polyamide Membrane Filters, Type 250, for the Filtration of Alkaline Solutions and Organic Solvents



$$\begin{bmatrix} -\operatorname{CH}_2 - \operatorname{NHC} - \operatorname{CH}_2 - \\ \| \\ \operatorname{O} \end{bmatrix}_{\operatorname{n}}$$

Polyamide membrane filters are hydrophilic and chemically resistant to alkaline solutions and organic solvents. They are therefore recommended for particle-removing filtration of water, aqueous solutions and solvents for analytical determination such as HPLC, as well as for the sterile filtration of these liquids. They are also highly recommended for the isolation of Legionella.

Their relatively high non-specific adsorption, which can cause loss of important substances, e.g. from tissue culture solutions, limit their application. For these kind of solutions, the low adsorption cellulose acetate membrane filters, Type 111, described on page 20, are recommended.

Typical Performance for Polyamide Membrane Filters

Adsorption	100 μ g/cm² for bovine serum albumin (0.2 μ m pore size)	
Bubble point acc. DIN 58355	Minimum value for 0.2 μ m = 3.4 bar 340 kPa 49.3 psi, for 0.45 μ m = 2.2 bar 220 kPa 33.35 psi.	
Chemical compatibility	Resistant to many solvents and alkali-solutions, pH range 3–14.	
Extractables with water	Less than 1%	
Flow rate for water acc. DIN 58355	Average value per cm² area at ⊠p = 1 bar 100 kPa 14.5 psi: >12 ml/min for 0.2 μm, >26 ml/min for 0.45 μm pore size	
Material	Polyamide	
Sterilization	By autoclaving at 121 °C or 134 °C or with ethylene oxide.	
Sterilizing filtration	Filters with 0.2 μm pore size are validated by the Bacteria Challenge Test.	
Thickness acc. DIN 53105	Average value 115 μm	

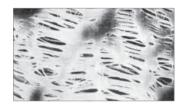
Order Numbers for Polyamide Membrane Filters, Type 250

13 mm diameters	25006-013 N 25007-013 N	0.45 μm, pack of 100 0.2 μm, pack of 100	
25 mm diameter	25006-025 N 25007-025 N	0.45 μm, pack of 100 0.2 μm, pack of 100	
47 mm diameter	25006-047 N 25007-047 N	0.45 μm, pack of 100 0.2 μm, pack of 100	
50 mm diameter	25006-050 N 25007-050 N	0.45 μm, pack of 100 0.2 μm, pack of 100	
90 mm diameter	25006-090 G 25007-090 G	0.45 μm, pack of 25 0.2 μm, pack of 25	
142 mm diameter	25006-142 N 25007-142 N	0.45 μm, pack of 100 0.2 μm, pack of 100	
293 mm diameter	25006-293 N 25007-293 N	0.45 μm, pack of 100 0.2 μm, pack of 100	

Hydrophobic PTFE Membrane Filters, Type 118, for the Filtration of Air, Gases or Chemicals

The main application of this membrane filter type is air|gas filtration. They are made purely of PTFE (polytetra-fluorethylene), and are therefore permanently hydrophobic. Unlike other (hydrophilic) filter types, they are not wetted by air humidity, allowing unhindered passage of air at low differential pressures as well.

PTFE membrane filters have an excellent chemical compatibility, so that they are also used for the filtration of solvents and acids, to which other filter types are not resistant. Due to their hydrophobic characteristics, they must be pre-wetted with ethanol or methanol before the filtration of aqueous media.





Typical Performance for PTFE Membrane Filters

**	
Adsorption	8 μg/cm² for gamma-globulin (0.2 μm pore size)
Bubble point acc. DIN 58355	Minimum value for Isopropanol 0.2 μ m = 1.0 bar 100 kPa 15 psi, for 0.45 μ m = 0.7 bar 70 kPa \sim 10 psi. Average value for 1.2 μ m = 0.45 bar 45 kPa 6.52 psi, for 5 μ m = 0.1 bar 10 kPa 1.45 psi
Chemical compatibility	Resistant to almost all chemicals
Extractables with water	None detectable
Flow rate for air Average values per cm² area a $\ \ \ \ \ \ \ \ \ \ \ \ \ $	
Material	Polytetrafluorethylene
Sterilization	By autoclaving at 121 °C or 134 °C or with ethylene oxide.
Sterilizing filtration	Filters with 0.2 µm pore size are validated with the Bacteria Challenge Test.
Thickness acc. DIN 53105	Average values, 65 μm for 0.2 μm and 100 μm for 5 μm pore size.

Order numbers see next page.

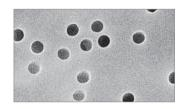
Order Numbers for PTFE Membrane Filters, Type 118

		_
13 mm diameter	11803-013 N 11806-013 N	1.2 μm, pack of 100 0.45 μm, pack of 100
	11807-013 N	0.43 μm, pack of 100
25 mm diameter	11842-025 N	5 μm, pack of 100
	11803-025 N	1.2 μm, pack of 100
	11806-025 N	0.45 μm, pack of 100
	11807-025 N	0.2 μm, pack of 100
47 mm diameter	6604247N	5 μm, PTFE supported, pack of 100
	11842-047 N	5 μm, pack of 100
	11803-047 N	1.2 μm, pack of 100
	11806-047 N	0.45 μm, pack of 100
	11807-047 N	0.2 μm, pack of 100
50 mm diameter	11842-050 N	5 μm, pack of 100
	11803-050 N	1.2 μm, pack of 100
	11806-050 N	0.45 μm, pack of 100
	11807-050 N	0.2 μm, pack of 100
100 mm diameter	11842-100 G	5 μm, pack of 25
	11803-100 G	1.2 μm, pack of 25
	11806-100 G	0.45 μm, pack of 25
	11807-100 G	0.2 μm, pack of 25
142 mm diameter	11842-142 G	5 μm, pack of 25
	11803-142 G	1.2 μm, pack of 25
	11806-142 G	0.45 μm, pack of 25
	11807-142 G	0.2 μm, pack of 25
293 mm diameter	11806-293 G	0.45 μm, pack of 25
	11807-293 G	0.2 μm, pack of 25

Polycarbonate Track-Etch-Membrane Filters, Type 230, for the Analysis of Particles

Polycarbonate Track-Etch-Membranes are manufactured from high grade polycarbonate film using track-etch technology. They retain particles on their surfaces. Their capillary pore structure is uniform and precise, with a narrow pore size distribution. Track-etch membranes are an excellent choice for accurate fractionation of particulates because of their precise pore size. In addition, their smooth, flat surface provides high particulate visibility.

Track-etch technology offers the user distinct performance advantages when excellent surface capture and high sample visibility are required. Applications: particulate analysis, epifluorescence microscopy, fluid clarification, cytology, cell biology, bioassays, water microbiology, environmental analysis.



$$\begin{array}{c|c} & CH_3 & \overrightarrow{O} \\ & CH_3 & \overrightarrow{O} \\ & CH_3 & \overrightarrow{O} \end{array}$$

Typical Performance for Polycarbonate Membrane Filters

Bubble point acc. DIN 58355	Minimum value 0.2 μm > 4 bar/58 psi 0.4 μm > 2.2 bar/32 psi
Chemical compatibility	See table page 124
Extractables	Low
Flow rate for water	> 10 ml/min/cm ² for 0.2 μm > 30 ml/min/cm ² for 0.4 μm
Porosity	<15%
Material	Polycarbonate
Sterilization	By autoclaving at 121 °C
Thermal stability	Max. temperature 140 °C

Order Numbers for Polycarbonate Membrane Filters, Type 230

	•		
25 mm diameter	23007-25 N 23006-25 N	0.2 μm, pack of 100 0.4 μm, pack of 100	
47 mm diameter	23007-47 N 23006-47 N	0.2 μm, pack of 100 0.4 μm, pack of 100	
50 mm diameter	23007-50N	0.2 μm, pack of 100	

Glass Fiber Prefilters for Larger Totally Filterable Volumes in Clarification and Sterile Filtration



The major use of all three glass fiber filters is as a depth prefilter, placed directly on top of a membrane filter, whereby the prefilter diameter specified for the holder must be used. Larger diameters would intrude under the sealing ring of the holder and cause leakage.

The standard Type 13400 contains an acrylic latex binder. It has a high particle loading capacity, but for very "dirty" liquids, the thicker Type 13430 can be more effective. Type 13440 is a finer, binder-free type, and is recommended for the prefiltration of relatively clean solutions, such as tissue culture media.

Serial filtration may be necessary for difficult to filter liquids such as serum. Two or three membrane filters of different pore sizes are placed on each other, with a glass fiber prefilter on top and 13420 polyester separators between them (diameter as same as prefilter) to assist liquid passage.

Typical Performance

Flow rates for water	At $\boxtimes p = 1 \text{ bar} 100 \text{ kPa} 14.5 \text{ psi, } 320 \text{ ml/min/cm}^2 \text{ for } 13400$
Materials	13400, glass fiber with acrylic latex binder.
Sterilization	By dry heat, at 180 °C or by autoclaving at 121 °C or 134 °C.
Thermal stability	220 °C for 13400
Thickness	Ca. 0.55 mm for 13400

Order Numbers

0.446		
a) Type 13400,	13400-013 S	13 mm, pack of 200
Standard Glass Fiber Filters	13400-042 Q	42 mm, pack of 500
	13400-044 Q	44 mm, pack of 500
	13400-047 Q	47 mm, pack of 500
	13400-050 Q	50 mm, pack of 500
	13400-100 K	100 mm, pack of 50
	13400-120 K	120 mm, pack of 50
	13400-124 K	124 mm, pack of 50
	13400-127 K	127 mm, pack of 50
	13400-130 K	130 mm, pack of 50
	13400-142 K	142 mm, pack of 50
	13400-150 K	150 mm, pack of 50
	13400-257 K	257 mm, pack of 50
	13400-260 K	260 mm, pack of 50
	13400-279 K	279 mm, pack of 50
	13400-293 K	293 mm, pack of 50
b) Type 13430,	13430-127 K	127 mm, pack of 50
Extra Thick Glass Fiber Filters	13430-130 K	130 mm, pack of 50
	13430-142 K	142 mm, pack of 50
	13430-257 K	257 mm, pack of 50
	13430-279 K	279 mm, pack of 50
	13430-293 K	293 mm, pack of 50
c) Type 13440,	13440-042 Q	42 mm, pack of 500
Binder-free Glass Fiber Filters	13440-044 Q	44 mm, pack of 500
	13440-047 Q	47 mm, pack of 500
	13440-050 Q	50 mm, pack of 500
	13440-130 K	130 mm, pack of 50
		•

Ultrafiltration Membrane Filters from PES 146..., CTA 145... and RC 144... for the Concentration, Purification and Removal of Proteins

Polyethersulfone (PES)

This is a general purpose membrane that provides excellent performance with most solutions when retentate recovery is of primary importance. Polyethersulfone membranes exhibit no hydrophobic or hydrophillic interactions and are usually preferred for their low fouling characteristics, exceptional flux and broad pH range.

Cellulose Triacetate (CTA)

High hydrophilicity and very low non-specific binding characterize this membrane. Cast without any membrane support that could trap or bind passing microsolutes, these membranes are to be preferred for sample cleaning and protein removal and when high recovery of the filtrate solution is of primary importance.

Regenerated Cellulose (RC)

These membranes are also highly hydrophillic and are often preferred for their higher protein recovery when processing very dilute solutions. Resistance to autoclaving, ease of cleaning and extended chemical resistance also characterize this type of membrane.



Typical Performance for Polyethersulfone, Type 146

Thickness	120 μm	
pH range	1–14	
Waterflux	MWCO 10,000	0.2 ml/min/cm ²
Protein retention	Cytochrome C	95%

Specifications for Cellulose Triacetate, Type 145

Thickness	120 µm	
pH range	4–8	
Waterflux	MWCO 10,000	0.11 ml/min/cm ²
Protein retention	Cytochrome C	90%

Specifications for Regenerated Cellulose, Type 144

Thickness	180 μm	
pH range	1–13	
Waterflux	MWCO 10,000	0.08 ml/min/cm ²
Protein retention	Cytochrome C	99%

Order numbers see next page.

Order Numbers for Polyethersulfone Membrane Filters, Type 146

25 mm diameter	14629-25D 14639-25D	5,000 NMGT (MWCO), pack of 10 10,000 NMGT (MWCO), pack of 10
47 mm diameter	14609-047 D 14629-047 D 14639-047 D 14659-047 D 14650-047 D 14668-047 D 14679-047 D	1.000 MWCO, pack of 10 5.000 MWCO, pack of 10 10.000 MWCO, pack of 10 30.000 MWCO, pack of 10 50.000 MWCO, pack of 10 100.000 MWCO, pack of 10 300.000 MWCO, pack of 10
63 mm diameter	14629-63D 14639-63D 14659-63D 14668-63D	5,000 NMGT (MWCO), pack of 10 10,000 NMGT (MWCO), pack of 10 30,000 NMGT (MWCO), pack of 10 100,000 NMGT (MWCO), pack of 10
76 mm diameterr	14629-76D 14639-76D	5,000 NMGT (MWCO), pack of 10 10,000 NMGT (MWCO), pack of 10

Order Numbers for Cellulose Triacetate Membrane Filters, Type 145

43 mm diameter	14549-43D	20,000 NMGT (MWCO), pack of 10
47 mm diameter	14529-047 D 14539-047 D 14549-047 D 14549-047 N	5.000 MWCO, pack of 10 10.000 MWCO, pack of 10 20.000 MWCO, pack of 10 20.000 MWCO, pack of 100
50 mm diameter	14539-50D	10,000 NMGT (MWCO), pack of 10

Order Numbers for Regenerated Cellulose Membrane Filters, Type 144

25 mm diameter	14429—25D 14439—25D	5,000 NMGT (MWCO), pack of 10 10,000 NMGT (MWCO), pack of 10
47 mm diameter	14429-047 D 14439-047 D 14459-047 D	5.000 MWCO, pack of 10 10.000 MWCO, pack of 10 30.000 MWCO, pack of 10
63 mm diameter	14429-63D 14439-63D 14459-63D	5,000 NMGT (MWCO), pack of 10 10,000 NMGT (MWCO), pack of 10 30,000 NMGT (MWCO), pack of 10
76 mm diameter	14429—76D 14439—76D	5,000 NMGT (MWCO), pack of 10 10,000 NMGT (MWCO), pack of 10

Minisart® 0.2 μm Syringe Filter Holders for Rapid Small Volume Sterilization with Maximum User Convenience

Ready-to-use units, which offer high flow rates at low inlet pressures, make correspondingly rapid sterile filtration possible. Fitted on a standard syringe, they enable a less manually tiresome sterilization of up to 100 ml of liquid. A Minisart® fitted on a standard dosing syringe comprises a very convenient system for simultaneous dosage and sterilization.

The combination of a large filtration area and an optimized geometry of the filter support, which are responsible for the high flow rates, also ensures high total throughputs. Minisart® plus units are advantageous for the sterilization of difficult to filter liquids. They include a fine glass fiber prefilter on the filter membrane, a combination which is so effective that throughputs can often be doubled. Minisarts® and their packaging are environmentally friendly, free of PVC!

Minisart® High Flow are syringe filter holders with a polyethersulfone membrane for the sterile filtration at higher flow rates and a higher filtration speed.





Specifications for 0.2 µm Minisarts® and Minisart® plus

Adsorption	Values determined for the cellulose acetate membrane, 0.8–3 μg/cm² with RSA, 8–12 μg/cm² with gamma globulin.	
Bubble point	Min. value with water 3.2 bar 320 kPa 46 psi	
Color coding	Blue	
Connectors	Female Luer Lock inlet, male Luer Lock outlet. Alternatively only for standard Minisarts® male luer slip outlet.	
Cytotoxicity	No inhibition with MRC-5 or L-929 cells	
Endotoxins	Endotoxin-output below the detection limit of the tests (0.06 EU/ml)	
Filter diameter	28 mm	
Filter area	6.2 cm ²	
Flow rate	Typical values for water at ⊠p = 1 bar 100 kPa 14.5 psi 60 ml/min	
Hold-up volume	0.1 ml for standard Minisarts®, 0.23 ml for Minisart® plus	
Application	Max. recommended operational pressure: 4.5 bar 450 kPa 65 psi limits housing burst pressure, 6 bar 600 kPa 87 psi and higher Max. temperature, 50 °C	
Materials	Cellulose acetate membrane filters, glass fiber prefilters (only for Minisart® plus), MBS polymerisate	

Order Numbers for 0.2 µm Minisart®

Pack of 50, sterile, individually packed	16534 K with Luer Lock outlet 17597 K with male luer slip outlet
Pack of 500, non-sterile bulk packed	16534 Q with Luer Lock outlet 17597 Q with male luer slip outlet

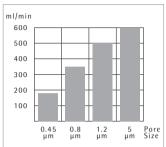
Order Numbers for 0.2 µm Minisart® plus

Pack of 50, sterile, individually packed	17823 K with Luer Lock outlet
Pack of 500, non-sterile bulk packed	17823 Q with Luer Lock outlet

Special brochure available. Order no. SL-0003-e

High Flow Rate Minisart® Syringe Filters for Particle Removal, Ultracleaning and Prefiltration





Ready-to-use filter units with 0.45 μm, 0.8 μm, 1.2 μm or 5 μm pore size membrane filters. These independent filters fulfill your filtration requirements whenever volumes of up to 100 ml must be clarified or ultracleaned. They can also be used as prefilter in combination with a 0.2 μm Minisart®, increasing the total filterable volume.

The high flow rates of these units result from the large filter area and the very low flow resistance of the filter support, which is demonstrated by the relative constant increase in the flow rate with increasing pore size.

These flow rates contribute to user covenience by lowering the pressure required for filtration. Minisart® GF contains a glass fiber filter with a retention efficiency of 98% for 0.7 µm spherical particles. It is very useful when relatively dirty solutions are to be clarified, or when a prefilter is needed on an 0.2 µm or 0.45 µm Minisart®. Minisart® plus units also contain this glass fiber filter, but as a prefilter on a 0.45 µm or 1.2 µm membrane, for higher total throughputs.

Order Numbers for Minisart® High Flow

0.1 μm, pack of 50, sterile, individually packed	16553 K with Luer Lock outlet
0.2 μm, pack of 50, sterile, individually packed	16532 K with Luer Lock outlet 16541 K with luer slip outlet
0.45 μm, pack of 50, sterile, individually packed	16537 K with Luer Lock outlet 16533 K with luer slip outlet

Order Numbers for Standard 0.45 µm to 5 µm Minisarts®

Pack of 50, sterile, individually packed	17598 K 16555 K 16592 K 17593 K 17594 K	0.45 μm Minisart® with male luer slip outlet 0.45 μm Minisart® with Luer Lock outlet 0.8 μm Minisart® with Luer Lock outlet 1.2 μm Minisart® with Luer Lock outlet 5 μm Minisart® with Luer Lock outlet
Pack of 500, non-sterile bulk packed	17598 Q 16555 Q 16592 Q 17593 Q 17594 Q	0.45 μm Minisart® with male luer slip outlet 0.45 μm Minisart® with Luer Lock outlet 0.8 μm Minisart® with Luer Lock outlet 1.2 μm Minisart® with Luer Lock outlet 5 μm Minisart® with Luer Lock outlet

Order Numbers for Minisart® plus Units

Pack of 50, sterile, individually packed	17829 K	0.45 μm with Luer Lock outlet
Pack of 500,	17829 Q	0.45 μm with Luer Lock outlet
non-sterile bulk packed	17825 Q	1.2 μm with Luer Lock outlet

Order Numbers for Minisart® GF Units

Non-sterile bulk packed	17824 K	Luer Lock outlet, pack of 50
	17824 Q	Luer Lock outlet, pack of 50

Recommended accessories see page 46.

Specifications for Minisarts®, Minisart® plus and Minisart® GF

Connectors	Female Luer Lock inlet, male Luer Lock outlet (the 0.45 µm unit is also available with a male luer slip outlet)
Application limits	Max. recommended operating pressure 4.5 bar 450 kPa 65 psi.
Housing burst pressure	6 bar 600 kPa 87 psi and higher
Max. temperature	50 °C
Bubble point	Min. value with water 2.0 bar 29 psi (0.45 μm), 0.8 bar 12 psi (0.8 μm), 0.7 bar 10 psi (1.2 μm), 0.4 bar 6 psi (5 μm), 0.5 bar 7 psi (Minisart® GF)
Flow rate	Typical values for water at $\boxtimes p = 1$ bar $ 100 \text{ kPa} 14.5 \text{ psi}$, 160 ml/min (0.45 μ m), 350 ml/min (0.8 μ m), 400 ml/min (1.2 μ m), 500 ml/min (5 μ m), 450 ml/min (Minisart \otimes GF)
Color coding	Yellow (0.45 μm), green (0.8 μm), red (1.2 μm), brown (5 μm), opaque (Minisart® GF)
Filter diameter	28 mm
Filter area	6.2 cm ²
Materials	Cellulose acetate membrane (except Minisart® GF). Glass fiber filter (Minisart® GF and Minisart® plus). MBS polymerisate.
Hold-up volume	0.15 ml
Cytotoxicity	Detectably no inhibition with MRC-5 (human lung cells)



Minisart® RC Units with Hydrophilic, **Solvent-resistant RC-Membranes**



Ready-to-use syringe filter units for simple, rapid and reliable ultracleaning of smallvolume samples for HPLC or GC analysis.

Minisart® RC4 is recommended for sample volumes of up to about 5 ml and Minisart® RC25 for sample volumes of up to about 100 ml.

Minisart® RC units outperform competitive hydrophilic units in terms of compatibility with aqueous solutions and solvent mixtures. They are compatible with the following

substances:

Acetone Hexane Acetonitrile Isobutanol Gasoline Isopropanol n-Butanol Methanol

Cellosolve (ethyl) Methylenechloride Chloroform Methylethylketone

Diethyl acetamide Dioxane

Ethanol

Pentane Dimethyl sulfoxide Tetrahydrofuran Toluene Acetic acid (96%) Trichloroacetic acid (25%)

Ethyl acetate Trichlorethane Water Ethylene glycol Freon TF Xylene

Specifications for Minisart® RC4, RC15 and RC25

Connectors	Female Luer Lock inlet. Luer slip outlet
Bubble point with water	> 2.0 bar (0.45 μm), > 3.4 bar (0.2 μm)
Flow rate for hexane at ⊠p = 1 bar 100 kPa 14.5 psi, Minisart® RC4 Minisart® RC15 Minisart® RC25	10 ml/min (0.45 μm), 3.5 ml/min (0.2 μm) 280 ml/min (0.45 μm), 140 ml/min (0.2 μm) 430 ml/min (0.45 μm), 230 ml/min (0.2 μm)
Flow rate for methanol at \(\text{Mp} = 1 \) bar \(100 \) kPa \(14.5 \) psi, Minisart\(\text{RC4} \) Minisart\(\text{RC15} \) Minisart\(\text{RC25} \)	3.0 ml/min (0.45 μm), 1.5 ml/min (0.2 μm) 105 ml/min (0.45 μm), 55 ml/min (0.2 μm) 325 ml/min (0.45 μm), 160 ml/min (0.2 μm)
Flow rate for water at ⊠p = 1 bar 100 kPa 14.5 psi, Minisart® RC4 Minisart® RC15 Minisart® RC25	1.5 ml/min (0.45 μm), 0.5 ml/min (0.2 μm)/3 bar 30 ml/min (0.45 μm), 10 ml/min (0.2 μm) 100 ml/min (0.45 μm), 60 ml/min (0.2 μm)
Filter diameter	4 mm (RC4), 15 mm (RC15), 25 mm (RC25)
Filter area	0.07 cm ² (RC4), 1.7 cm ² (RC15), 4.8 cm ² (RC25)
Filling volume	0.17 ml (RC4), 0.45 ml (RC15), ca. 1.0 ml (RC25)
Housing burst pressure	6 bar 600 kPa 87 psi and higher
Materials	Polypropylene housing, reg. Cellulose membrane filter
Max. temperature	121 °C, 30 min (autoclave)
Pore size	0.45 μm or 0.2 μm
Hold-up volume	5 μl (RC4), 30 μl (RC15), ca.100 μl (RC25)

Order Numbers for Minisart® RC4

17821 K	With 0.2 μm membrane, pack of 50
17821 Q	With 0.2 μm membrane, pack of 500
17822 K	With 0.45 μm membrane, pack of 50
17822 Q	With 0.45 μm membrane, pack of 500

Order Numbers for Minisart® RC15

17761 K	With 0.2 µm membrane, pack of 50
17761 ACK	With 0.2 μm membrane, pack of 50, sterile, individually packed
17761 Q	With 0.2 µm membrane, pack of 500
17762 K	With 0.45 μm membrane, pack of 50
17762 Q	With 0.45 μm membrane, pack of 500

Order Numbers for Minisart® RC25

17764 K	With 0.2 μm membrane, pack of 50
17764 ACK	With 0.2 µm membrane, pack of 50, sterile, individually packed
17764 Q	With 0.2 μm membrane, pack of 500
17765 K	With 0.45 μm membrane, pack of 50
17765 Q	With 0.45 μm membrane, pack of 500







Minisart® NY25 (Polyamide), NY15, NYXplus

Dead Volume	0.030 ml	
Connector, outlet	male Luer Slip	
Connector , inlet	female Luer Lock	
Pore size	0.2 μm	0.45 μm
Order number (50 units)	1776B-K	1776C-K
Order number (500 units)	1776B-Q	1776C-Q
Housing material	Polypropylene	Polypropylene
Membranes material	Polyamide	Polyamide
Membranes diameter	15 mm	15 mm
Membranes area	1.7 cm ²	1.7 cm ²
Filling volume	0.45 ml	0.45 ml
Burst pressure	6 bar 600 kPa	6 bar 600 kPa
Max. temperature (autoclave)	121 °C, 30 min	121 °C, 30 min
Flow rate for water	> 20 ml/min	> 40 ml/min

Dead Volume	0.144 ml	
Connector , outlet	Male Luer Slip	
Connector , inlet	Female Luer Lock	
Pore size	0.2 μm	0,45 μm
Order number (50 units)	1784B-K	1784C-K
Order number (500 units)	1784B-Q	1784C-K
Housing material	Polypropylene	Polypropylene
Membranes material	Polyamide + GF	Polyamid + GF
Membranes diameter	25 mm	25 mm
Membranes area	4.8 cm ²	4.8 cm ²
Filling volume	0.854 ml	0.854 ml
Burst pressure	6 bar 600 kPa	6 bar 600 kPa
Max. temperature (autoclave	121 °C, 30 min	121 °C, 30 min
Flow rate for water	>75 ml/min	> 130 ml/min

Dead Volume	0.10 ml	
Connector, outlet	Male Luer Slip	
Connector, inlet	Female Luer Lock	
Pore size	0.2 μm	0.45 μm
Order number (50 units)	17845-ACK	17846-ACK
Order number (500 units)	17845-Q	17846-Q
Housing material	Polypropylene	Polypropylene
Membranes material	Polyamide	Polyamide
Membranes diameter	25 mm	25 mm
Membranes area	4.8 cm ²	4.8 cm ²
Filling volume	1.0 ml	1.0 ml
Burst pressure	6 bar 600 kPa	6 bar 600 kPa
Max. temperature (autoclave	121 °C, 30 min	121 °C, 30 min
Flow rate for water	> 50 ml/min	> 80 ml/min

Minisart® SRP Units with a Clean and Chemically Inert PTFE Membrane

Ready-to-use units for simple, rapid and reliable ultracleaning of small-volume samples for HPLC or GC analysis, which require an even more chemical resistant unit than Minisart® RC, e.g. for solvents such as acetone, dimethylformamide and DMSO, or for aggressive aqueous liquids.

Minisart® SRP4 is recommended for sample volumes of up to about 1 ml, Minisart® SRP15 for up to about 5 ml and Minisart® SRP 25 for up to 100 ml.



Specifications for Minisart® SRP4, SRP15 and SRP25

Female Luer Lock inlet, luer slip outlet (Minisart® SRP15 is also available with a small spike outlet)
With isopropanol, 0.9 bar (0.45 μm) or 1.4 bar (0.2 μm)
2.0 ml/min (0.45 μm)/3 bar 45 ml/min (0.45 μm), 20 ml/min (0.2 μm) 130 ml/min (0.45 μm), 70 ml/min (0.2 μm)
4.5 ml/min (0.45 μm) 150 ml/min (0.45 μm), 55 ml/min (0.2 μm) 260 ml/min (0.45 μm), 160 ml/min (0.2 μm)
0.06 l/min (0.45 μm) 1.1 l/min (0.45 μm), 0.5 l/min (0.2 μm) 1.8 l/min (0.45 μm), 1.2 l/min (0.2 μm)
4 mm (SRP4),15 mm (SRP15), 25 mm (SRP25)
0.07 cm ² (SRP4), 1.7 cm ² (SRP15), 4.8 cm ² (SRP25)
6 bar 600 kPa 87 psi and higher
Polypropylene (housing), Polypropylene-reinforced PTFE (membrane filter)
121 °C, 30 min (autoclave)
0.45 μm or 0.2 μm (Minisart® SRP4, only 0.45 μm)
5 μl (SRP4), 10 μl (SRP15), 100 μl (SRP25)



Order Numbers for Minisart® SRP4

17820 K	With 0.45 μm membrane, pack of 50
17820 Q	With 0.45 µm membrane, pack of 500



Order Numbers for Minisart® SRP15 with spike outlet

17558 K	With 0.2 μm membrane, pack of 50	
17558 Q	With 0.2 μm membrane, pack of 500	
17559 K	With 0.45 μm membrane, pack of 50	
17559 Q	With 0.45 µm membrane, pack of 500	



Order Numbers for Minisart® SRP15 with luer outlet

With 0.2 μm membrane, pack of 50
With 0.2 μm membrane, pack of 50, sterile, individually packed
With 0.2 μm membrane, pack of 500
With 0.45 µm membrane, pack of 50
With 0.45 μm membrane, pack of 500



Order Numbers for Minisart® SRP25

17575 K	With 0.2 μm membrane, pack of 50
17575 ACK	With 0.2 µm membrane, pack of 50, sterile, individually packed
17575 Q	With 0.2 μm membrane, pack of 500
17576 K	With 0.45 μm membrane, pack of 50
17576 Q	With 0.45 µm membrane, pack of 500



Re-usable, 13 mm Syringe Filter Holders for the Ultracleaning of Small Volumes (up to about 10 ml)

PTFE Holder for Solvents and Chemicals Made completely of PTFE, this holder is unaffected by chemicals and contains no trace elements which could be released into the liquid being filtered. It is therefore extremely well suited for particle removal from samples and reagents for analytical methods, such as NMR samples.

Other benefits of this application are the low hold-up volume, the easy cleaning and the drying at a temperature of 180 °C.

The construction of the holder ensures leak proof sealing without a sealing ring, and avoids twisting of the membrane filter when the top is tightened onto the base.



Specifications for the 13 mm PTFE Syringe Filter Holder

Connectors	Female Luer Lock inlet, luer slip outlet
Chemical compatibility	As for PTFE
Flow rate for water at \(\text{Mp} = 1 \) bar \(100 \) kPa \(14.5 \) psi, With 0.2 μm membrane filter With 0.45 μm membrane filter	Approx. 10 ml/min 18 ml/min
Filtration area	0.5 cm ²
Weight	13 g
Materials	PTFE top and bottom part
Max. operating pressure	5 bar 500 kPa 72.5 psi
Membrane filter diameter	13 mm
Sterilization	By autoclaving (max. 134 °C) or by dry heat (max. 180 °C)
Hold-up volume	Less than 0.03 ml after overcoming the bubble point (0.3 ml before)



Order Number for the 13 mm PTFE Syringe Filter Holder

16574



Polycarbonate Holder for Aqueous Solutions

This inexpensive filter holder is made of clear, autoclavable polycarbonate and contains a silicone gasket for leak-proof sealing. It can be used at pressures of up to 7 bar by simply manually screwing it together.

Filter supports in the top and bottom parts allow filtration in either direction.



Specifications for the 13 mm Polycarbonate Syringe Filter Holder

Connectors	Female Luer Lock inlet, luer slip outlet	
Chemical compatibility	As for polycarbonate and silicone	
Flow rate for water at $\boxtimes p = 1$ bar $ 100 \text{ kPa} 14.5$ psi, With 0.2 μ m membrane filter With 0.45 μ m membrane filter	Approx. 18 ml/min 35 ml/min	
Membrane filter	35 ml/min with 0.45 μm membrane filter	
Filtration area	0.5 cm ²	
Materials	Polycarbonate top and bottom part, silicone gasket 10 <i>f</i> 14.9 mm (replacement part no. 6980569 for a pack of 10)	
Max. operating pressure	7 bar 700 kPa 101.57 psi	
Membrane filter diameter	13 mm	
Sterilization	By autoclaving at 121 °C	
Hold-up volume	Less than 0.2 ml after overcoming the bubble point (0.3 ml before)	

Order Number for the 13 mm Polycarbonate Syringe Filter Holder

16514E Pack of 12

Recommended accessories are described on page 46.

Re-usable 25 mm Syringe Filter Holders for the Ultracleaning and Sterilizing Filtration of Volumes of up to about 100 ml

Stainless Steel Holder for Solvents and Chemicals

The PTFE-coated surface on the top part is an important property of the filter holder and ensures leak-proof sealing without a sealing ring. As a result, the heat-resistance is extremely good, and the chemical compatibility depends only on the inserted filter type.

The top part can easily be mounted on the bottom part using the enclosed tightening tool.

Filter supports in the top and bottom parts allow filtration in either direction.



Specifications for the 25 mm Stainless Steel Holder

cci iloluci
Female Luer Lock inlet, luer slip outlet
As for stainless steel and PTFE
Approx. 45 ml/min 80 ml/min
80 ml/min with 0.45 μm membrane filter
3 cm ²
Stainless steel (1.4305) top and bottom parts. PTFE-coated sealing area in top part. Luran 368R tightening tool (replacement part no. 6980595)
7 bar 700 kPa 101.5 psi
25 mm
By autoclaving (max. 134 °C) or by dry heat (max. 180 °C)
Less than 0.1 ml after overcoming the bubble point (0.3 ml before)



Order Number for the 25 mm Stainless Steel Holder

16214





Polycarbonate Holder for Aqueous Solutions

This inexpensive filter holder is made of clear, autoclavable polycarbonate and offers a filtration area six times the amount of that of the 13 mm holder described on page 41. The silicone gasket enables a leak-free filtration at pressures of up to 7 bar by simply manually screwing it together.

Filter supports in the top and bottom parts allow filtration in either direction.



Specifications for the 25 mm Polycarbonate Syringe Filter Holder

Female Luer Lock inlet, luer slip outlet
As for polycarbonate and silicone
70 ml/min 110 ml/min
3 cm ²
Polycarbonate top and bottom parts, silicone flat gasket 20 f 25 mm (replacement part no. 1EDS-D0053 for a pack of 10)
7 bar 700 kPa 101.5 psi
25 mm
By autoclaving at 121 °C
Less than 0.3 ml after overcoming the bubble point (0.6 ml before)

Order Number for the 25 mm Polycarbonate Syringe Filter Holder

16517E Pack of 12

Recommended accessories are described on page 46. Filters see page 20.

Ultrasart D20 for LAL Tests without Interference


Ultrasart D20

The Limulus Amoebocyte Lysate test is commonly used in pharmaceutical quality control. The ready-to-use ultrafiltration units Ultrasart D20 allow for removal of disturbing, low-molecular substances out of LAL-test samples within 15–30 minutes, without reducing the sensitivity of the test.

Pressure System for Ultrasart D20

Consists of a pressure manifold for 3 Ultrasart D20 units, valves for individual control of pressure and or flow and air venting, a 3 liter pressure tank and connecting hoses. Additional pressure manifolds can be connected by using the adapter 17152 or 17153.

Depyrogenation, after removal of the pressure gauge, at up to 200 °C.



Specifications for Ultrasart D20

Chemical compatibility	Resistant to aqueous solutions of pH 3-9, and when contacting 1M amino acid up to 2 hours	
Filtration area	5.3 cm ²	
Flow rate	For water at 1 bar 14.5 psi, 2 ml/min	
Materials	Cellulose triacetate ultrafilter (20,000 D MWCO, 100% endotoxin retentio SAN and MBS-cyrolite housing	
Max. sample volume	15 ml	

Specifications for Pressure System for Ultrasart D20

Max. operating pressure	5 bar	
-------------------------	-------	--

Order Numbers for Ultrasart D20

16520 C

Ultrasart D20 ultrafiltration units, sterile and pyrogen-free, pack of 6

Order Numbers for Pressure System for Ultrasart D20

	·
16506	Complete Pressure system
16565	Pressure manifold
16663	Pressure tank 3 l
16698	Pressure hose for connceting tank to manifold
16664	Pressure hose for connceting tank to pressure source

Accessories for Ready-to-use Minisarts® and Re-usable Syringe Filter Holders







The dosing syringe is perfectly suitable in connection with a filter holder for rapid and simple filtration. The new dosing syringe in combination with our Minisart® filter holders are ideal for wetting our nutient pad sets with sterile water.

The volume of the dosing syringe can be infinitely adjusted from 0.5 to 5.0 ml by turning the screw on the handle. The syringe is user- and maintenance-friendly. Moreover, it is very easy to handle and so avoids fatigue signs of the hand after longer use.

The dosing syringe can be disinfected by boiling. It is not recommended to autoclave the syringes. If autoclaving is absolutely necessary, the plastic handle must first be removed.

3-way Valve

Allows conduction of continuous filtration when connected to a syringe and fitted on the outlet side with a filter holder.

Disposable Syringes

They can be used with the 3-way valve and the filter holders with a female luer lock inlet connection. One packet contains 12 individually packed needles and 12 disposable needles.

Needles

Fit on the luer slip outlets of the syringe filter holders. Accomodates the piercing of silicone caps or rubber bungs and the selective induction of the filtrate into a tube or an other vessel. The stainless steel needle is autoclavable.



Order Number for Dosing Syringe 16685--2

Order Number for 3-way Valve	16639	Autoclavable (121 °C).
Replacement parts	6986070 6986071 6986072 6986073	Sealing (4 f) Pressure spring (2 f) Fixing spring (2 f) Perbunan valve (2 f)
Order Numbers for Disposable Syringes	16644E 16645E 16646E 16647E	5 ml volume, pack of 12 10 ml volume, pack of 12 20 ml volume, pack of 12 50 ml volume, pack of 12
Order Numbers for Needles	01324 01325	Stainless steel needle Disposable needle



Sartorius Sartolab® RF|BT Vacuum Filtration Units

Sartorius Sartolab® RF and BT units are optimized for the application in cell culture. The built-in membrane made of polyethersulfone guarantees extremely high flow rates and low protein binding, and is therefore ideal for the filtration of solutions containing proteins.

The receiver flask is delivered with tube adapter and closure lid.

The Sartolab® RF units are sterile complete units with a drainage vessel; the Sartolab® BT holders can usually be adapted to trade, vacuum resistant bottles with a screw connector 45. Attention: only use bottles which are licensed for sub-pressure methods.

Available in different sizes.

Sartorius Sartolab® 150 V filtration unit with pleated 0.2 μ m PES membrane for vacuum filtration|sterile filtration of up to several liters.

By opening the drain valve protected by a $0.2~\mu m$ PTFE membrane, the created vacuum can be interrupted to replace the filled receiver flask for a new one. Filtration restarts, when the drain valve is closing. This procedure of "continuous" filtration can be repeated several times.

The $0.2~\mu m$ pleated PES membrane with an area of $150~cm^2$ guarantees reliable sterile filtration of media, buffers and many other solutions. They can be used universally on bottles with a diameter of up to 58~mm.





Order Numbers for Sartolab® RF Vacuum Filtration Units

180C1E	150 ml, with receiver, 18 cm ² filter area, 0.22 µm PES membrane Case with 12 units
180C7E	250 ml, with receiver, 24 cm ² filter area, 0.22 µm PES membrane Case with 12 units
180C2E	500 ml, with receiver, 63 cm ² filter area, 0.22 µm PES membrane Case with 12 units
180C3E	1000 ml, with receiver, 79 cm ² filter area, 0.22 µm PES membrane Case with 12 units
180C8E	1000 ml, with receiver, 79 cm ² filter area, 0.1 μm PES membrane

Case with 12 units



Order Numbers for Sartolab® BT Vacuum Filtration Units

180C4K	150 ml, 18 cm² filter area, 0.22 μm PES membrane Case with 48 units
180C5E	500 ml, 63 cm² filter area, 0.22 μm PES membrane Case with 12 units
180C6E	1000 ml, 79 cm² filter area, 0.22 µm PES membrane Case with 12 units

Order Number for Sartolab® 150 V

18080-----M Sterile vacuum filtration unit, pack of 3

Special brochure available. Order no. SLU1511-e and SL-2023-e

25 mm Glass Holder for the Filtration of Small Volumes



25 mm Glass Holder for Hybridisation Tests, Particle Testing and Clarification The two devices differ only in the filter support, the glass frit or the PTFE-coated screen support. The device with glass frit ensures uniform distribution of particles and is therefore recommended, when the retained particles on the filter surface are of interest. As it is easy to clean, the device with a PTFE-coated screen support is more suitable when the filtrate is required or for radiochemical work.

The PTFE ring, which holds the glass frit or the screen support, allows for the autoclaving of devices with a filter in position and without adherence of the filter to the support. It also protects the rim of the glass frit from breakage and from potential leakage.

It has a rim around the upper edge to simplify the positioning of the membrane filter when inserted, and a silicone ring on the underside for a reliable seal on the filtrate side. The funnel-shaped top part simplifies filling in the sample.



6980115 glas funnel 30 ml

6980117

17148 glass frit and PTEE-ring screen support and PTEE-ring

6980116

glass base

Specifications

Outlet spout	12 mm ‡	
Parts and materials	Borosilicate glass funnel and base. PTFE glass filter support (type 16306) and PTFE stainless steel, coated with Teflon (type 16315) Silicone O-ring 25 f 3 mm Aluminium clamp	
Chemical compatibility	As for glass, PTFE and silicone. The silicone O-ring can be replaced by a Viton O-ring, order no. 00118	
Flow rate for water at 90% vacuum	50 ml/min with 0.2 μm 150 ml/min with 0.45 μm 500 ml/min with 0.8 μm membrane filter	
Funnel capacity	30 ml	
Filtration area	3 cm ²	
Suitable membrane filter diameter	25 mm (or 24 mm)	
Sterilization	By autoclaving (max. 134 °C) or by dry heat (max. 180 °C)	

Order Numbers

16306	Glass device for 25 mm membrane filter, with glass frit
16315	Glass device for 25 mm membrane filter, with PTFE-coated screen support

Recommended accessories are described on page 53. Replacement parts see diagram.

50 mm Glass Holder with Protective PTFE Ring, for Particle Testing or Clarification and Sterile Filtration

This filter holder is available in two versions differing from each other only in the type of the filter support. The filter with glass frit ensures uniform distribution of retained particles and is therefore recommended, when the residue on the filter surface is of interest. Because it is easy to clean, the device with the PTFE-coated screen support is preferable when the filtrate is required, or when liquids difficult to remove from glass frits must be examined.

The PTFE ring, which holds the glass frit and the screen support, allows for the autoclaving of the devices with a filter in position and protects the edge of the glass frit from breakage and potential leakage. It has a rim around the upper edge to simplify the positioning of the membrane filter when inserted and a silicone O-ring in the underside for a leak-proof seal on the filtrate side.



Specifications for the 50 mm Glass Holder

Outlet spouts	15 mm outside diameter
Parts and materials	Borosilicate glass funnel and base. Anodised aluminium clamp. Silicone caoutchouc lid. PTFE glass filter support (type 16307) and PTFE stainless steel filter support, coated with Teflon (type 16316). Silicone O-ring 45 f 3 mm
Chemical compatibility	As for glass, PTFE and silicone (see page 124). If required, the silicone O-ring can be replaced by a Viton O-ring (order no. 00124).
Flow rate	For water at 90% vacuum, 200 ml/min with 0.2 µm, 600 ml/min with 0.45 µm, 2.2 l/min with 0.8 µm membrane filter.
Funnel capacity	250 ml
Filtration area	12.5 cm ²
Max. operating pressure	Only for vacuum
Suitable membrane filter diameter	50 mm (or 47 mm)
Sterilization	By autoclaving (121 °C or 134 °C) or by dry

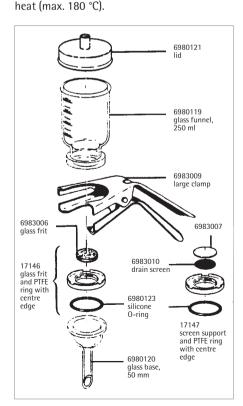


Order Numbers for the 50 mm Glass Holders

16307 Glass vacuum filtration holder for 50 mm (or 47 mm) membrane filter, with glass frit filter support

16316 Glass vacuum filtration holder for 50 mm (or 47 mm) membrane filter, with PTFE-coated screen filter support

Recommended accessories are described on page 53. Replacement parts see diagram.



All-glass Holder for Particle Removal from Solvents for Analytical Determinations



All areas, where liquid and device can come into direct contact, are made of glass or PTFE. The device, in combination with solvent-resistant, hydrophilic RC-membranes (Type 184, see page 22), is therefore ideal for ultracleaning and degassing solvents and solvent mixtures for HPLC, GC and AA.


Convenience of handling is ensured by several beneficial features. A 6 mm wide non-ground rim above the ground glass neck of the suction flask prevents the filtrate from contacting grease on the ground glass surface and so avoids its contamination while being poured out of the flask.

The hose nipple connector is made of polypropylene for safe connection of the vacuum hose. The filtrate outlet spout ends well below the entrance to this hose nipple.



Specifications for the All-glass Holder

Parts and materials	Borosilicate glass funnel, base and flask.
Filter support	PTFE ring holding a glass frit, with Viton O-ring (45 f 3 mm). Anodized aluminium clamp.
Chemical compatibility	As for glass and PTFE
Flow rate	For water at 90% vacuum, 200 ml/min with 0.2 µm, 600 ml/min with 0.45 µm, 2.2 l/min with 0.8 µm membrane filter.
Funnel capacity	250 ml
Capacity of the filtrate flask	1 liter
Filtration area	12.5 cm ²
Max. operating pressure	Only for vacuum
Suitable membrane filter diameter	50 mm (or 47 mm)
Sterilization (without connector)	By autoclaving (121 °C or 134 °C) or by dry heat (max. 180 °C).



Order Number for the All-glass Holder

16309 All-glass vacuum filtration unit for 50 mm (or 47 mm) membrane filter, with vacuum-resistant flask, capacity 1 liter

Recommended accessories are described on page 53. For replacement parts, see diagram.

Polycarbonate Holders for the Clarification or Sterile Filtration of up to about 200 ml Volumes of Aqueous Solutions

Type 16510 is complete with a receiver flask and can be operated with sub-pressure as well as with slight over-pressure (0.5 bar is recommended for highest standing times). It is, together with a vacuum hand pump, a practical, cost-effective system for the filtration in and outside the laboratory.

For sterile filtrations, the filter holder, included in the delivery, is equipped with a glass fiber filter 13400-0013 and enables sterile venting for pressure compensation in order to avoid contamination of the sterile filtrate. The funnel fits onto the central opening of the lid and simplifies filling the liquid in the top part.

Type 16511 is like 16510, but without a receiver flask. It is used on a suction flask or a vacuum manifold, e.g. Combisart, see page 231.



Specifications for 47 mm Polycarbonat Holders

Parts supplied	Type 16510, top part complete with lid, stopper for lid, plug and funnel, base part with hose nipple and filter holder, receiver flask with lid, all made of polycarbonate. Silicone 0-rings for lid (80 f 3 mm), filter support (40 f 5 mm) and opening (14 f 2 mm). Polypropylene filter support.
Components	Type 16511, like 16510 but without receiver flask
Chemical compatibility	As for polycarbonate, polypropylene and silicone
Flow rate	For water at 90% vacuum, 200 ml/min with 0.2 µm, 700 ml/min with 0.45 µm, 2 l/min with 0.8 µm membrane filter.
Capacity	Top part and receiver flask, 250 ml
Filtration area	12.5 cm ²
Max. operating pressure	Vacuum or max. 2 bar 200 kPa overpressure Suitable membrane filter diameter, 47 mm (prefilter, 37 mm).
Sterilization	By autoclaving at 121 °C. The polycarbonate material withstands numerous cycles,







16510	Polycarbonate holder for 47 mm membrane filter, with 250 ml top part and receiver flask, for vacuum or pressure filtration.
16511	Polycarbonate holder for 47 mm membrane filter, with 250 ml top part, for vacuum filtration.

Recommended accessories are described on page 53|96.



Replacement Parts

16514E	13 mm filter holder, pack of 12
6980110	Silicone O-ring, 40 f 5 mm
6980225	Plug, pack of 10
6980226	Funnel
6980227	Stopper for lid
6980228	Lid
6980229	Silicone 0-ring, 80 f 3 mm, pack of 2
6980230	Top part, 250 ml
6980232	Filter support, pack of 2
6980233	Base part
6980234	Hose nipple
6980235	Silicone O-ring, 14 f 2 mm, pack of 3
6980236	Silicone cap, pack of 10
6981090	Receiver flask

Accessories for Vacuum Filter Holders

Laboratory Vacuum Pump, 90%

Compact, reliable and oil-free membrane pump with low noise level.

Specifications

Specifications		
Max. vacuum	90% (100 mbar, 76 torr)	
Max. flow rate [I/min]	20	
Wattage [W]	80	
Weight [kg]	4.5	
Dimensions [mm]	203 f 145 f 187	
Max. ambient temperature	40 °C	



Order Numbers

16692	220 V, 50 Hz
16695	110 V, 60 Hz
Replacement part 6986105	Set of one neoprene membrane, two valve springs and one neoprene head seal.

Laboratory Vacuum Pump, 98%

Membrane pump with high performance, reliable vacuum source, oil-free.

Specifications

Max. vacuum	13 mbar (10 torr)
Max. flow rate [I/min]	26
Wattage [W]	120
Current [Amp]	1.8
Weight [kg]	9.8
Dimensions [mm]	338 f 250 f 225
Max. ambient temperature	40 °C



Order Numbers

16612	220 V, 50 Hz
16615	110 V, 60 Hz
Replacement part 6986017	Set of two neoprene membranes, four valve springs and two neoprene head seals.



Water Jet Pump with G³/₄ Female Thread

Simple vacuum source. For connection to a water tap with $G^3/4$ male thread.

Order Number

16611



Suction Flask, 2 Liter Capacity

Vacuum-resistant flask made of Duran 50 glass with plastic safety hose nipple according to the German Industrial Standard No. 12476. Outer diameter of the hose nipple, 9 mm. Inner diameter of the opening, 60 mm. Stoppers are not enclosed.

A 1 liter capacity flask is available for countries which do not have safety restrictions on glass hose nipples.

Order Numbers

16672	For 2 I capacity
166721	For 5 I capacity including stopper and adapter
16606	For 1 I capacity for countries which do not have safety restrictions on glass hose nipples.

Order Numbers for Bored Stoppers for Vacuum-Resistant Flask, 2 I, 16672

17173	For stainless steel holders 16201, 16219,
	16220
17174	For 25 mm glass holders
17175	For 50 mm glass holders

Order Numbers for Stoppers for 1 I Flask, 16606

17004	For stainless steel holders 16201, 16219, 16220
17005	For 25 mm glass holders
17006	For 47 50 mm glass holders

Woulff's Bottle, 500 ml

Used between suction flask and vacuum source. Allows simple control of the vacuum with glass units without a separate tap and also prevents the filtrate from overflowing from the suction flask.



16610



Vacusart is a ready-to-connect filtration unit, consisting of a polypropylene housing and a water-repellent, but porous PTFE membrane with a pore size of 0.45 µm. Vacusart is perfectly suitable for the protection of vacuum pumps.



17804 M Pack of 3

Peristaltic Pump

Specification

Maximum rotor speeds	50 rpm and 400 rpm
Operating voltages and frequencies	110-240 V 50/60 Hz
Speed control ratio	20:1
Power rating	100 VA
Operating temperature	5 °C to 40 °C
Storage temperature range	−40 °C to 70 °C
Weight [kg lb]	5.35 12
Noise	<70 dBA at 1 m
Standards	IEC 335-1, EN 60529 (IP31)
Machinery Directive	98/37/EC EN 60204-1
Low Voltage Directive	73/23/EEC EN 61010-1
EMC Directive	89/336/EEC EN 50081-1/EN 50082-1

Order Number

16697---00







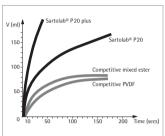
Sartolab® P20 and Sartolab® P20 plus for Reliable Sterile Filtration of Tissue Culture Solutions



Ready-to-use units which, attached to a membrane pump or tube pump, quickly and reliably sterilize 100 ml to 5 liter of media and aqueous solutions.

The combination of a large filtration area (20 cm²) and an automatic de-aeration ensures high flow rates and optimal total throughputs. Automatic venting of any trapped air through the PTFE membrane-protected vent ports ensures that the entire filter surface is used for effective filtration.

Sartolab® P20 units have an extraordinarily favorable price-performance ratio. Often, the total filterable volume can even be doubled due to an integrated binder-free glass fiber prefilter.



Top part: results with contaminated medium (DMEM + 10% FCS), at 1 bar differential pressure.

Specifications for Sartolab® P20 Units

Connectors	Inlet, Luer Lock inner cone or 6–12 mm stepped hose nipple. Outlet, 6–12 mm stepped hose nipple	
Biosafety	Pass the USP Plastics-Class VI-Test	
Bubble point	Min. value with water, 3.2 bar 320 kPa 46 psi	
Flow rate	For water 250 ml/min at ⊠p = 1 bar 100 kPa 14.5 psi	
Filtration area	20 cm ²	
Filling volume	6 ml	
Housing burst pressure	> 5 bar 500 kPa 72.5 psi	
Materials	Membrane filter (0.2 μm). Cellulose acetate (SFCA) or Polyethersulfone. PTFE airfilter. Polycarbonate housing	
Max. recommended inlet pressure	3 bar 300 kPa 43.5 psi	
Protein adsorption	Less than 10 µg ⊠-Globulin/cm²	
Hold-up volume	0.3 ml after (1.3 ml before) bubble point	
Toxicity	Non-toxic as confirmed with L929 fibrolast cells of mice and with MRC-5 lung cells of human embryonic origin	
Accessories	Integrity holder 18099	

Specifications for Sartolab® P20 plus Units

As for	P20,	except	
--------	------	--------	--

and the second s	
Filling volume	5.5 ml
Materials	Supplemented with a binder-free glass fiber prefilter
Protein adsorption	Varies due to the prefilter
Hold-up volume	0.9 ml after (1.8 ml before) bubble point

Order numbers see next page.

Order Numbers for Sartolab® P20 Units

18052D (SFCA)	With hose nipple inlet connection, pack of 10
18053D (SFCA)	With Luer Lock inlet connection, pack of 10
18075D (PES)	With Luer Lock inlet connection, pack of 10, without automatic venting



Order Numbers for Sartolab® P20 plus Units

18056D (SFCA + GF)	With hose nipple inlet connection, pack of 10
18058D (SFCA + GF)	With Luer Lock inlet connection, pack of 10
18068D (PES + GF)	With Luer Lock inlet connection, pack of 10



Recommended accessories are described on page 96. Special brochure available on request. Order no. SL-3009-e

SartoScale Filter Test Disposables for Use in the Biopharmaceutical Industry



Description

SartoScale filter test disposables are designed to perform reliable filterability trials with 47 mm flat filter discs of original filter cartridge material. The use of disposables for filtration trials avoids time consuming preparation of filter discs in stainless steel filter holders and prevents installation mistakes of the flat filter discs.

Applications

SartoScale filter test disposables are ideally suited to perform all kind of filterability trials with the target to select the optimal membrane material for a certain application or to determine the ideal combination of prefilters and final filters with minimum product volumes.

Original Filter Material

SartoScale filter test disposables contain the original filter active material of the respective filter cartridges in order to assure reproducible test results.

Scale-up

After material selection or determination of a prefilter | final filter scheme with SartoScale filter test disposables a scale-up for flow rate and total throughput performance of the selected materials should be done using small scale pleated capsule devices (e. g. capsules of type 150).

Optimized Design

SartoScale filter test disposables feature ultra low hold up and dead volumes in order to perform filterability trials with minimized product volumes.

Reliability

SartoScale filter test disposables containing integrity testable membrane filters can be tested for integrity by a bubble-point test to assure reliable test results.

Zero-T-Test System

We recommend to use SartoScale filter test disposables together with our Zero-T Filter Test System in order to perform filtration trials effectively. The Zero-T-System consists of hardware and software modules which allow easy handling and installation of the SartoScale filter test disposables. Automatic data acquisition is achieved by the connection of a balance to a laptop. The software analyses automatically the incoming data for scale-up calculations.

Availabilility

SartoScale filter test disposables will become available for all filter materials of Sartorius AG including:

- Sartopore® 2 544...
- Sartobran® P 523...
- Sartolon® 510...
- Sartofluor® 518...
- Sartoclean® CA 562...
- Sartoclean® GF 560...
- Sartopure® PP2 559...
- Sartopure® GFPlus 555...
- Sartoguard® GF 548...
- Sartoguard® PES 547...
- Sartopore® 2 XLI 544...
- Sartopore® 2 XLG 544...Sartopore® 2 XLM 544...

Specifications for SartoScale

Biosafety	All materials pass the USP Plastic Test Class VI	
Extractables	Meet or exceed the requirements for WFI quality standards set by the current USP	
Connectors	See order numbers	
Filter area	13 cm ²	
Materials	Capsule housing polypropylene, all common filter materials of Sartorius	
Regulatory Compliance	Non pyrogenic according to USP Bacterial Endotoxins, non fibre releasing according to 21 CFR	
Max. differential pressure	5 bar 72.5 psi at 20 °C, 2 bar 29 psi at 80 °C	
Sterilization	By autoclaving at 134 °C, 2 bar, 30 min. Non in-line steam sterilization	

Order Information		
5445307HS**M 5445358KS**M 5445306GS**M	Sartopore® 2 0.2 μm, pack of 3 Sartopore® 2 0.1 μm, pack of 3 Sartopore® 2 0.45 μm, pack of 3	
5445307GS**M 5445307IS**M	Sartopore® 2 XLG 0.2 µm, pack of 3 Sartopore® 2 XLI 0.2 µm, pack of 3	
5445358MS**M	Sartopore® 2 XLM 0.1 μm, pack of 3	
5235307HS**M 5235358HS**M 5235306DS**M	Sartobran® P 0.2 μm, pack of 3 Sartobran® P 0.1 μm, pack of 3 Sartobran® P 0.45 μm, pack of 3	
5105307HS**M	Sartolon® 0.2 µm, pack of 3	
5625307AS**M 5625306AS**M 5625305GS**M 5625304ES**M 5605305GS**M 5605304ES**M	Sartoclean® CA 0.2 µm, pack of 3 Sartoclean® CA 0.45 µm, pack of 3 Sartoclean® CA 0.65 µm, pack of 3 Sartoclean® CA 0.8 µm, pack of 3 Sartoclean® GF 0.65 µm, pack of 3 Sartoclean® GF 0.65 µm, pack of 3	
5595305PS**M 5595303PS**M 5595302PS**M 5595342PS**M 5595301PS**M 5595320PS**M 5595350PS**M	Sartopure® PP2 0.65 µm, pack of 3 Sartopure® PP2 1.2 µm, pack of 3 Sartopure® PP2 3 µm, pack of 3 Sartopure® PP2 5 µm, pack of 3 Sartopure® PP2 8 µm, pack of 3 Sartopure® PP2 20 µm, pack of 3 Sartopure® PP2 20 µm, pack of 3 Sartopure® PP2 50 µm, pack of 3	
5555305PS**M 5555303PS**M	Sartopure® GF Plus 0.65 μm, pack of 3 Sartopure® GF Plus 1.2 μm, pack of 3	
5485358MS**M 5485307GS**M	Sartoguard GF 0.1 µm nominal, pack of 3 Sartoguard GF 0.2 µm nominal, pack of 3	
5475358GS**M 5475307IS**M	Sartoguard PES 0.1 µm nominal, pack of 3 Sartoguard PES 0.2 µm nominal, pack of 3	
** = Connector type	Description	
F	1/2" Tri-Clamp	
H	1/4" Multiple stepped hose barb	

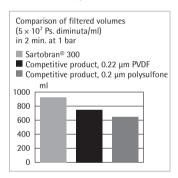
Sartobran® P 150 and Sartobran® P 300 Capsules; Optimum Convenience for up to 50 Liters; Cost-saving Scale-up to Larger Volumes



Sartobran® 300



Sartobran® 150 (Typ SS)



Newly developed, ready-to-use pressure filtration units offering maximum convenience for the sterile filtration of 0.1 to 50 liters of buffers, infusion solutions, tissue culture solutions, sera and other solutions containing proteins. No more problems with air bubbles in the liquid. A hydrophobic PTFE membrane validated for sterile air filtration allows for effective air bubble collection at the highest point upstream.

At the beginning of the filtration, the threaded closure can be opened so that air bubbles can vent away and full use of the complete filter area is guaranteed. During this venting, the PTFE membrane prevents liquid from emerging, thus protecting the filtrate from non-sterile drops and the environment and user from possible contamination. For the subsequent integrity test, the outlet spout must be closed with the closure.

Sartobran® P 150 and Sartobran® P 300 filter capsules contain the same heterogeneous surfactant-free cellulose acetate double membrane with low adsorption as used in larger Sartobran® P capsules and Sartobran® P cartridges. They demonstrate the same superior high flow rates and large throughputs per filtration area. Furthermore, a scale-up to larger volumes is only a matter of simple multiplications, allowing you to reduce validation costs.

Specifications for Sartobran® P 150 and Sartobran® P 300

Connectors	Sartobran® P 150: 1/4" multiple stepped hose barb inlet and outlet or 1/2" sanitary flange Sartobran® P 300: 1/4" multiple stepped hose barb inlet and outlet
Biosafety	Pass the USP Plastics-Class VI-Test
Bubble point	With water, minimum value 3.2 bar 320 kPa 46 psi
Chemical compatibility	For aqueous solutions of ph 4–8 as well as most alcohols and hydrocarbons.
Filtration area	150 cm ² and 300 cm ²
Materials	Cellulose acetate membrane filter (0.45 µm or 0.2 µm pore size). PTFE air filter (0.2 µm). Polypropylene housing and filter support. Polycarbonate filling bell.
Max. differential pressure	4 bar 400 kPa 58 psi at 20 °C, 2 bar 200 kPa 29 psi at 80 °C
Sterilization	Supplied steam sterilized. Can be re-sterilized by autoclaving at 121 °C.
Cytotoxicity	Non-toxic as confirmed with L-929 fibrolast cells of mice and with MRC-5 lung cells of human, embryonic origin.

Order Numbers for Sartobran® P 150 Capsules with 0.2 µm Final Filter and 0.45 µm Prefilter

Sterile, individually packed	
5231307H4-00-B	1/4" Hose nipple inlet and outlet, pack of 5
5231307H4-SS-B	1/2" triclamp inlet and outlet, pack of 5
5231307H4-SO-B	1/2" triclamp inlet, 1/4" hose nipple outlet, pack of 5

Order Numbers for Sartobran® P 300 Capsules with 0.2 µm Final Filter and 0.45 µm Prefilter

Sterile, individually packed	
5231307H5-00-V	1/4" Hose nipple inlet and outlet, pack of 2
5231307H5-00-B	1/4" Hose nipple inlet and outlet, pack of 5

Recommended accessories are described on page 96. Special data sheet available. Order no. SPK2027-e.

Sartoguard PES Membrane Prefiltration MidiCaps®

Description

Sartoguard PES filter are especially designed for effective bioburden control and reliable removal of particles from a broad range of fluid streams. They provide the finest, most efficient and reliable performance for critical prefiltration applications. They can be used for protection of Mycoplasma retentive or sterilizing grade filters. They allow downsizing of filtration systems and cost saving in applications where the use of validated sterilizing grade filters is not required, but reliable bioburden and turbidity reduction is.

Applications

Typical applications of Sartoguard PES filter include prefiltration of:

- Buffers
- Downstream Intermediates (before and after UF | DF and chromatography steps)
- Clarified cell culture harvest
- Cell Culture Media
- Aseptically filled Small Volume Parenterals (SVP)

Economy

Sartoguard PES filter feature a unique heterogeneous double layer membrane construction in combination with an increased filtration area of 0.8 m²/10" cartridge. By providing outstanding total throughput and flow rate performance, they ensure highest process efficiency, minimized overall filtration costs and short filtration cycle times.

Reliable Retention

Sartoguard PES filters are available with 0.1 μ m and 0.2 μ m nominal retention rating. The 0.1 μ m rated filters typically provide a LRV of 6 per cm² filtration area for Brevundimonas Diminuta, while the 0.2 μ m rated filters typically provide a LVR of 6 per cm² filtration area for Serratia Marcescens.

Compatibility

Sartoguard PES filter elements are designed for broad chemical compatibility from pH 1 to pH 14 and low extractable levels. They are compatible with multiple in line steam sterilization cycles up to 134 °C for cartridges and multiple autoclaving cycles for MidiCaps®.

Quality & Security

Sartoguard PES filter are individually tested for integrity during production. The integrity of the filters can be verified onside before and after use by a diffusion or bubble-point test.

Scalability

Sartoguard PES filter elements are available in a broad range of sizes and formats to provide linear scale-up from R&D to process scale.

Documentation

Sartoguard PES filter are designed, developed and manufactured in accordance with an ISO 9001 certified Quality Management System. A Validation Guide is available for compliance with regulatory requirements.



Specifications

Materials	■ Prefilter Membrane	PES, asymmetric
	Endfilter Membrane	PES, asymmetric
	■ Support Fleece	Polypropylene
	■ Core	Polypropylene
	■ Capsule Housing	Polypropylene
	■ End Caps	Polypropylene
	■ O-Rings	Silicone

Pore Size Combinations

 $0.8 \mu m + 0.1 \mu m$ nominally $1.2 \mu m + 0.2 \mu m$ nominally

Size 4

Available Sizes Filtration Area

MidiCaps®	
Size 7	$0.065 \text{ m}^2 0.7 \text{ ft}^2$
Size 8	$0.13 \text{ m}^2 \mid 1.4 \text{ ft}^2$
Size 9	0.26 m^2 2.8 ft ²
Size 0	$0.52 \text{ m}^2 5.6 \text{ ft}^2$

 $0.021 \text{ m}^2 | 0.22 \text{ ft}^2$

Available Connectors MidiCaps®

SS, SO, OO, FF, FO, HH (only size 7)

S: 11/2" Tri-Clamp (Sanitary)

O: 1/2" Single stepped hose barb F: 3/4" Tri-Clamp (Sanitary)

H: 1/4" Multiple stepped hose barb (with filling bell at the outlet)

Operating Parameters

Max. Allowable Differential Pressure	5 bar 72.5 psi at 20°C (MidiCaps®) 4 bar 58 psi at 20°C (Capsules) 2 bar 29 psi at 80°C (MidiCaps® capsules)
Max. Allowable Back Pressure	2 bar 29 psi at 20 °C

Extractables

Sartoguard PES filter meet, or exceed the requirements for WFI quality standards set by the current USP.

Regulatory Compliance

- Individually integrity tested during production
- Onside integrity testable by diffusion or bubble-point test
- Non pyrogenic according to USP Bacterial Endotoxins
- Pass USP Plastic Class VI Test
- Non fiber releasing according to 21 CFR

Sterilization

Autoclaving: 134 °C, 2 bar, 30 min

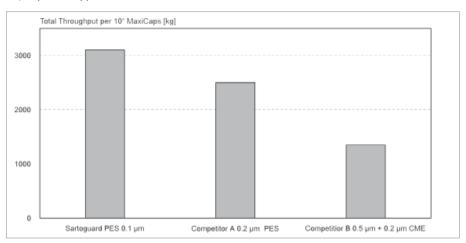
Sterilization Cycles

Min. 25 (MaxiCaps & MidiCaps®) Autoclaving

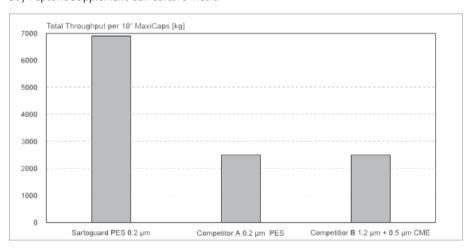
Technical References

Validation Guide: SPK5782-e

Soy Peptone Supplement Cell Culture Media



Soy Peptone Supplement Cell Culture Media

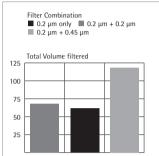


Order Codes

Filter	Pore Size Nominally [µm]	Test Pressure [bar psi]	Max. Diffusion [ml/min]	Min. Bubble Point [bar psi]
MidiCaps® Capsu	le			
5471358G4	0.1	1.5 22	1.1	2.8 40.5
5475358G7	0.1	1.5 22	3	2.8 40.5
5475358G8	0.1	1.5 22	6	2.8 40.5
5475358G9	0.1	1.5 22	9	2.8 40.5
5475358G0	0.1	1.5 22	18	2.8 40.5
MidiCaps® Capsule				
5471307F4	0.2	1.2 17.5	1.1	1.8 26
5475307F7	0.2	1.2 17.5	3	1.8 26
5475307F8	0.2	1.2 17.5	4	1.8 26
5475307F9	0.2	1.2 17.5	6	1.8 26
5475307F0	0.2	1.2 17.5	12	1.8 26

Sartobran® P MidiCaps® for the Filtration of Protein Containing Solutions





Sartobran® P MidiCaps® are designed for maximum convenience and performance. They are complete filter units, ready-to-connect and to-use without prior cleaning. Although intended for Single-use, they can be autoclaved several times and are therefore re-usable if the application allows. The membranes are reinforced to increase their mechanical strength, thus guaranteeing greatest reliability during filtration and sterilization. Just as in the smaller Sartobran® 300 capsules, the pleating of the membranes allows large filter areas to be sealed in small, handy units.

The polypropylene housing contains two membrane filters. The first coarser membrane acts as a prefilter relieving the next finer membrane, which guarantees a reliable retention according to pore size. This fractionated retention of particles and microorganisms has a very favorable effect on the total throughput, as shown below. A solution of relatively high colloid content was filtered

Specifications for Sartobran® P Filter Units

Biosafety	All materials pass the USP Plastics-Class VI-Tests.
Chemical compatibility	With aqueous solutions of pH 4-8 and with most alcohols and hydrocarbons (see page 124).
Filtration area	0.05 m², 0.1 m², 0.2 m² or 0.45 m²
Integrity test data	All Sartobran® P Capsules are integrity tested. Details on minimal bubble points and maximal diffusional values are given in the "directions for use" supplied with them.
Materials	Double layer cellulose acetate membrane, fleece-reinforced. Polypropylene housing and support.
Max. differential pressure	4 bar 58 psi at 20 °C, 2 bar 29 psi at 80 °C
Sterilization	By autoclaving at 121 °C, 30 min.
Cytotoxicity	All materials are non-toxic, as determined with L-929-cells and with MRC-5-cells.

Order Numbers for Sartobran® P MidiCaps®*

With 0.2 µm Final Filter and 0.45 µm Prefilter

Type OO, with 1/2" Hose Nipple Inlet and Outlet

5235307H7-00-A	0.05 m ² filter area, pack of 4
5235307H8-00-A	0.1 m ² filter area, pack of 4
5235307H9-00-A	0.2 m ² filter area, pack of 4
5235307H0-00-V	0.45 m ² filter area, pack of 2

Type SS, with 11/2" Sanitary Flange Inlet and Outlet

5235307H7-SS-A	0.05 m ² filter area, pack of 4
5235307H8-SS-A	0.1 m ² filter area, pack of 4
5235307H9-SS-A	0.2 m ² filter area, pack of 4
5235307HO-SS-V	0.45 m ² filter area, pack of 2

Type SO, with 11/2" Sanitary Flange Inlet and 1/2" Hose Nipple Outlet

5235307H7-S0-A	0.05 m ² filter area, pack of 4
5235307H8-SO-A	0.1 m ² filter area, pack of 4
5235307H9-SO-A	0.2 m ² filter area, pack of 4
5235307H0-S0-V	0.45 m ² filter area, pack of 2

Type HH, with 1/4" Multiple Stepped Hose Barb Inlet and Outlet

5235307H7-HH-A 0.05 m² filter area, pack of 4

Type FF, with 3/4" Sanitary Flange Inlet and Outlet

5235307H7-FF-A	0.05 m ² filter area, pack of 4
5235307H8-FF-A	0.1 m ² filter area, pack of 4
5235307H9-FF-A	0.2 m ² filter area, pack of 4
5235307H0-FF-V	0.45 m ² filter area, pack of 2

With 0.45 μm Final Filter and 0.65 μm Prefilter

Type OO, with 1/2" hose nipple inlet and outlet

5235306D7-00-A	0.05 m ² filter area, pack of 4
5235306D8-00-A	0.1 m ² filter area, pack of 4
5235306D9-00-A	0.2 m ² filter area, pack of 4
5235306D0-00-V	0.45 m ² filter area, pack of 2

Type SS, with 11/2" Sanitary Flange Inlet and Outlet

5235306D7-SS-A	0.05 m ² filter area, pack of 4
5235306D8-SS-A	0.1 m ² filter area, pack of 4
5235306D9-SS-A	0.2 m ² filter area, pack of 4
5235306D0-SS-V	0.45 m ² filter area, pack of 2

Type SO, with 11/2" Sanitary Flange and 1/2" Hose Nipple Outlet

5235306D7-S0-A	0.05 m ² filter area, pack of 4
5235306D8-S0-A	0.1 m ² filter area, pack of 4
5235306D9-SO-A	0.2 m ² filter area, pack of 4
5235306D0-S0-V	0.45 m ² filter area, pack of 2

^{*} Also available as mini cartridges with the same pore sizes and areas.

Order Numbers for Packs of 5

Pore Size	0.05 m ² Filter Area	0.1 m ² Filter Area	0.2 m ² Filter Area
0.2 μm	5231507H7B	5231507H8B	5231507H9B

Special brochure available on request. Order no. S--0024-e



Type SS, with hose nipple inlet and outlet



Type FF, with sanitary flange inlet and outlet



Type 00, with sanitary flange inlet and hose nipple outlet

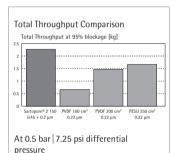


Type HH (only size 7), with sanitary flange inlet and outlet

Sartopore® 2 150 and Sartopore® 2 300 Best Flow Rates and Optimum Convenience for up to 50 Liters







Sartopore® 2 150 and Sartopore® 2 300 are disposable, sterile, ready-to-use membrane filter capsules for convenient sterilizing grade filtration of 0.1 to 50 liters. The polyethersulfone membrane is compatible with a pH range from pH 1 to pH 14. Therefore Sartopore® 2 150 and Sartopore® 2 300 are ideal for filtration of solutions with high|low pH.

Sartopore® 2 150 and 300 are with 3 different pore sizes available. For prefiltration filter with 0.45 µm final membranes are used, whereas Sartopore® 2 150 and 300 MidiCaps® with 0.2 µm final membranes are used for the sterile filtration. Filters with 0.1 µm final membranes are perfect suitable for combined sterile filtration and mycoplasma retention in sera and serum-containing culture media.

The asymetric structure of the membrane and the double-layer construction with build-in prefilter allow exceptionally high standing times and flow rates. Therefore, the filter are used especially for the filtration of difficult to filter, highly viscous solutions, or when short filtration times are required.

The vent design enables easy access to the venting valve. A hydrophobic PTFE membrane positioned on the highest point upstream allows an easy venting of the filter elelment and prevents product loss during the venting process.

Sartopore® 2 150 and Sartopore® 2 300 contain the design like the Sartopore® 2 MidiCaps® and MaxiCaps. Thus, a scale-up to larger sizes is only a matter of simple multiplications, allowing you to reduce validation costs.

Specifications for Sartopore® 2 150 and Sartopore® 2 300

Biosafety	All materials pass the USP Plastic Test Class VI
Chemical compatibility	To aqueous solutions in the pH-range 1–14
Connectors	See order numbers
Cytotoxicty	All materials are detectably non-toxic concerning L929-cells and MRC-5-cells
Filter area	0.015 m ² and 0.03 m ²
Materials	Asymetric, double-layerd polyethersulfone membrane filter, polypropylene housing parts and support framing, PTFE air filter

Order Numbers for Sartopore® 2 150

With 0.2 μm Final Filter and 0.45 μm Prefilter

5441307H4-SS-B	0.015 m², 1/2" sanitary flange inlet and outlet
5441307H4-00-B	0.015 m ² , 1/4" mutiple stepped hose barb inlet and outlet
5441307H4-SO-B	0.015 m², $\frac{1}{2}$ " sanitary flange inlet and 4" mutiple stepped hose barb outlet
With 0.1 µm Final	Filter and 0.2 µm Prefilter
5441358K4-SS-B	0.015 m², ½" sanitary flange inlet and outlet
5441358K4-00-B	0.015 m ² , ¹ / ₄ " mutiple stepped hose barb inlet and outlet
5441358K4-SO-B	0.015 m ² , ½" sanitary flange inlet and 4" mutiple stepped hose barb outlet

Order Numbers for Sartopore® 2 300

With 0.45 µm Final Filter and 0.8 µm Prefilter

vvicii or io pini i mai i neci a	na olo più i reinte.		
5441306G5-00-B	0.03 m², 1/4" mutiple stepped hose barb inlet and outlet		
With 0.2 μm Final Filter and 0.45 μm Prefilter			
5441307H5-00-B 0.03 m², ¼" mutiple stepped hose barb inlet and outlet			
With 0.1 μm Final Filter and 0.2 μm Prefilter			
5441358K5-00-B	0.03 m², 1/4" mutiple stepped hose barb inlet and outlet		

Sartopore® 2 MidiCaps® for Best Flow Rates and Standing Times Over the Whole pH-range

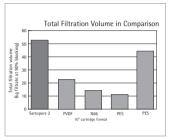
The new Sartopore® 2 MidiCaps® ideally supplement the Sartobran® P filters described on page 64. Whereas Sartobran® P filters are mainly used for prefiltration and sterile filtration of protein-containing solutions in the pH-range of 4–8, the broad chemical compatibility of the polyethersulfone membranes from pH1 to pH 14 of the Sartopore® 2 filter elements also allows the filtration of aggressive liquids of high or low pH.

Sartopore® 2 MidiCaps® are available with three different pore sizes. For the prefiltration of difficult to filter solutions, Sartopore® 2 MidiCaps® with 0.45 µm final membranes are used, whereas filter elements with 0.2 µm final membranes are used for the sterile filtration of media. Sartopore® 2 MidiCaps® with 0.1 µm final membranes are perfectly suitable for combined sterile filtration and retention of mycoplasma in sera and serumcontaining culture media.

The asymmetric structure of the membrane and the double-layer construction with a build-in prefilter allow exceptionally high standing times and flow rates. The filter elements are therefore used especially for the filtration of difficult to filter, highly viscous solutions or when short filtration times are required.

The graph shows the comparison of the total filtration volume of Sartopore® 2 polyethersulfone membranes, PVDF, nylon-66 membranes as well as two different PES membranes, also in the 10"-cartridge format, each measured in kg filtrate at 90% blocking.





Specifications for Sartopore® 2 Capsules

Biosafety	All materials pass the USP Plastics Test Class VI		
Chemical compatibility	To aqueous solutions in the pH-range 1–14		
Connectors	See order numbers		
Cytotoxicity	All materials are detectably non-toxic concerning L929-cells and MRC-5-cells.		
Filter area	0.05 m², 0.1 m², 0.2 m² or 0.45 m²		
Integrity test data	All Sartopore® 2 MidiCaps® are integrity testable. You find detailed information about minimal bubble points and maximal air diffusion values in the instructions for use, enclosed to every pack.		
Materials	Asymmetric, double-layered polyethersulfone membrane filter, polypropylene housing parts and support framing drainage devices		
Max. differential pressure	⊠p = 4 bar at 20 °C, 2 bar at 80 °C		



Type 00, with hose nipple inlet and outlet

Order Numbers for Sartopore® 2 MidiCaps®*

Sartopore® 2 MidiCaps® with 0.45 µm Final Filter

5445306G7-**-A	0.05 m ² filter area
5445306G8-**-A	0.1 m ² filter area
5445306G9-**A	0.2 m ² filter area
5445306G0-**	0.45 m² filter area



Type SS, with sanitary flange inlet and outlet

Sartopore® 2 MidiCaps® with 0.2 µm Final Filter

5445307H7-**-A	0.05 m² filter area
5445307H8-**-A	0.1 m² filter area
5445307H9-**-A	0.2 m² filter area
5445307H0_**	0.45 m² filter area

Sartopore® 2 MidiCaps® with 0.1 µm Final Filter

	-8	
	- 4	
1		

Mini cartridges

5445358K7-**-A	0.05 m² filter area
5445358K8-**-A	0.1 m² filter area
5445358K9-**-A	0.2 m² filter area
5445358K0-**	0.45 m ² filter area

^{*} Also available as mini cartridges with the same pore sizes and areas.

Order Numbers for Packs of 5

Pore Size	0.05 m² Filter Area	0.1 m ² Filter Area	0.2 m² Filter Area
0.1 μm	5441558K7B	5441558K8B	5441558K9B
0.2 μm	5441507H7B	5441507H8B	5441507H9B
0.45 μm	5441506G7B	5441506G8B	5441506G9B

^{**} Available with -SS, -SO, -00 connector (HH only size 7)

Sartopore® 2 XLI 0.2 µm Sterilizing Grade MidiCaps® and Capsules

Description

Sartopore® 2 XLI MidiCaps® and Capsules are self contained filter units that are especially designed for sterilizing grade filtration of pharmaceutical solutions with a homogenous particle spectrum. The unique heterogeneous double layer PES membrane combination of Sartopore® 2 XLI MidiCaps® and Capsules filters is specifically developed to provide exceptional high total throughputs and outstanding flow rates for totally chemically defined process fluids and other process fluids of biotech manufacturing processes with small particle spectrum.

Applications

Typical applications of Sartopore® 2 XLI MidiCaps® and Capsules include sterilizing grade filtration of:

- Ophthalmic solutions
- Chemically defined cell culture media
- High viscous large volume parenterals
- Any fully chemically defined media

Economy

The combination of the built-in 0.35 μm pre-filter in front of a 0.2 μm final filter together with the 30% enlarged effective filtration area per XLI filter element provide an outstanding total throughput and flow rate performance in the target applications. Thus ensuring highest process efficiency, minimized filtration costs and short filtration cycle times.

Compatibility

The PES membrane of Sartopore® 2 XLI MidiCaps® and Capsules provide broad chemical compatibility from pH 1 to pH 14 and low extractable levels. They are compatible with multiple autoclaving cycles up to 134 °C.

Scalability

Sartopore® 2 XLI filter elements are available in a broad range of sizes and formats to provide linear scale-up from R&D to process scale.

Cost Saving

The use of the capsule design concept avoids investment in stainless steel filter housings and eliminates additional costs for cleaning of housings and cleaning validation.

Microbiological Retention

Sartopore® 2 XLI MidiCaps® and Capsules are fully validated as sterilizing grade filters according to HIMA and ASTM F-838-05 guidelines.

Quality Control

Each individual element is tested for integrity by B.P. and Diffusion-Test prior to being released assuring absolute reliability.

Documentation

Sartopore® 2 XLI MidiCaps® and Capsules are designed, developed and manufactured in accordance with an ISO 9001 certified Quality Management System. A Validation Guide is available for compliance with regulatory requirements.

Specifications

-		
Materials	 Prefilter Membrane Endfilter Membrane Support Fleece Core End Caps Capsule Housing 	PES, asymmetric PES, asymmetric Polypropylene Polypropylene Polypropylene Polypropylene
	■ O-Rings ■ Filling Bell	Silicone Polycarbonate

Pore Size

 $0.35 \, \mu m + 0.2 \, \mu m$

Available Sizes Filtration Area

Capsules Size 4	$0.021 \text{ m}^2 0.22 \text{ ft}^2$	
MidiCaps®		
Size 7	$0.065 \text{ m}^2 \mid 0.7 \text{ ft}^2$	
Size 8	$0.13 \text{ m}^2 \mid 1.4 \text{ ft}^2$	
Size 9	$0.26 \text{ m}^2 2.8 \text{ ft}^2$	
Size 0	$0.52 \text{ m}^2 5.6 \text{ ft}^2$	



Available Connectors Capsules Size 4

SS, SO, 00

Available Connectors MidiCaps®

SS, SO, OO; FF, FO, HH (only size 7)

- S: 11/2" Tri-Clamp (Sanitary)
- O: 1/2" Single stepped hose barb
- F: 3/4" Tri-Clamp (Sanitary)
- H: 1/4" Multiple stepped hose barb (with filling bell at the outlet)
- S: 1/2" Tri-Clamp (only Capsule Size 4)
- 0: Multiple stepped hose barb (only Capsule Size 4)

Operating Parameters

Max. Allowable Differential Pressure	5 bar 75 psi at 20 °C (MidiCaps®) 4 bar 58 psi at 20 °C (Capsules) 2 bar 29 psi at 80 °C (MidiCaps® capsules)
Max. Allowable Back Pressure	2 bar 29 psi at 20 °C

Extractables

Sartopore® 2 XLI $0.2~\mu m$ rated MidiCaps®, MaxiCaps® and Capsules meet or exceed the requirements for WFI quality standards set by the current USP.

Regulatory Compliance

- Individually integrity tested during production
- Integrity test correlated to HIMA/ASTM
 - F 838-05 Bacteria Challenge Test
- Non pyrogenic according to USP Bacterial Endotoxins
- Pass USP Plastic Class VI Test
- Non fiber releasing according to 21 CFR

Sterilization

Autoclaving: 134 °C, 2 bar, 30 min

Sterilization Cycles

Autoclaving: 25 min (MidiCaps® and MaxiCaps®)

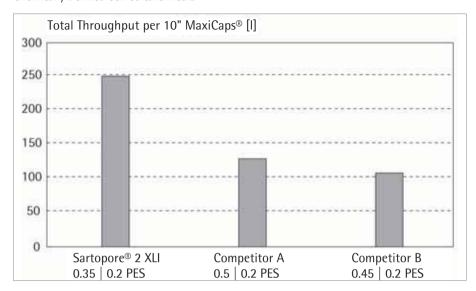
No In-Line Steam Sterilization

Technical References

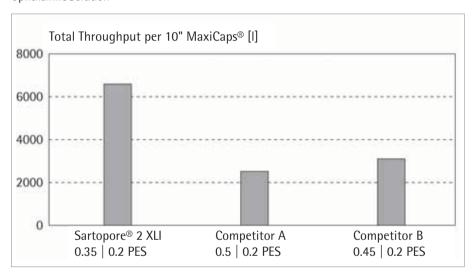
Validation Guide: SPK5768-e

Extractables Guide: SPK5776-e

Chemically Defined Cell Culture Media



Ophthalmic Solution



Order Codes

	Pore Size [μm]	Test Pressure [bar psi]	Max. Diffusion [ml/min]	Min. Bubble Point [bar psi]
XLI MidiCaps®				
5445307I7**A	0.35 + 0.2	2.5 36	5	3.2 46
5445307l8**A	0.35 + 0.2	2.5 36	6	3.2 46
5445307l9**A	0.35 + 0.2	2.5 36	9	3.2 46
5445307I0**V	0.35 + 0.2	2.5 36	18	3.2 46
XLI Capsules Size	4			
5441307I4**B	0.35 + 0.2	2.5 36	1.1	3.2 46

Sartopore® 2 XLG 0.2 µm Sterilizing Grade MidiCaps®



Description

Sartopore® 2 XLG MidiCaps® are self contained filter units that are especially designed for sterilizing grade filtration in special applications of cell culture processes. The unique heterogeneous double layer PES membrane combination of Sartopore® 2 XLG MidiCaps® is specifically developed to deal with the broad variety of contaminants in up- and downstream processing of biotech applications. They provide consistently high total throughput performance for biological fluid streams independent from media and process variations.

Applications

Typical applications of Sartopore® 2 XLG MidiCaps® include sterilizing grade filtration of:

- Plant peptone or yeast supplemented cell culture media
- Serum containing cell culture media
- Other cell culture media used in biotech manufacturing
- Clarified cell culture harvest
- Downstream Intermediates (before and after UF|DF and chromatography steps)

Economy

The combination of the built-in 0.8 μ m prefilter in front of a 0.2 μ m final filter together with the 30% enlarged effective filtration area per XLG filter element provide an outstanding total throughput and flow rate performance in the target applications. Thus ensuring highest process efficiency, minimized filtration costs and short filtration cycle times.

Compatibility

The PES membrane of Sartopore® 2 XLG MidiCaps® provide broad chemical compatibility from pH 1 to pH 14 and low extractable levels. They are compatible with multiple autoclaving cycles up to 134 °C.

Scalability

Sartopore® 2 XLG filter elements are available in a broad range of sizes and formats to provide linear scale-up from R&D to process scale.

Cost Saving

The use of the capsule design concept avoids investment in stainless steel filter housings and eliminates additional costs for cleaning of housings and cleaning validation.

Microbiological Retention

Sartopore® 2 XLG MidiCaps® are fully validated as sterilizing grade filters according to HIMA and ASTM F-838-05 quidelines.

Quality Control

Each individual element is tested for integrity by B.P. and Diffusion-Test prior to being released assuring absolute reliability.

Documentation

Sartopore[®] 2 XLG MidiCaps[®] are designed, developed and manufactured in accordance with an ISO 9001 certified Quality Management System. A Validation Guide is available for compliance with regulatory requirements.

Specifications

Prefilter Membrane Endfilter Membrane Support Fleece Core End Caps Capsule Housing O-Rings	PES, asymmetric PES, asymmetric Polypropylene Polypropylene Polypropylene Silicone
■ Filling Bell	Polycarbonate
	■ Endfilter Membrane ■ Support Fleece ■ Core ■ End Caps ■ Capsule Housing ■ O-Rings

Pore Size

 $0.35 \mu m + 0.2 \mu m$

Available Sizes Filtration Area

MidiCaps®

$0.065 \text{ m}^2 \mid 0.7 \text{ ft}^2$
$0.13 \text{ m}^2 \mid 1.4 \text{ ft}^2$
0.26 m ² 2.8 ft ²
0.52 m ² 5.6 ft ²

Available Connectors MidiCaps®

SS, SO, OO, FF, FO, HH (only size 7)

S: 11/2" Tri-Clamp (Sanitary)

0: 1/2" Single stepped hose barb

F: ³/₄" Tri-Clamp (Sanitary)

H: 1/4" Multiple stepped hose barb (with filling bell at the outlet)

Operating Parameters

par 58 psi at 20 °C (Capsules) par 29 psi at 80 °C
par 29 psi at 20 °C

Extractables

Sartopore® 2 XLG 0.2 μm rated MidiCaps® meet or exceed the requirements for WFI quality standards set by the current USP.

Regulatory Compliance

- Individually integrity tested
- Integrity test correlated to HIMA/ASTM F 838-05 Bacteria Challenge Test
- Non pyrogenic according to USP Bacterial Endotoxins
- Pass USP Plastic Class VI Test
- Non fiber releasing according to 21 CFR

Sterilization

Autoclaving: 134 °C, 2 bar, 30 min

Sterilization Cycles

Autoclaving: Min. 25

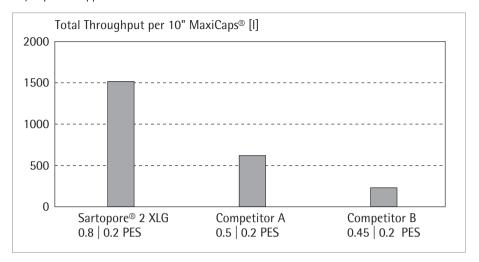
No In-Line Steam Sterilization

Technical References

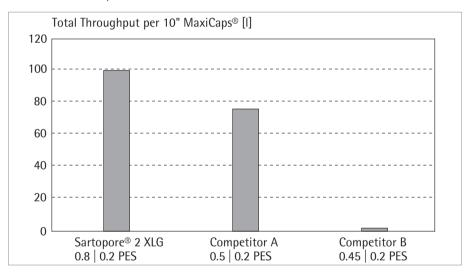
Validation Guide: SPK5772-e08121

85034-536-30

Soy Peptone Supplemented Cell Culture Media



Monoclonal Antibody Pool



Antibody Concentration: 47.5 mg/ml

Order Numbers

	Pore Size [μm]	Pack Size (pieces)	Test Pressure [bar psi]	Max. Diffusion [ml/min]	Min. Bubble Point [bar psi]
XLG MidiCaps®					
5445307G7**A	0.8 + 0.2	4	2.5 36	5	3.2 46
5445307G8**A	0.8 + 0.2	4	2.5 36	6	3.2 46
5445307G9**A	0.8 + 0.2	4	2.5 36	9	3.2 46
5445307G0**V	0.8 + 0.2	2	2.5 36	18	3.2 46
XLG Capsule Size 4					
5441307G4**B	0.8 + 0.2	5	2.5 36	1.1	3.2 46

MidiCaps® for the Particle Removing Filtration or Prefiltration of 100 Liters and More

Each of these ready-to-connect units contains a multi-step combination of filters for effective and economical particle removal. These filters are either used alone or as a prefilter in combination with a Sartobran® P or Sartofluor® MidiCaps®. There is a choice of four different types, differing only in the filters they contain. All other parts are the same and made of polypropylene.

Sartopure® PP2 MidiCaps®

Depth-type filters containing progressively finer polypropylene fleeces for the retention of particles by fractionated depth filtration. Six retention efficiencies of 20, 8, 5, 3,1.2 and 0.65 µm. Major applications: particle-removing filtration of deionized water, pharmaceutical solutions, reagents, chemicals, acids, solvents, air and other gases.

Sartopure® GF Plus MidiCaps®

Sartopure® GF Plus MidiCaps® feature highly charged glass fiber layers and polypropylen fleeces for effective clarification of fluids streams based on the combination of adsoptive and mechanical retention. The 3-dimensional filter matrix assures highest total thoughputs and effective clarification. Two retention efficiencies of 1.2 and 0.65 µm.

Major applications: prefiltration and clarification of biological liquids of relatively high colloid content (such as sera) and particle removal out of biological liquids like cell culture media and fermentation broths.

Sartoclean® CA MidiCaps®

Available with 3.0 on 0.8 µm and 0.8 on 0.65 µm cellulose acetate double membrane for the retention of particles and larger microorganisms by fractionated membrane filtration, and as single layer capsules with a pore size of 0.2 and 0.45 µm.

Major application: prefiltration in combination with a subsequent Sartobran® P MidiCaps® for higher filterable volumes in the sterile filtration of serum with minimal adsorption.

Sartoclean® GF MidiCaps®

Two types, like Sartoclean® CA MidiCaps®, but additionally with a glass fiber prefilter for the retention of particles, larger microorganisms and colloids, using a combination of depth filtration and fractionated membrane filtration.

Major applications: prefiltration of biological liquids with relatively high colloid content. Clarification of turbid solutions.



Specifications for Sartopure® PP2 and Sartoclean® MidiCaps®

Biosafety	All materials pass the USP Plastics-Class VI-Test.
Filter area	0.05, 0.1, 0.2 or 0.45 m², as listed under order numbers.



Type 00, with hose nipple inlet and outlet



Type SS, with sanitary flange inlet and outlet



Type SO, with sanitary flange inlet and hose nipple outlet

Order Numbers for Sartopure® PP2 MidiCaps® and Sartopure® GF Plus MidiCaps®

Sartopure® PP2 Depth Filter MidiCaps®

Type OO, with 1/2" Single Stepped Hose Barb

5595305P7-00-A	0.65 μm, 0.05 m ² , pack of 4
5595305P8-00-A	0.65 μm, 0.1 m ² , pack of 4
5595305P9-00-A	0.65 μm, 0.2 m ² , pack of 4
5595305P0-00-V	0.65 μm, 0.45 m ² , pack of 2
5595303P7-00-A	1.2 μm, 0.05 m ² , pack of 4
5595303P8-00-A	1.2 μm, 0.1 m ² , pack of 4
5595303P9-00-A	1.2 μm, 0.2 m ² , pack of 4
5595303P0-00-V	1.2 μm, 0.45 m ² , pack of 2
5595302P7-00-A	3 μm, 0.05 m², pack of 4
5595302P8-00-A	3 μm, 0.1 m ² , pack of 4
5595302P9-00-A	3 μm, 0.2 m ² , pack of 4
5595302P0-00-V	3 μm, 0.45 m², pack of 2
5595342P7-00-A	5 μm, 0.05 m², pack of 4
5595342P8-00-A	5 μm, 0.1 m ² , pack of 4
5595342P9-00-A	5 μm, 0.2 m ² , pack of 4
5595342P0-00-V	5 μm, 0.45 m², pack of 2

Type SS, with 11/2" Sanitary Flange Inlet and Outlet

5595305P7-SS-A	0.65 μm, 0.05 m ² , pack of 4
5595305P8-SS-A	$0.65 \mu m$, $0.1 m^2$, pack of 4
5595305P9-SS-A	0.65 µm, 0.2 m ² , pack of 4
5595305P0-SS-V	0.65 μm, 0.45 m ² , pack of 2
5595303P7-SS-A	1.2 μm, 0.05 m ² , pack of 4
5595303P8-SS-A	1.2 μm, 0.1 m ² , pack of 4
5595303P9-SS-A	1.2 μm, 0.2 m ² , pack of 4
5595303P0-SS-V	1.2 μm, 0.45 m², pack of 2

Type SO, with $1\frac{1}{2}$ " Sanitary Flange Inlet and $\frac{1}{2}$ " Single Stepped Hose Barb Outlet

5595303P7-SO-A	1.2 μm, 0.05 m ² , pack of 4
5595303P8-S0-A	1.2 μm, 0.1 m², pack of 4
5595303P9-SO-A	1.2 μm, 0.2 m ² , pack of 4
5595303P0-S0-V	1.2 μm, 0.45 m ² , pack of 2

Sartopure® GF Plus Depth Filter MidiCaps®

Type OO, with 1/2" Single Stepped Hose Barb

5555305P7-00-A	0.65 μm, 0.05 m ² , pack of 4
5555305P8-00-A	0.65 μm, 0.1 m ² , pack of 4
5555305P9-00-A	0.65 μm, 0.2 m ² , pack of 4
5555305P0-00-V	0.65 μm, 0.45 m ² , pack of 2
5555303P7-00-A	1.2 μ m, 0.05 m^2 , pack of 4
5555303P8-00-A	1.2 μ m, 0.1 m ² , pack of 4
5555303P9-00-A	1.2 μ m, 0.2 m^2 , pack of 4
5555303P0-00-V	1.2 μ m, 0.45 m ² , pack of 2

Type SS, with 11/2" Sanitary Flange Inlet and Outlet

5555305P7-SS-A	0.65 μm, 0.05 m ² , pack of 4
5555305P8-SS-A	0.65 μm, 0.1 m², pack of 4
5555305P9-SS-A	0.65 μm, 0.2 m ² , pack of 4
5555305P0-SS-V	0.65 μm, 0.45 m ² , pack of 2
5555303P7-SS-A	1.2 μm, 0.05 m ² , pack of 4
5555303P8-SS-A	1.2 μm, 0.1 m², pack of 4
5555303P9-SS-A	1.2 μ m, 0.2 m^2 , pack of 4
5555303P0-SS-V	1.2 μm, 0.45 m ² , pack of 2

Type SO, with 11/2" Sanitary Flange Inlet and 1/2" Single Stepped Hose Barb Outlet

5555305P7-SO-A	0.65 μm, 0.05 m ² , pack of 4
5555305P8-SO-A	0.65 μm, 0.1 m ² , pack of 4
5555305P9-SO-A	0.65 μm, 0.2 m ² , pack of 4
5555305P0-SO-V	0.65 μm, 0.45 m ² , pack of 2
5555303P7-SO-A	1.2 μm, 0.05 m ² , pack of 4
5555303P8-SO-A	1.2 μ m, 0.1 m ² , pack of 4
5555303P9-SO-A	1.2 μm, 0.2 m ² , pack of 4
5555303P0-SO-V	1.2 μm, 0.45 m ² , pack of 2

Order Numbers for Sartopure® CA MidiCaps® and Sartoclean® GF MidiCaps®

Sartoclean® CA MidiCaps®

Type OO, with 1/2" Single Stepped Hose Barb

0.2 μm, 0.05 m ² , pack of 4
0.2 μm, 0.1 m ² , pack of 4
0.2 μm, 0.2 m ² , pack of 4
0.2 μm, 0.45 m ² , pack of 2
0.45 μm, 0.05 m ² , pack of 4
0.45 μm, 0.1 m ² , pack of 4
0.45 μm, 0.2 m ² , pack of 4
0.45 μm, 0.45 m ² , pack of 2
0.8 0.65 μm, 0.05 m ² , pack of 4
0.8 0.65 μm, 0.1 m ² , pack of 4
0.8 0.65 μm, 0.2 m ² , pack of 4
0.8 0.65 μm, 0.45 m ² , pack of 2
3.0 0.8 μm, 0.05 m ² , pack of 4
3.0 0.8 μm, 0.1 m ² , pack of 4
3.0 0.8 μm, 0.2 m ² , pack of 4
3.0 0.8 μm, 0.45 m ² , pack of 2

Type SS, with 11/2" Sanitary Flange Inlet and Outlet

The set, the set of th	
5625307A7-SS-A	0.2 μm, 0.05 m ² , pack of 4
5625307A8-SS-A	0.2 μm, 0.1 m ² , pack of 4
5625307A9-SS-A	0.2 μm, 0.2 m ² , pack of 4
5625307A0-SS-V	0.2 μm, 0.45 m ² , pack of 2
5625306A7-SS-A	0.45 μm, 0.05 m ² , pack of 4
5625306A8-SS-A	0.45 μm, 0.1 m ² , pack of 4
5625306A9-SS-A	0.45 μm, 0.2 m ² , pack of 4
5625306A0-SS-V	0.45 μm, 0.45 m ² , pack of 2
5625305G7-SS-A	0.8 0.65 μm, 0.05 m ² , pack of 4
5625305G8-SS-A	0.8 0.65 μm, 0.1 m ² , pack of 4
5625305G9-SS-A	0.8 0.65 μm, 0.2 m ² , pack of 4
5625305G0-SS-V	0.8 0.65 μm, 0.45 m ² , pack of 2
5625304E7-SS-A	3.0 0.8 μm, 0.05 m ² , pack of 4
5625304E8-SS-A	$3.0 0.8 \mu m, 0.1 m^2$, pack of 4
5625304E9-SS-A	3.0 0.8 μm, 0.2 m ² , pack of 4
5625304E0-SS-V	3.0 0.8 μm, 0.45 m ² , pack of 2



Type 00, with hose nipple inlet and outlet



Type SS, with sanitary flange inlet and outlet



Type SO, with sanitary flange inlet and hose nipple outlet



Type 00, with hose nipple inlet and outlet



Type SS, with sanitary flange inlet and outlet



Type SO, with sanitary flange inlet and hose nipple outlet

Type SO, with 11/2" sanitary flange inlet and 1/2" single stepped hose barb outlet

5625307A7-SO-A	0.2 μm, 0.05 m ² , pack of 4
5625307A8-SO-A	0.2 μm, 0.1 m ² , pack of 4
5625307A9-SO-A	0.2 μm, 0.2 m ² , pack of 4
5625307A0-SO-V	0.2 um, 0.45 m ² , pack of 2
5625306A7-SO-A	0.45 μm, 0.05 m ² , pack of 4
5625306A8-SO-A	$0.45 \mu m$, $0.1 m^2$, pack of 4
5625306A9-SO-A	0.45 μm, 0.2 m ² , pack of 4
5625306A0-SO-V	0.45 μm, 0.45 m ² , pack of 2
5625305G7-SO-A	0.8/0.65 μm, 0.05 m ² , pack of 4
5625305G8-SO-A	0.8/0.65 μm, 0.1 m ² , pack of 4
5625305G9-SO-A	0.8/0.65 μm, 0.2 m ² , pack of 4
5625305G0-SO-V	0.8/0.65 μm, 0.45 m ² , pack of 2
5625304E7-SO-A	3.0/0.8 μm, 0.05 m ² , pack of 4
5625304E8-SO-A	3.0/0.8 µm, 0.1 m ² , pack of 4
5625304E9-SO-A	3.0/0.8 µm, 0.2 m ² , pack of 4
5625304E0-SO-V	3.0/0.8 µm, 0.45 m ² , pack of 2

Sartoclean® GF MidiCaps®

Type 00, with 1/2" single stepped hose barb

5605305G7-00-A	0.8/0.65 μm, 0.05 m ² , pack of 4
5605305G8-00-A	0.8/0.65 μm, 0.1 m ² , pack of 4
5605305G9-00-A	0.8/0.65 μm, 0.2 m ² , pack of 4
5605305G0-00-V	0.8/0.65μm, 0.45 m ² , pack of 2
5605304E7-00-A	3.0/0.8 μm, 0.05 m ² , pack of 4
5605304E8-00-A	3.0/0.8 µm, 0.1 m ² , pack of 4
5605304E9-00-A	3.0/0.8 μm, 0.2 m ² , pack of 4
5605304E0-00-V	3.0/0.8 μm, 0.45 m ² , pack of 2

Type SS, with 11/2" sanitary flange inlet and outlet

5605305G7-SS-A	0.8/0.65 μm, 0.05 m ² , pack of 4
5605305G8-SS-A	0.8/0.65 μm, 0.1 m ² , pack of 4
5605305G9-SS-A	0.8/0.65 μm, 0.2 m ² , pack of 4
5605305G0-SS-V	0.8/0.65 μm, 0.45 m ² , pack of 2
5605304E7-SS-A	3.0/0.8 µm, 0.05 m ² , pack of 4
5605304E8-SS-A	3.0/0.8 µm, 0.1 m ² , pack of 4
5605304E9-SS-A	3.0/0.8 μm, 0.2 m ² , pack of 4
5605304E0-SS-V	3.0/0.8 µm, 0.45 m ² , pack of 2

Type SO, with $1\frac{1}{2}$ " sanitary flange inlet and $\frac{1}{2}$ " single stepped hose barb outlet

5605305G7-S0-A	0.8/0.65 μm, 0.05 m², pack of 4
5605305G8-SO-A	0.8/0.65 μm, 0.1 m ² , pack of 4
5605305G9-SO-A	0.8/0.65 μm, 0.2 m ² , pack of 4
5605305G0-SO-V	0.8/0.65 μm, 0.45 m ² , pack of 2
5605304E7-SO-A	$3.0/0.8 \mu m$, $0.05 m^2$, pack of 4
5605304E8-SO-A	3.0/0.8 μm, 0.1 m ² , pack of 4
5605304E9-SO-A	3.0/0.8 μm, 0.2 m ² , pack of 4
5605304E0-SO-V	$3.0/0.8 \mu m$, $0.45 m^2$, pack of 2

Easy to Handle, Ready-to-connect Complete Units for the Wash Water Filtration in Hospitals

It is a well-known fact that many infections occuring in hospitals are caused by tap water used for the patients' personal hygiene (e.g. washing, showering) or to clean instruments (e.g. rinsing of endoscopes). For hospital areas where high standards of hygiene are required, sterilizing filtration of drinking and service water at the point of use is recommended.

The successful use of Sartorius Capsules in actual day-to-day use is well documented by reports of hygiene specialists. The capsules are re-usable, complete units without expensive stainless steel housings. The compact form of the units with smooth external surfaces meet hygiene requirements. They are light in weight and therefore very convenient for the user, as the snap-on connectors enable an easy and rapid installation on taps or directly in front of shower heads. The double-layered membranes are validated for sterilizing filtration, and have bacteria retention ratings that exceed standard requirements to ensure a high margin of safety.







Specifications

Biosafety	All components pass the USP Plastics-Class VI-Test.		
Bubble point	With water, min. value 3.2 bar 320 kPa 46 psi		
Flow rate	For water at ⊠p = 3 bar 300 kPa 43.5 psi, ca. 12 l/min		
Final pressure	Max. ⊠p = 4 bar 400 kPa 59 psi at 20 °C, 2 bar 200 kPa 29 psi at 80 °C		
Filtration area	0.1 m² (size 8) 0.05 m² (size 7)		
Materials	Cellulose acetate membrane filter (double-layered, 0.45 µm on 0.2 µm pore size), polypropylene support and housing.		
Sterilization	By autoclaving (121 °C, 1 bar, 30 min or 134 °C, 2 bar, 15 min).		



Order Numbers for Wash Water Capsules

5 capsules in a pack, sterile, individually packed

Inlet: 6 mm quick connect coupling; outlet: integrated PP-showerhead
Inlet: 6 mm quick connect coupling; outlet: hose barb
Inlet: 8 mm quick connect coupling; outlet: integrated PP-showerhead
Inlet: 8 mm quick connect coupling; outlet: hose barb
Inlet: 8 mm quick connect coupling; outlet: G½ male thread for installation of a separate autoclavable showerhead
Inlet: 6 mm quick connect coupling; outlet: integrated PP-showerhead
Inlet: 6 mm quick connect coupling; outlet: hose barb
Inlet: 8 mm quick connect coupling; outlet: integrated PP-showerhead
Inlet: 8 mm quick connect coupling; outlet: hose barb
Inlet: 8 mm quick connect coupling; outlet: G½ male thread for installation of a separate autoclavable showerhead

Accessories

Couplings	17712 17713	8 mm quick-connect coupling without water stop 8 mm quick-connect coupling with water stop	
Separate showerhead	17771	Autoclavable showerhead G½ female thread	
Adapters to attach the quick-connect couplings to taps or fittings of different thread sizes	17747 17748 17749 17750 17766	G ³ / ₈ -female thread G ¹ / ₂ -female thread M 22 f 1-female thread G 1-female thread M 24 f 1 male thread	
Integrity testing	1629605 17751	Fully automated integrity test unit Sartocheck Junior Adapter Sartocheck 8 mm quick-connect coupling	

Special brochure available on request. Order no. SL-1503-e

Mini Filter Cartridges for the Particle-removing Filtration or Prefiltration of 100 Liters and More

Each of these mini cartridges contains a series of filters with increasing fineness for effective and economical particle removal, either as an independent filter or as a prefilter in combination with a Sartobran® P or Sartofluor® mini cartridge. The four different types differ only in the filter combinations. All other parts are the same, made of polypropylene (support framing) or silicone (sealing ring).

Sartopure® PP2 Mini Cartridges

They contain polypropylene fleeces of increasing fineness for fractionated depth filtration. Retention efficiency: 20 µm, 8 µm, 5 µm, 3 µm, 1.2 µm and 0.65 µm. Main applications: particle-removing filtration of deionized water, pharmaceutical solutions, chemicals and solvents and other gases.


Sartoclean® CA Mini Cartridges

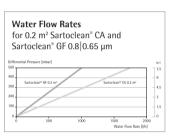
Available with 3.0 µm/0.8 µm and 0.8 µm/0.65 µm cellulose acetate double membranes, for the retention of particles and larger microorganisms by means of fractionated membrane filtration, as well as simple membrane mini cartridge with 0.2 and 0.45 µm pore sizes. Main application: prefiltration in combination with a subsequent Sartobran® P mini cartridge (e.g. for larger filterable volumes in the sterile filtration of serum) with minimal adsorption.

Sartoclean® GF Mini Cartridges

Same as Sartoclean® CA mini cartridges, but complemented by a glass fiber prefilter for the retention of particles, larger microorganisms and colloids using the combination of depth and fractionated membrane filtration. Main applications: prefiltration of biological liquids with a relatively high colloid content and clarification of turbid solutions.







Specifications for Sartopure® and Sartoclean® Mini Cartridges

•	-	5		
Connectors		Inner silicone O-ring and bayonet lock (twist lock) for safe hold on the base (also refer to descriptions on page 113 and page 115)		
Flow rate*	/ 1	Sartoclean® CA 41 l/min. (0.8 μm), 32 l/min. (0.65 μm)		
Filter area	0.05 m ² , 0.1 m ² , 0.2 m	0.05 m², 0.1 m², 0.2 m² or 0.3 m², as listed under order numbers		
Filter materials	Sartoclean® CA, Cellu	Sartopure® PP 2, Polypropylene filter Sartoclean® CA, Cellulose acetate membranes Sartoclean® GF, Glass fiber prefilter, cellulose acetate membranes		

Order numbers see next page.

^{*} See also diagram on the left

Order Numbers for Sartopure® and Sartoclean® Mini Cartridges*

Sartopure® PP2 Depth Filter Mini Cartridges

5591505P7-B	0.65 μm, 0.05 m², pack of 5
5591505P8-B	0.65 μm, 0.1 m², pack of 5
5591505P9-B	0.65 μm, 0.2 m², pack of 5
5591503P9-B	1.2 μm, 0.2 m², pack of 5
5591502P9-B	3 μm, 0.2 m², pack of 5
5591542P9-B	5 μm, 0.2 m², pack of 5
5591501P9-B	8 μm, 0.2 m², pack of 5
5591520P9-B	20 μm, 0.2 m², pack of 5

Sartoclean® CA Membrane Filter Mini Cartridges

5621507A9-B	0.2 μm, 0.2 m², pack of 5
5621506A9-B	0.45 μm, 0.2 m², pack of 5
5621505G9-B	0.8 0.65 μm, 0.2 m², pack of 5
5621504E9-B	3.0 0.8 μm, 0.2 m², pack of 5

Sartoclean® GF Membrane Filter Mini Cartridges

5601505G9-B	0.8 0.65 μm, 0.2 m², pack of 5
5601504E9-B	3.0 0.8 μm, 0.2 m ² , pack of 5

^{*} Special brochure available on request. Order no. S--0024-e

Sartoclear® P Depth Filter Capsules for Bench Scale Trials

Description

Sartoclear® P Caps are especially developed to serve small scale volumes in cell harvest and clarification applications. The product features encapsulated cellulose based depth filter media with highest dirt holding capacity. Sartoclear® P Caps are being manufactured using the advantage of the unique and closed SartoScale system.

Applications

Sartoclear® P Caps are being used as Singleuse capsules for bench scale trials, scale up trials and small scale manufacturing.

Filter Area

Each Sartoclear® P Cap contains an effective filter area of 25 cm².

Product Benefits

Sartoclear® P Caps are completely disposable capsules. This technology provides highest flexibility for disposable small scale manufacturing and scale up work. Sartoclear® P Caps can be simply and directly connected to the downstream processing line or disposable bags. The integrated teflon vent valve features unique venting procedure and eliminates contamination of the laboratory environment.

Flexibility

Sartoclear® P Caps can be used for small volume processing from 50 ml up to 1.000 ml.

Sterilization

1 cycle of wet autoclaving 121 °C at 1 bar for 30 min Sartoclear® P Caps may not be in line steam sterilized!

Extractables

The depth filter media of Sartoclear® P meets the requirements for WFI quality standards set by the USP 26.

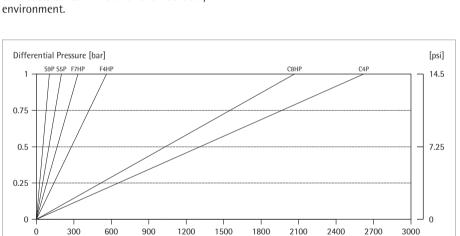
- Non pyrogenic according to USP Bacterial Endotoxins after a flush of 50 I/m² WFI
- LAL level < 0.125 UE/ml
- Pass USP Plastic Class VI Test

Metal Extractables

(Please see validation guide of Sartoclear® P Depth Filter Module.)

Non fiber releasing according 21 CFR.





Water Flow Rate [ml/Capsule × min]

Specifications

Materials	Depth Filter Media:	Cellulosic depth filter media with inorganic filter aids	
	Core:	Polypropylene	

Capsule Housing: Polypropylene

Grade	Nominal Retention [µm]	Thickness [mm]	Weight [kg/m²]	Ash Content [%]	Water Flow [I/m²/min]
C4-P	8	4.1	0.93	20	1,250
C8HP	4	4.1	1.08	35	700
F4HP	1.5	4.1	1.26	45	205
F7HP	1.0	4.0	1.42	50	100
S5-P	0.3	4.0	1.55	50	70
S9-P	0.1	4.0	1.64	48	42

Filtration area		25 cm ²
Operating	Max. allowable system pressure:	5.5 bar 80 psi at 20 °C
parameters	Max. allowable pressure differential:	2.0 bar 29 psi
	Max allowable back pressure:	0.03 har 0.4 nsi

Technical References

Directions for use: 85030-521-62

Ordering Information

All Sartoclear® P Caps do have 3" Triclamp connectors at the in- and outlet.

Order No.	Grade	Description	Qty.
293C4-P13ACFFM	C4HP	Single Layer 25 cm ² Cap, Cell Harvest	3
293C8HP13ACFFM	C8HP	Single Layer 25 cm ² Cap, Cell Harvest	3
293F4HP13ACFFM	F4HP	Single Layer 25 cm ² Cap, Clarification	3
293F7HP13ACFFM	F7HP	Single Layer 25 cm ² Cap, Clarification	3
293S5-P13ACFFM	S5P	Single Layer 25 cm ² Cap, Bioburden reduction	3
293S9-P13ACFFM	S9P	Single Layer 25 cm ² Cap, Bioburden reduction	3
295PB1P13ACFFM	PB1	Post Bioreactor 1, Multilayer 25 cm ² Cap	3
295PB2P13ACFFM	PB2	Post Bioreactor 2, Multilayer 25 cm ² Cap	3
295PC1P13ACFFM	PC1	Post Centrifuge 1, Multilayer 25 cm ² Cap	3
295PC2P13ACFFM	PC2	Post Centrifuge 2, Multilayer 25 cm ² Cap	3

Low-cost Polycarbonate Holder for the Filtration of Liter Volumes of Aqueous Solutions

This holder is made of stable, autoclavable polycarbonate. This practical holder is suitable for many simple laboratory filtrations. It can be connected to a peristaltic pump or a pressure container. The bell-shaped base protects the filtrate from repeated contamination while flowing in a receiver.

The holder is charakterized by an excellent resistance to pressure and density setting by simply hand-tightening. The transparent top part allows the visual control of the correct fit of the O-ring.

The hose nipples can be replaced by luer connectors to use it as a large area syringe filter holder.



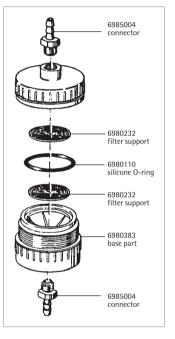
Specifications for the 50 mm Polycarbonate Filter Holder

- premieutions for the or min ronyeuroe	
Chemical compatibility	As for polycarbonate, polypropylene and silicone
Flow rate	For water at ⊠p = 1 bar 100 kPa 14.5 psi, 150 ml/min with 0.2 μm, 320 ml/min with 0.45 μm pore size
Filtration area	12.5 cm ²
Weight	83 g
Threads for connectors	M 12 f 1 female thread
Materials	Polycarbonate top part, base part and hose nipple. Polypropylene filter support. Silicone O-ring (40 f 5 mm).
Max. operating pressure	7 bar 700 kPa 101.5 psi
Suitable membrane filter diameter	50 mm (prefilter, 40 mm)
Sterilization	By autoclaving at 121 °C The material withstands repeated cycles, provided aggressive cleaning agents are completely washed off and that the boiler water does not contain anti-corrosive or anti-scaling additives.



Order Number for the 50 mm Polycarbonate Filter Holder

16508B Polycarbonate in-line pressure filter holder, for 50 mm membrane filter, pack of 5.

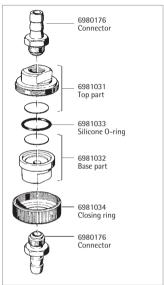


25 mm Stainless Steel Filter Holder for In-line Filtration



The 25 mm Filter Holder

The G¹/4 connection threads with density barrel, guaranteed leak-proof sealing of the hose nipple and the holder without sealing rings. Other connectors, available as accessories, fit the holder onto reducing valves or pumps with G¹/4 female thread (Order no. 01030) or G³/8 female thread (01029) or onto pressure tanks with G³/8 male thread (00177).



Specifications

16251

3 cm ² For air at ⊠p = 1 bar 14.5 psi:
For air at $\boxtimes n = 1$ bar 14.5 psi:
0.5 l/min with 0.2 μm, 1.0 l/min with 0.45 μm pore size
ca. 170 g
Stainless steel, except silicone O-ring (21 f 2 mm) and aluminium closing ring
5 bar 500 kPa 72.5 psi
25 mm, type 118
By autoclaving (max. 134 °C) or by dry heat (max. 180 °C).

Stainless steel holder for 25 mm † membrane filter.

Replacement parts are shown in the diagram.



47 mm Stainless Steel Filter Holder for In-line Filtration

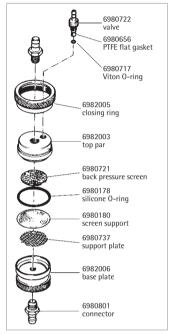
The 47 mm Filter Holder

Tolerates pressure of up to 20 bar. The inletside valve is convenient for the intermittent run-off of waste water. Other connectors, available as accessories, fit the holder onto reducing valves or pumps with $G^3/_8$ female thread (Order no. 17089) or onto pressure tanks with $G^3/_8$ male thread (17069) or on taps with $G^3/_8$ male thread (17068).



Specifications

Hose nipples DN10
M12 f 1
13 cm ²
For air at ⊠p = 0.3 bar 4.35 psi: 0.5 l/min with 0.2 μm, 1.0 l/min with 0.45 μm pore size
ca. 490 g
Stainless steel, except silicone O-ring (42 f 3 mm), PTFE and Viton valve seals
20 bar 2,000 kPa 290 psi
47 mm, type 118
By autoclaving (max. 134 °C) or by dry heat (max. 180 °C).



Order Number

16254 Stainless steel holder for 47 mm ‡ membrane filter

Replacement parts are shown in the diagram.

Chemical-resistant PTFE Holders for the Filtration of Aggressive Liquids



47 mm Holder with 200 ml Capacity

The holder hinders the release trace elements into the filtrate and is resistant to almost all chemicals. The Viton O-ring in the top part allows easy hand tightening, but can be replaced by a PTFE O-ring, Order no. 17039). The 6 mm outlet nipple is an integral part of the base, the 10 mm inlet hose nipple can be replaced by a $G^3/8$ connector 17051.

Specifications for the 47 mm, 200 ml PTFE Filter Holder

Chemical compatibility	As for PTFE and Viton
Flow rate	For water at ⊠p = 1 bar 100 kPa 14.5 psi, 170 ml/min with 0.2 μm, 500 ml/min with 0.45 μm, 1.4 l/min with 0.8 μm pore size
Filtration area	12.5 cm ²
Thread for inlet connector	M 14 f 1.5 male thread
Materials	Top part, barrel, base part, corrugated iron, hose nipples and filter support with 40 f 3.5 mm PTFE O-ring. Aluminium locking rings. 39 f 3.5 mm Viton O-ring (top part)
Max. operating pressure	5 bar 500 kPa 72.5 psi
Suitable membrane filter diameter	47 mm
Sterilization	By autoclaving (max 134 °C) or by dry heat (180 °C)

Order Number for the 47 mm, 200 ml PTFE Filter Holder

16579	PTFE pressure filter holder, 47 mm,
	with 200 ml capacity.

Replacement Parts

6985000	PTFE O-ring
6985002	Connector
6985001	Filter support
6985011	Viton O-ring

142 mm In-line PTFE Holder

This filter holder is made completely of PTFE. It is clamped between the two metal plates of the holding frame. An alternative inlet connector for the 13 mm hose nipple is the $G^3/8$ connector (Order no. 17105).



Specifications for the 142 mm PTFE Pressure Filter Holder

Chemical compatibility	As for PTFE
Flow rate	With 0.2 μ m membrane filter at $\boxtimes p = 0.5 \text{ bar} 50 \text{ kPa} 7.25 \text{ psi}$, 1 l/min for water, 1.6 l/min for ethanol
Filtration area	130 cm ²
Weight	6 kg
Materials	Top part, base, back pressure screen, filter support with 131 <i>f</i> 4 mm O-ring, vent valve and PTFE hose nipples. Chromium plated holding frame plates. Aluminium legs
Max. operating pressure	5 bar 500 kPa 72.5 psi
Suitable membrane filter diameter	142 mm (prefilter, 130 mm)
Sterilization	By autoclaving (max 134 °C) or by dry heat (180 °C)

Order Number for the 142 mm PTFE Pressure Filter Holder

16540	In-line 142 mm PTFE pressure filter holder
-------	--

Replacement Parts

6980700 Back pressure screen 6980705 PTFE O-ring 6980706 Connector 6980701 Filter support 6980712 Screw for clamp 6980703 Base part 6980713 Aluminium legs 6980704 Vent valve 6985010 Clamp	-		
6980706 Connector 6980701 Filter support 6980712 Screw for clamp 6980703 Base part 6980713 Aluminium legs 6980704 Vent valve	6980700	Back pressure screen	
6980701 Filter support 6980712 Screw for clamp 6980703 Base part 6980713 Aluminium legs 6980704 Vent valve	6980705	PTFE O-ring	
6980712 Screw for clamp 6980703 Base part 6980713 Aluminium legs 6980704 Vent valve	6980706	Connector	
6980703 Base part 6980713 Aluminium legs 6980704 Vent valve	6980701	Filter support	
6980713 Aluminium legs 6980704 Vent valve	6980712	Screw for clamp	
6980704 Vent valve	6980703	Base part	
	6980713	Aluminium legs	
6985010 Clamp	6980704	Vent valve	
	6985010	Clamp	

Stainless Steel Holder with 200 ml Capacity, for the Filtration of up to 5 Liter Volumes



A practical holder for many laboratory filtrations. It can be attached to a tripod with the help of a steel rod which can be screwed in. The hose nipple is screwed into the side of the top part, leaving room for a large filling opening. This makes pouring in the sample easier, and the sample can be refilled without removing the tube connection to the pressure source. Leak-proof sealing is achieved by hand-tightening the closing ring.

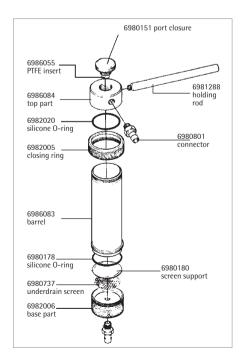
For the filtration of small volumes (up to about 200 ml of soil samples or viscous liquids, such as oils), the holder is connected directly to a pressure source.

For the filtration of up to 5 liter volumes of relatively easily filterable liquids (e.g. buffer solutions, solutions for cell counters and tissue culture solutions), it is used in combination with a pressure tank.



Specifications for the 47 mm, 200 ml Stainless Steel Pressure Holder

Chemical compatibility	As for stainless steel, PTFE and silicone. If required, the silicone O-ring in the filter support can be replaced by a Viton O-ring 00179 or a PTFE O-ring 17038 (reduces the max. operating pressure to 4 bar 58 psi!); the silicone O-ring in the top part can be replaced by a Viton O-ring 17145.
Flow rate	For water at $\boxtimes p = 1$ bar $ 100 \text{ kPa} 14.5 \text{ psi}$, 200 ml/min with 0.2 μ m, 600 ml/min with 0.45 μ m, 1.3 l/min with 0.8 μ m pore size.
Filtration area	13 cm ²
Weight	960 g
Threads for the connectors	M 12 f 1 female threads
Materials	Top part, barrel, base part, corrugated iron, closing ring, closure cap, back pressure screen and stainless steel hose nipples 1.4401 (AISI 316). PTFE-coated stainless steel filter support. Silicone O-rings, 41 f 2 mm (top part) and 42 f 3 mm (filter support). PTFE-sealing (cap).
Max. operating pressure	10 bar 1,000 kPa 145 psi
Suitable membrane filter diameter	47 mm (prefilter, 42 mm)
Sterilization	By autoclaving (max 134 °C) or by dry heat (180 °C).



Order Number for the 47 mm, 200 ml Stainless Steel Pressure Holder

16249 Stainless steel pressure holder for 47 mm membrane filter, with 200 ml capacity.

Stainless Steel Holder with 2 Liter Capacity, for Sample Preparation and Sterile Filtration of Serum

This device is perfectly suited for the removal of insoluble components from samples for the determination of the particular constituents of sludge that can be eluted with water. Due to the 2 liter capacity, the total sample volume can be filled in with a large filling port, allowing simple pouring of the liquid. The pressure filtration avoids the loss of volatile components. The filter are 130 cm², which guarantees short filtration times.

The holder is also used for the sterile filtration of difficult-to-filter liquids, such as serum. Up to three membrane filters with progessively finer pore sizes in direction of the filtration are installed into the holder. The fractionated retention of suspended material enlarges the filterable volume. The swing-out locking clamps ensure firm sealing simply by hand-tightening.



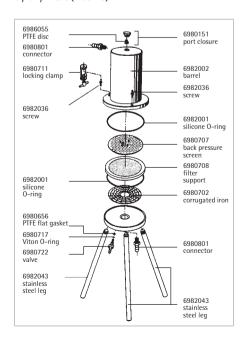
Specifications for the 142 mm, 2000 ml Stainless Steel Pressure Holder

Specifications for the 142 mm, 2000 m	1 Stanness Steel 1 ressure flolder
Chemical compatibility	As for stainless steel, PTFE, silicone and Viton. If required, the silicone O-rings can be replaced by EPDM O-rings (order no. 6982071), Viton O-rings (6982070) or PTFE O-rings (6982072, reduce the max. operating pressure to 4 bar, 58 psi), and the Viton valve O-rings by EPDM O-rings (6985184) or silicone O-rings (6985183).
Flow rate	For water at $\boxtimes p = 1$ bar $ 100$ kPa $ 14.5$ psi, 2 l/min with 0.2 μ m, 4.5 l/min with 0.45 μ m, 11 l/min with 0.8 μ m pore size
Filtration area	130 cm ²
Weight	12 kg 26.5 lbs
Threads for connectors	M 12 f 1 female threads
Materials	Top part, base, corrugated iron, locking clamps, legs, locking cap and valve body made of stainless steel 1.4401 (AISI 316). PTFE-coated stainless steel filter support and back pressure screen. Silicone O-rings (130 f 4 mm) in the top part and the filter support. Viton valve O-rings (3 f 1.5 mm). PTFE sealing (valve and cap).
Max. operating pressure	7 bar 700 kPa 101.5 psi
Suitable membrane filter diameter	142 mm (prefilter, 130 mm)
Sterilization	By autoclaving (max 134 °C) or



Order Number for the 142 mm, 2000 ml **Stainless Steel Pressure Holder**

16274 Stainless steel pressure filter holders for 142 mm membrane filter, with 2 liter capacity.





142 mm Stainless Steel Holder for the Filtration of up to about 50 Liter Volumes



This holder is very often used in laboratories for particle removal and for sterile filtration of several liters of volume. It has a stable construction and is easy to operate. The large filtration area of 130 cm² ensures high flow rate for the total filter volume. The supplied unscrewable hose nipples can be replaced by G^3/g connectors, if systems with particularly practical handling is required.

Chemical compatibility

The holder is designed for effective sterilization by autoclaving. The arrangement of the air venting valve in the top plate and the test valve in the base plate ensures the necessary vapour penetration. The back pressure screen has a smooth surface in order to avoid damages of the membrane filters, also when a glass fiber prefilter is used.

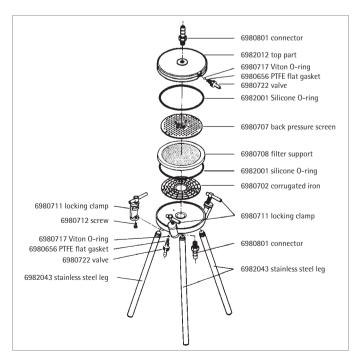
The swing-out locking clamps ensure a firm sealing simply by hand-tightening.

As for stainless steel, PTFE, silicone and Viton. If



Specifications for the 142 mm Holder with Hose Nipples

	required, the silicone O-rings can be replaced by EPDM O-rings (order no. 6982071), Viton O-rings (6982070) or PTFE O-rings (6982072, reduce the max. operating pressure to 4 bar 58 psi), and the Viton valve O-rings by EPDM O-rings (6985184) or silicone O-rings (6985183).
Flow rate	For water at ⊠p = 1 bar 100 kPa 14.5 psi, 2 l/min with 0.2 μm, 4,5 l/min with 0.45 μm, 11 l/min with 0.8 μm pore size.
Filtration area	130 cm ²
Weight	6 kg
Threads for connectors	M 12 f 1 female threads
Materials	Top part, base, corrugated iron, locking clamps, stainless steel legs and valve bodies 1.4401 (AISI 316). PTFE-coated stainless steel filter support and back pressure screen. Silicone O-rings (130 f 4 mm) in the top part and filter support. Viton valve O-rings (3 f 1.5 mm). PTFE flat gasket on valves.
Max. operating pressure	7 bar 700 kPa 101.5 psi
Suitable membrane filter diameter	142 mm (prefilter, 130 mm)
Sterilization	By autoclaving (max 134 °C) or by dry heat (180 °C).



Order Number for the 142 mm Holder with Hose Nipples

with most mippies	
16275	142 mm in-line stainless steel filter holder
16660	Laboratory tripod with special socket (100 cm, ca. 33 mm †)

GMP-complying 142 mm Stainless Steel Holder with Sanitary Flanges

The inlet and outlet connectors are sanitary flanges, which are integral parts of the top and bottom plates. They assist in making the holder easy to clean and simplify the in-line installation. A suitable clamp allows, with the legs removed, the adjustment of the outlet to any height.

The arrangement of the air venting valve in the top part and the sample removal test

valve in the base guarantees safe sterilization of the device with a mounted filter, either by autoclaving or by in-line vapour deposition. The swing-out clamps ensure leak-proof installation simply by hand-tightening. The back pressure screen is very easy to mount and has a smooth surface in order to avoid damages to the membrane filter when being autoclaved, even when no glass fiber prefilter is used.



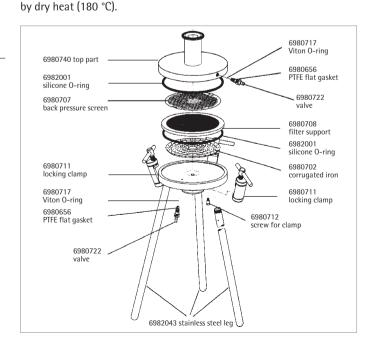
Specifications for the 142 mm Sanitary Flange Holder

Dimensions	Max. height 404 mm, width 231 mm (in height of the clamps) or 293 mm (at the end of the legs).
Chemical compatibility	As for stainless steel, PTFE, silicone and Viton. If required, the silicone O-rings can be replaced by EPDM O-rings (order no. 6982071), Viton O-rings (6982070) or PTFE O-rings (6982072, reduce the max. operating pressure to 4 bar 58 psi, and the Viton valve O-rings by EPDM O-rings (6985184) or silicone O-rings (6985183).
Flow rate	For water at $\boxtimes p = 1$ bar $ 100 \text{ kPa} 14.5 \text{ psi}$, 2 $ /\text{min with } 0.2 \mu\text{m}$, 4.5 $ /\text{min with } 0.45 \mu\text{m}$, 11 $ /\text{min with } 0.8 \mu\text{m}$ pore size.
Filtration area	130 cm ²
Weight	6 kg
Materials	Top part, base, corrugated iron, locking clamps, stainless steel legs and valve body 1.4401 (AISI 316). PTFE-coated stainless steel filter support and back pressure screen. Silicone O-rings (130 f 4 mm) in the top part and filter support. Viton valve O-rings (3 f 1.5 mm). PTFE flat gasket on valves.
Max. operating pressure	At 7 bar 700 kPa
Suitable membrane filter diameter	142 mm (prefilter, 130 mm)
Sterilization	By autoclaving (max 134 °C) or



Order Number for the 142 mm Sanitary Flange Holder

16276 142 mm stainless steel pressure filter holder for the in-line installation, GMP-complying, with sanitary flanges



GMP-complying 293 mm Stainless Steel Holder with Sanitary Flanges



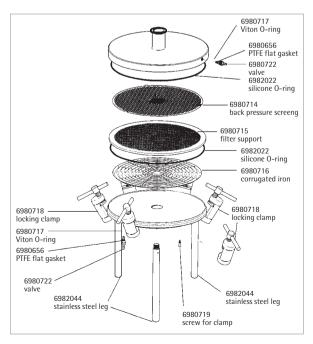
The construction of this holder is the same as that of the 142 mm holder described on page 93, except for the legs and the number of locking clamps. The three legs are made of stainless steel in order to avoid corrosion problems, as is sometimes the case with aluminium legs. They are shorter and screwed in vertically to give a very stable footing to the holder with a larger diameter. The swing-out mechanism of the locking clamps is very practical, as there are 6 clamps.

The holder offers the same advantages for the user as the 142 mm holder, however the filtration area is four times larger, correspondingly the flow rates are higher and the in-service life is longer. The filter support is designed for the maximum exploitation of the filter area and minimum flow resistance, as is confirmed by the steady increase of flow rates with increasing pore sizes (see diagram).



Specifications for the 293 mm Sanitary Flange Holder

Dimensions	Max. height 331 mm, width 416.5 mm
Chemical compatibility	As for stainless steel, PTFE, silicone and Viton. If required, the silicone O-rings can be replaced by EPDM O-rings (order no. 6982077), Viton O-rings (6982078) or PTFE O-rings (6982079, reduce the max. operating pressure to 4 bar 58 psi), and the Viton valve O-rings by EPDM O-rings (6985184) or silicone O-rings (6985183).
Flow rate	For water at $\boxtimes p = 1$ bar $ 100 \text{ kPa} 14.5 \text{ psi}$, 8 $ /\text{min with } 0.2 \mu\text{m}$, 14 $ /\text{min with } 0.45 \mu\text{m}$, 32 $ /\text{min with } 0.8 \mu\text{m}$ pore size.
Filtration area	560 cm ²
Weight	20 kg
Materials	Top part, base, corrugated iron, locking clamps, stainless steel legs and valve body 1.4401 (AISI 316). PTFE-coated stainless steel filter support and back pressure screen. Silicone O-rings (280 f 4 mm) in the top part and filter support. Viton valve O-rings (3 f 1.5 mm). PTFE valve flat gasket
Max. operating pressure	5 bar 500 kPa
Suitable membrane filter diameter	293 mm (prefilter, 279 mm)
Sterilization	By autoclaving (max 134 °C) or by dry heat (180 °C)



Order Number for the 293 mm Sanitary Flange Filter Holder

6277 293 mm stainless steel pressure filter holder for in-line installation, GMP-complying, with Sanitary flange inlet and outlet.

Modular Assembly System for Stainless Steel Filter Housings

The Sartorius modular assembly system for filter housings combines the highest flexibility with short delivery periods and favorable prices. With the help of a special software, the mini-, standard-single- and multisystems can be constructed by our field service locally. There is a choice of different construction heights, different de-aerations and tubing according to German Industrial Standards DIN, the ISO and the BSOD. Furthermore, triclamp, flange or tube joint connectors are available according to the usual standards.

Stainless Steel T-Type for 0.05 m², 0.1 m² and 0.2 m² Mini Cartridges

Stainless steel housings for liquids, particles or sterile filtration.

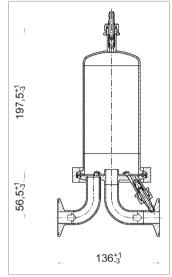
The housing features an air venting valve on the inlet side. The mini cartridge is changed by opening the housing with a bayonet catch.

Suitable filter cartridges on page 81.



Quality Standards for the Modular System

AISI 316 L
Interior: Ra < 0,5 μm Exterior: Ra <1.6 μm
−10+150 °C
–1+10 bar (1,000 kPa, –14.5 psi + 145.0 psi)
Mini: 15 Standard: 25



Specifications

Connectors	Triclamp 50.5 mm (Sanitary flange)
Width	ca. 172.5 mm
Surface roughness	Product touching areas < 0.5 μm
Materials	Stainless steel AISI 316L, silicone O-ring
Max. operating pressure	10 bar 1,000 kPa 145.0 psi
Max. temperature	150 °C

Order Number

7M19LSB00085	Stainless steel mini cartridge housing for
	liquid filtration T-type

Special brochure available on request. Order no. SPG1501-e

Accessories for Pressure Filtration Units

The accessories required depend on the type of the pressure filtration unit.

Re-usable units with barrels to hold the liquid to be filtered can be connected to a pressure source (pressure pump or nitrogen bottle) after insertion of the membrane filter and prefilter, and if necessary, after sterilization and pouring in of the liquid.

When using ready-to-connect units, devices for the conduction installation and mini cartridge housings, the filterable liquid must be fed in on the inlet side, either out of an "open" container through a peristaltic or impeller pump, or out of a pressurized conduction system or a pressurized container. Various systems with pressurized containers are described on the next page.

Recommended Accessories

1. For Sartobran® 300 Capsules

The hose nipple inlet can be connected to a peristaltic pump or a pressurized container using commercially available tubing.

2. For Sartobran® P Capsules

Connection to a pressurized container: either a capsule with G³/₈ male thread with inlet hose nipple using a PTFE-tube 16999, or a capsule with inlet hose nipples using commercially available tubing.

Connectors for capsules with inlet sanitary flange are described under 7.

3. For Polycarbonate Holder

The inlet hose nipple can be connected to a peristaltic pump or a pressurized container using commercially available tubing. The hose nipple can be replaced by a connector with $G^3/8$ male thread (Order no. 17089) in order to connect the device to a pressurized container using the PTFE pressure hose 16999.

The hose nipple can also be replaced by a Luer Lock connector (Order no. 16881), in order to use the device as syringe filter holder. A luer slip connector (Order no. 16880) can replace the outlet hose nipple.

4. For Stainless Steel Holders

The inlet hose nipple can be connected to a pressure source (pump or nitrogen bottle) with a commercially available hose. Alternatively, the hose nipple can be replaced by a connector with G³/₈ male thread (Order no. 17089), in order to connect the device to the pressure source with the flexible pressure hose 17091, or the PTFE pressure hose 16999.

For the filtration of easy-to-filter, large-volume liquids, the 47 mm holder can be connected to a 5 l pressurized container using a connector with G³/₈ male thread and a PTFE pressure hose.

5. For Stainless Steel Holder

The inlet hose nipple can be connected to a peristaltic pump or a pressurized container with a commercially available hose, but it is far more practical to replace the hose nipple with a connector with G³/₈ male thread (Order no. 17089), in order to connect the unit to a pressurized container with the PTFE hose 16999.

However it is connected, further accessories simplify the use of the holder, when the filtrate is to be filled into bottles. A hand-operated valve (16656) on the outlet side allows the control of the filtrate flow. A clamp (17036) replaces the three legs allowing the adjustment of the height of the outlet to that of the bottles.

6. For Holders, Mini Cartridge Housings and Capsules with Sanitary Flange Inlets The sanitary flange at the inlet and outlet require one clamp (17033) and one connector.

The outlet connector is usually a 19 mm (17017) or a 25 mm (17016) hose nipple, or an adapter 17150 for the hand-operated valve (16656), with which the flow of the filtrate can be regulated.

The inlet connector depends on the system: Connector 17019 with G³/₈ male thread accomodates the connection with the PTFE pressure hose 16999 to a pressurized container.

Order Numbers

16508 16249	Polycarbonate holder Stainless steel holder
16274	Stainless steel holder
16275	Stainless steel holder

Filtration Systems with Pressure Tanks and Three Different Connection Possibilities

Specifications for Membrane Pump

Input wattage	15 W
Electrical supply	220 V, 50 Hz
Diaphragm	Max. 3,000/min
Materials	Polypropylene housing, PTFE membrane, EPDM seals and valves.
Max. operating pressure	3 bar 43.5 psi, preset to 2.5 bar 36.3 psi
Rated output for water	650 ml/min without pressure, 300 ml/min with Sartolab® P20
Self-priming	Up to 3 m water column. Power consumption, 0.76 A.



Order Numbers for Membrane Pump

18059

Replacement Part

6988094	Tubing set, consisting of 2.5 m silicone hose
	(4 mm inner diameter, 1.5 mm wall thickness,
	60 Shore A hadness), 5 multi functional
	adapters, 1 stainless steel sinker.

Specifications for Membrane Pump for Pressure

Weight [kg]	ca. 15
Threads for connectors	G1/4 female thread
Dimensions [cm]	35 f 25 f 26
Max. performance [I/min]	55
Max. ambient temp.	40 °C
Power [W]	250
Protection	IP 44

Order Numbers for Membrane Pump for Pressure

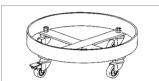
16617	(220 V, 50 Hz)
16662	(110 V, 60 Hz)

Replacement Part

6986006	Spare parts kit, consisting of 2 membranes,
	4 valve springs and 2 pump head gaskets.

Filtration Systems with Pressure Tanks and Three Different Connection Possibilities (continued)





Pressure Tank

Pressure tanks serve as reserve containers for pressure filtration, and are also used for the transport, storage and distribution of liquids. Two handles simplify the handling and the transport. Special trolleys are available for the 40, 60, 80 and 100 liter pressure tanks.

The pressure tanks are made of 1.4401 (AISI 316) stainless steel and meet the requirements of PED/97/23/EC. The surfaces are electropolished. The tanks can be autoclaved at 121 °C.

The screwed on G³/₈ connectors allow the connection of PTFE pressure hoses 16823 or 16999. They can be replaced by hose nipples, sanitary flanges or connectors for quick-connect systems (see accessories).

As a standard, the lid is equipped with a pressure gauge, a safety valve, and a clamp for leak-proof, pressure-resistant closure.

A certificate concerning construction and pressure testing according to the German decree for pressure tanks is enclosed in every tank (the tanks are specifically designed for pressure, and are not to be used as vacuum containers).

For the specific requirements of the pharmaceutical industry, GMP-complying pressure tanks are available in various sizes upon request. Benefits of the device include the ease of cleaning, the equipment with triclamp connectors as a standard and the low surface roughness.

Specifications

Dimensions height f diameter weight	17531 360 f 2 17532 600 f 2 17533 705 f 3 17534 643 f 4 17535 802 f 4 17536 962 f 4	234 mm 3.9 kg 8.6 lbs 234 mm 5.4 kg 11.9 lbs 234 mm 8.2 kg 18.2 lbs 300 mm 11.8 kg 26 lbs 400 mm 15.2 kg 33.5 lbs 400 mm 18.4 kg 40.5 lbs 400 mm 21.7 kg 47.8 lbs ypes, oval, length 98 mm,
Maximal operating pressure	7 bar 101.5 psi 5 bar 72.5 psi 3 bar 43.5 psi 2 bar 29 psi	for 17530, 17531, 17532. for 17533. for 17534. for 17535, 17536
Max. operating temperature	95 ℃	

Accessories

6985093	Spanner, 17–19 mm (to fasten connectors)
17636	Trolley for 17533
17635	Trolley for 17534, 17535 and 17536

The Silicone O-Rings Supplied on Standard can be Replaced by the Following Viton or EPDM O-Rings

the remaining trees or at 211 or things	
6986110	Silicone O-ring (lid)
6986132	Silicone O-ring (tubes)
6986111	EPDM O-ring (lid)
6986133	EPDM O-ring (tubes)

Other Connectors

16863	Hose nipple, DN 10-19
17070	1"–1½" sanitary flange
17170	Quick connect nipple

Order Numbers

17530	5 liter capacity
17531	10 liter capacity
17532	20 liter capacity
17533	40 liter capacity
17534	60 liter capacity
17535	80 liter capacity
17536	100 liter capacity

Replacement Parts

For all pressure tanks	6980389 Viton O-ring (lid) 6980395 Inlet tube 6980396 Viton O-ring (tubes) 6980420 Connector, G ³ / ₈ 6985131 PTFE cap (2 f)
For 17530, 17531,17532	6980390 Pressure gauge, 7 bar 6986112 Outlet tube (17530) 6986113 Outlet tube (17531) 6986114 Outlet tube (17532) 6986130 Lid with valve
For 17533	6980415 Pressure gauge, 5 bar 6986115 Outlet tube (17533) 6986129 Lid with valve
For 17534	6986116 Outlet tube (17534) 6986137 Pressure gauge, 3 bar 6986138 Lid with valve
For 17535, 17536	6986117 Outlet tube (17535) 6986118 Outlet tube (17536) 6986119 Pressure gauge, 2 bar 6986131 Lid with valve

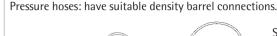
Filtration Systems with Pressure Tanks and Three Different Connection Possibilities (continued)

With G3/8 Connectors

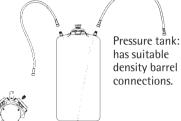
The pressure tank is connected to the pressure source and the filtration unit by means of stainless steel reinforced PTFE hoses. These hoses can be autoclaved and are easy to clean. Due to the density barrel

in the connections, a slight tightening with a 19 mm wrench for a leak-proof sealing is necessary. No seals and Teflon tapes are required.

Main advantage: easy cleaning.



Pressure pump: has a suitable density barrel connection.



Sartobran® P capsules Type RO have a suitable density barrel connection. The inlet hose nipple of the holders 16249, 16275 and 16508 have to be replaced by connector 17089. Capsules, holders and holding with inlet sanitary flange require connector 17019.

With Quick Connectors


The pressure tank is connected to the pressure source and the filtration unit by means of stainless steel reinforced PTFE pressure hoses and quick connect couplings. Hoses and couplings can be autoclaved. The valve in the quick-connect coupling closes automatically

when the coupling is removed from the quick-connect nipple.

Main advantage: connection and removal of the coupling is quick and simple.

Pressure hoses: require an additional adapter (6985128) on the nuts to the pressure tank inlet and outlet, and to the filter units.

Pressure pump: has a suitable density barrel connection.

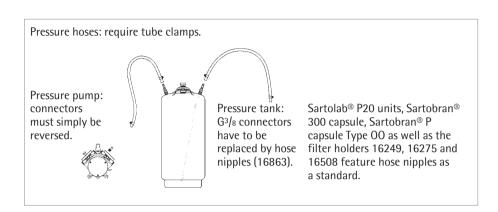


Pressure tank: G³/₈ connectors are to be replaced by quick-connect nipples (17170).

Not recommended for capsules, housings or devices with sanitary flanges. The inlet hose nipple of the holders 16249, 16275, and 16508 have to be replaced by the connector 17090.

With Commercially Available Hoses

The pressure tank is connected to the pressure source and the filtration unit by means of commercially available pressure hoses. The hoses must be clamped to the hose nipples. Main advantage: hoses are usually available.











Stainless steel reinforced PTFE pressure hoses with $G^3/_8$ nuts on each side. The hoses are solvent resistant and easy to clean. They can be sterilized by autoclaving (121 °C or 134 °C) or by dry heat (180 °C).

The nuts fit on the $G^3/_8$ male threads, and ensure a leak-proof connection without the need for sealing rings or Teflon tapes.

The nuts also fit on a function piece with quick-connect coupling (Order no. 6985128) for quick and simple connection to holders fitted with quick connect nipples. The valve in the coupling opens when it is fitted on a quick connect nipple, and closes when removed from the nipple.

Flexible Pressure Hose

1 m long. G³/₈ nuts on each side. It is very flexible and especially practical as a pressure hose for pressure holders with capacity barrel. Can be sterilized by autoclaving or by dry heat. Not for use with liquids.

Plastic Pressure Hose

Flexible gas pressure hose with quick-connect coupling for direct connection to pressure holders with a capacity barrel. The hose has a quick-connect nipple and a G³/8 nut for connection to the pressure source. Not for use with liquids.

Hand-operated Valve

This valve is fitted on the outlet side of the filter holder Type 16275, and allows a steady regulation of the filtrate or a selective dosage when filling up liter volumes.

An adapter (Order no. 17150) allows the attachment of a capsule and a mini cartridge housing with sanitary flange.

Fitted to the filter holder, the valve can be sterilized, when open, with all the usual methods. For cleaning purpose, it can be quickly disassembled without problems.

Materials: ball and housing, stainless steel (Material no. 1.4401, AISI 316). Seat and nipple for 13 mm hose, PTFE.

Clamp for sanitary flanges Two 1–1½" sanitary flanges are pressed against the supplied gasket and are attached with the clamp.

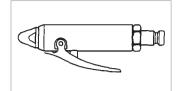
For order numbers, see next page.





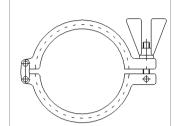
Order Numbers for PTFE Pressure Hose

16999	1.5 m long
16823	80 cm long



Accessories for 6985128

6980407	Trigger valve for cleaning



Replacement Part for 6985128

6985216 Seal set (Viton O-ring, flat gasket)

Order Number for Flexible Pressure Hose

17091

Order Number for Plastic Pressure Hose

16931

Order Number for Hand-operated Valve

16656

Replacement Parts

6981314	Stainless steel bell
6986090	Valve body
6986091	Connector, M12 f 1
6986092	PTFE hose nipple
6988093	PTFE sealing, (pack of 2)

Order Number for Clamp for Sanitary Flanges

7ZSB--0009 11/2" (50.5 mm)

Replacement silicone gaskets are available under the order number 6982029 (pack of 2). Ethylene polypropylene gaskets (order no. 6982060) and PTFE reinforced buna (6982061) are also available.

Midisart® 2000 Sterile Venting Units, Light Weight and Easy-to-connect



Re-usable complete filtration units with naturally hydrophobic PTFE membrane for reliable sterile venting of small fermenters and of containers for culture media.

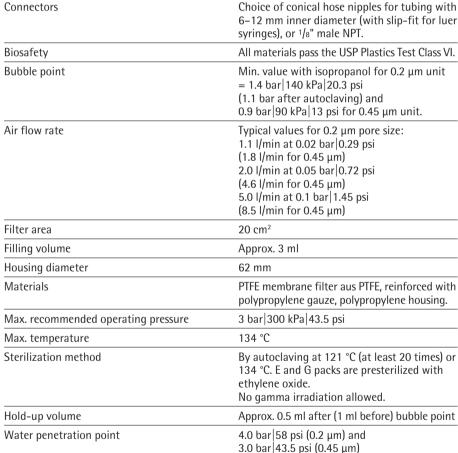
Midisart® 2000 units have been designed for maximum handling ease and reliability. Tapered hose nipples ensure a simple, secure hold for tubing with an inner diameter of 6–12 mm. Due to the low weight of only 20 g, the connected tubing is not snapped off. The membrane is reinforced with polypropylene gauze for stability at pressures of up to 3 bar|43.5 psi. The 20 cm² large filter area allows high flow rates at low differential pressures.

Each unit is printed with a lot number and an individual piece number on the housing for total security and traceability.

Minisart® HY Ready to Connect Units for the Sterile Venting of Small Containers and Bottles

These 26 mm units consist of a polyesterstrengthened 0.2 μ m PTFE membrane in a cyrolite housing with Luer Lock connectors (female top, male bottom).







Specifications for Minisart® HY

Bubble point	Min. value with isopropanol 1.2 bar 17.4 psi
Air flow rate	Approx. 1.4 l/min at ⊠p = 0.1 bar 1.45 psi
Filter area	5.3 cm ²
Housing burst pressure	Min. value 6.0 bar 600 kPa 87 psi
Water penetration point	Min. 4.0 bar 400 kPa 58 psi

Order numbers see next page.

Order Numbers for Midisart® 2000 Units

Order No.	Pore Size	Membrane	Connectors E A	Pieces/Case	Sterile
17804 E	0.45 μm	PTFE	Hose Barb Hose Barb	12	Yes
17804 G	0.45 μm	PTFE	Hose Barb Hose Barb	25	Yes
17804 NPE	0.45 μm	PTFE	1/8" 1/8" NPT	12	Yes
17804 NPG	0.45 μm	PTFE	1/8" 1/8" NPT	25	Yes
17805 E	0.2 μm	PTFE	Hose Barb Hose Barb	12	Yes
17805 G	0.2 μm	PTFE	Hose Barb Hose Barb	25	Yes
17805 NPE	0.2 μm	PTFE	1/8" 1/8" NPT	12	Yes
17805 NPG	0.2 μm	PTFE	1/8" 1/8" NPT	25	Yes
17805 UPN	0.2 μm	PTFE	Hose Barb Hose Barb	100	No
17805 UPQ	0.2 μm	PTFE	Hose Barb Hose Barb	500	No
17809 UNN	0.2 μm	PTFE	1/8" 1/8" NPT	100	No
17812 UNN	0.2 μm	PTFE	¹/8" Hose Barb	100	No
17805 TCN	0.2 μm	PTFE	TriClamp TriClamp	100	No
17877 UPN	0.2 μm	PTFE	Small Hose Barb Small Hose Barb	100	No



Standard Hose Barb



Small Hose Barb

Order Numbers for Minisart® HY

16596 HYK	Sterile, individually packed, pack of 50
16596 HYQ	Non-sterile, pack of 500

Special brochure available on request. Order no. SL-1021-e



1/8" NPT Thread



TriClamp

Midisart® BV Sterile Venting Filter on Disposable Bag and Tubing Assemblies



Description

Midisart® BV disposable venting filter manufactured with hydrophobic, reinforced PTFE membranes, are especially designed for sterile venting on disposable bag manifolds and tubing systems .

Applications

Midisart® BV filter elements used on disposable bags do prevent the collapsing of the bag chamber during draining by sterile venting.

Used on disposable bag manifolds Midisart® BV facilitate sterile drainage of the tubing in order to empty the tubing connection between the single bags of the bag manifold.

Stability

The reinforcement of the hydrophobic PTFE membrane by a Polyester fleece assures the full mechanical stability of the PTFE membrane for specified applications after gamma sterilization. Midisart® BV is integrity testable.

Documentation

Midisart® BV filter elements are designed, developed and manufactured in accordance with an ISO 9001 certified Quality Management System. A Validation Guide is available for compliance with regulatory requirements.

Specifications

•		
Materials	Membrane: Support fleece: Housing:	PTFE Polyester Polypropylene
Pore size	0.2 μm	
Article codes	17805BVE (12 per box) 17805BVN (100 per box) 17805BVQ (500 per box)	
Connectors	Multiple stepped hosebarb (in- and outlet)	
Filtration area	20 cm² 3 square inch	
Housing diameter	64 mm 2.5"	
Sterilization	Gamma Irradiation 50 kGy (max.)	
Max. operation pressure	In direction of filtrat Opposite direction:	: '

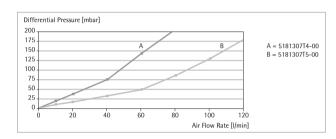
Sartofluor® MidiCaps® with PTFE Membrane for Maximum Security in Sterile Venting

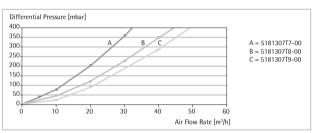
Sartofluor® MidiCaps® are ready-to-connect, pre-tested, complete filter units. The PTFE membrane is pleated to obtain the largest possible usable filtration area in the small polypropylene housing. The two valves on the upstream side of the housing ensure good steam passage and correspondinly accomodate sterilization of the capsules by autoclaving.

The extreme hydrophobicity of the PTFE membrane ensures maximum filtration security, even when filtering moist air. The high air flow rate of the membranes and the large filter area enable effective sterile filtration, even at low differential pressures.

The excellent chemical compatibility of the PTFE and polypropylene materials makes Sartofluor® MidiCaps® additionally useful for the filtration of those acids, bases and non-aqueous solvents for which other capsule types cannot be used.











Specifications for Sartofluor® MidiCaps®

Connectors	Hose nipple 10 mm or 1"-11/2" Sanitary flange
Biosafety	All materials pass the USP Plastics Test Class VI.
Bubble point	Min. value with 60% Isopropanol: 1.5 bar 150 kPa 21.75 psi for 0.1 μm pore size 1.0 bar 100 kPa 14.5 psi for 0.2 μm pore size 0.6 bar 60 kPa 8.7 psi for 0.45 μm pore size
Chemical compatibility	See page 124
Air flow rate	For 0.2 µm capsules see diagram on page 107
Filter area	0.015 m², 0.03 m², 0.05 m², 0.1 m² or 0.2 m²
Material	PTFE membrane filter. Housing, polypropylene supporting and drainage layers
Max. differential pressure	4 bar 58 psi at 20 °C, 2 bar at 80 °C
Max. operating pressure	4 bar 58 psi at 20 ℃
Sterilization	By autoclaving (121 °C or 134 °C)
Water penetration pressure	Approx. 4.5 bar 450 kPa 65.3 psi for 0.2 µm pore size

Order Numbers for Sartofluor® MidiCaps®
Sartofluor® MidiCaps® with hose nipple inlet and outlet

Sartonuoi i Midicaps i With hose implie inici and outlet		
5185358T7-XX-B	0.1 μm, 0.05 m ² , pack of 5	
5185358T8-XX-B	0.1 μm, 0.1 m², pack of 5	
5185358T9-XX-A	0.1 μm, 0.2 m², pack of 4	
5185307T7-XX-B	0.2 μm, 0.05 m², pack of 5	
5185307T8-XX-B	0.2 μm, 0.1 m², pack of 5	
5185307T9-XX-A	0.2 μm, 0.2 m², pack of 4	
5185306T9-XX-A	0.45 μm, 0.2 m ² , pack of 4	

XX: Connector styles

Available Connectors

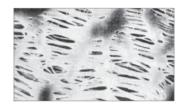
SS, SO, OO, FF, FO, HH (only for size 7)

S	1½" Tri-Clamp (Sanitary)
0	Single stepped hose barb
F	³/₄" Tri-Clamp (Sanitary)
Н	Small, multiple stepped hose barb (with filling bell at the outlet)

Hydrophobic PTFE Membranes, Type 118, for the Filtration of Air, Gases or Chemicals

The main application of this membrane filter type is the air|gas filtration. They are made purely of PTFE (polytetra-fluorethylene), and are therefore permanently hydrophobic. Unlike other (hydrophilic) filter types, they are not wetted by air humidity, allowing unhindered passage of air, also at low differential pressures.

PTFE membrane filters have excellent chemical compatibility, so that they are also used for the filtration of solvents and acids, to which other filter types are not resistant. Due to their hydrophobic characteristics, they must be pre-wetted with ethanol or methanol before the filtration of aqueous media.





Specifications for PTFE Membrane Filters

Adsorption	8 μg/cm² for gamma-globulin (0.2 μm pore size).
Bubble point acc. DIN 58355	Minimum value for Isopropanol 0.2 μ m = 1.0 bar $ 100 \text{ kPa} 15 \text{ psi}$, for 0.45 μ m = 0.7 bar $ 70 \text{ kPa} \sim10 \text{ psi}$. Average value for 1.2 μ m = 0.45 bar $ 45 \text{ kPa} 6.52 \text{ psi}$, for 5 μ m = 0.1 bar $ 10 \text{ kPa} 1.45 \text{ psi}$
Chemical compatibility	Resistant to almost all chemicals
Extractables with water	None detectable
Flow rate for air	Average values per cm ² area at $\square p = 0.05$ bar $ 5 \text{ kPa} 0.725$ psi: 0.2 l/min for 0.2 μ m, 0.3 l/min for 0.45 μ m, 1.6 l/minfor 1.2 μ m and 4 l/min for 5 μ m pore size
Material	Polytetrafluorethylene
Sterilization	By autoclaving at 121 °C or 134 °C or with ethylene oxide.
Sterilizing filtration	Filters with 0.2 μm pore size are validated with the Bacteria Challenge Test.
Thickness acc. DIN 53105	Average values, 65 μm for 0.2 μm and 100 μm for 5 μm pore size.

Order numbers see next page.

Order Numbers for PTFE Membrane Filters

Oraci Manifocis Ioi I II E	. Wichioranc Thiceis	
13 mm diameter	11803-013 N 11806-013 N	1.2 μm, pack of 100 0.45 μm, pack of 100
	11807-013 N	0.43 μm, pack of 100
25 mm diameter	11842-025 N	5 μm, pack of 100
	11803-025 N	1.2 µm, pack of 100
	11806-025 N	0.45 μm, pack of 100
	11807-025 N	0.2 μm, pack of 100
47 mm diameter	6604247N	5 μm, PTFE supported, pack of 100
	11842-047 N	5 μm, pack of 100
	11803-047 N	1.2 μm, pack of 100
	11806-047 N	0.45 μm, pack of 100
	11807-047 N	0.2 μm, pack of 100
50 mm diameter	11842-050 N	5 μm, pack of 100
	11803-050 N	1.2 μm, pack of 100
	11806-050 N	0.45 μm, pack of 100
	11807-050 N	0.2 μm, pack of 100
100 mm diameter	11842-100 G	5 μm, pack of 25
	11803-100 G	1.2 μm, pack of 25
	11806-100 G	0.45 μm, pack of 25
	11807-100 G	0.2 μm, pack of 25
142 mm diameter	11842-142 G	5 μm, pack of 25
	11803-142 G	1.2 μm, pack of 25
	11806-142 G	0.45 μm, pack of 25
	11807-142 G	0.2 μm, pack of 25
293 mm diameter	11806-293 G	0.45 μm, pack of 25
	11807-293 G	0.2 μm, pack of 25

25 mm Stainless Steel Filter Holder for In-line Filtration

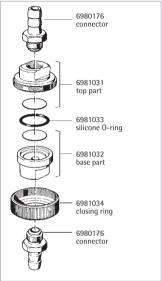
The 25 mm Filter Holder

The G¹/4 connection threads with density barrel guarantee leak-proof sealing of the hose nipple and the holder without sealing rings. Other connectors, available as accessories, fit the holder onto reducing valves or pumps with G¹/4 female thread (Order no. 01030) or G³/8 female thread (01029), or onto pressure tanks with G³/8 male thread (00177).



Specifications

Connectors	Hose nipples DN10
Filtration area	3 cm ²
Flow rate	For air at ⊠p = 1 bar 14.5 psi: 0.5 l/min with 0.2 μm, 1.0 l/min with 0.45 μm pore size
Weight	ca. 170 g
Materials	Stainless steel, except silicone 0-ring (21 f 2 mm) and aluminium closing ring
Max. opperating pressure	5 bar 500 kPa 72.5 psi
Suitable membrane filter	25 mm, type 118
Sterilization	By autoclaving (max. 134 °C) or by dry heat (max. 180 °C).



Order Number

16251 Stainless steel holder for 25 mm ‡ membrane filter.

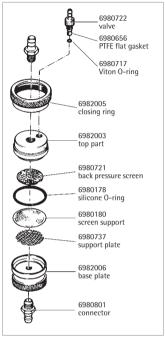
Replacement parts are shown in the diagram.

47 mm Stainless Steel Filter Holder for In-line Filtration



The 47 mm Filter Holder

Tolerates pressure of up to 20 bar. The inlet side valve is convenient for the intermittent run-off of waste water. Other connectors, available as accessories, fit the holder onto reducing valves or pumps with $G^3/8$ female thread (Order no. 17089), or onto pressure tanks with $G^3/8$ male thread (17069) or on taps with $G^3/8$ male thread (17068).



Specifications

Order Number

16254

Connectors	Hose nipples DN10
Connection thread	M12 f 1
Filtration area	13 cm ²
Flow rate	For air at ⊠p = 0.3 bar 4.35 psi: 0.5 l/min with 0.2 μm, 1.0 l/min with 0.45 μm pore size
Weight	ca. 490 g
Materials	Stainless steel, except silicone O-ring (42 f 3 mm), PTFE and Viton valve seals
Max. operating pressure	20 bar 2,000 kPa 290 psi
Suitable membrane filter	47 mm, type 118
Sterilization	By autoclaving (max. 134 °C) or by dry heat (max. 180 °C).

Stainless steel holder for 47 mm ‡

membrane filter.

Replacement parts are shown in the diagram.

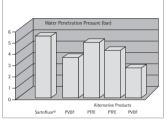
Sartofluor® Mini Cartridges for Highest Safety in Sterile Venting and Compressed Air Gas Filtration

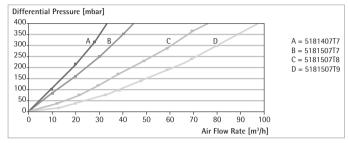
Sartofluor® mini cartridges are designed particularly for cases of sterile venting when the cGMP directives must be adhered to.

The sealing system, an inner O-ring plus bayonet twist lock, guarantees safe attachment in mini cartridge housings and a firm hold for back pressure pushes.

The inserted, specially developed PTFE membranes are extremely water-repellent, which is shown impressively by the very high water penetration pressure. The diagram shows values for various 0.2 µm filter materials. Due to the optimal hydrophobicity, steam sterilized Sartofluor® mini cartridges re-reach their maximal flow rates in shortest time.







Air flow rates at atmosperic pressure Sartofluor® mini 0.2 μ m, Type 5181507T7, T8, T9, 5181407T7

Specifications for Sartofluor® Mini Cartridges

Connector	Inner silicone O-ring (replacement part no. 6985150) and bayonet lock.
Biosafety	Pass USP Plastic Class VI Test.
Bubble point	Minimum value, wetted with 60% isopropanol, 1.5 bar 150 kPa 21.75 psi for 0.1 μm, 1.0 bar 100 kPa 14.5 psi for 0.2 μm, 0.6 bar 60 kPa 8.7 psi for 0.45 μm pore size
Chemical compatibility	As for polypropylene, PTFE and silicone (silicone O-ring can be replaced by an EPDM O-ring, order no. 6985149, or a Viton O-ring, order no. 6985151).
Flow rate	For air for 0.2 μm
Mini cartridges	See diagram
Filtration area	0.05 m², 0.1 m² or 0.2 m²
Materials	PTFE membrane filter. Polypropylene housing protective fleece and drainage fleece. Silicone O-ring.
Max. differential pressure	5 bar 500 kPa 72.5 psi at 20 °C, 2 bar 200 kPa 29 psi at 80 °C
Sterilization	Fitted in a mini cartridge housing, autoclaving or in-line steaming (121 °C or 134 °C). In-line steaming, max. ⊠p = 0.5 bar 7.25 psi
Water penetration pressure	Approx. 4.5 bar 450 kPa 65.2 psi for 0.2 μm pore size.

Order numbers see next page.



Order Numbers for Sartofluor® Mini Cartridges

With 0.1 μm filter	
5181558T7 B	0.05 m ² filter area, pack of 5
5181558T8 B	0.1 m² filter area, pack of 5
5181558T9 B	0.2 m² filter area, pack of 5
With 0.2 μm filter	
5181507T7 B	0.05 m ² filter area, pack of 5
5181507T8 B	0.1 m² filter area, pack of 5
5181507T9 B	0.2 m ² filter area, pack of 5
Sartofluor® Junior	
5181407T7 B	0.05 m ² filter area, pack of 5
With 0.45 μm filter	
5181506T9 B	0.2 m ² filter area, pack of 5

Sartofluor® capsules see page 107. Special brochure available on request. Order no. SPK1502-e



Housings for Sterile Air Venting and for Air Gas Filtration

Housing for Sterile Venting

The cut-outs in the top part of the housing guarantee good air circulation and ensure the drying-out of the system after vapor deposition (avoidance of condensate formation). The base has a plug for the inner O-ring and a bayonet lock for a firm hold of the inserted mini cartridges.

Housing for Pressure Gas Filtration

The bowl accomodates the condensate which can be drained via a pharma-valve. The mini cartridge holder prevents the mini cartridge from contacting condense water and ensures the best vapor deposition conditions. Attachment of the mini cartridges like that of the T-type liquid housing, (page 95). The housing follows PED 97/23/EC.

Suitable filter cartridges on page 81.

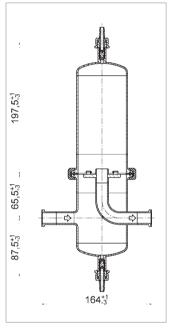


Housing for sterile venting

Specifications for Housing for Sterile Venting	
Connector	DN 25 tube joint
Weight	Approx. 700 g
Height	Approx. 186 mm
Material	Stainless steel 1.4571 (= AISI 316)
Max. operating pressure	10 bar 1,000 kPa 145 psi
Max. temperature	180 ℃

Specifications for Housing for Pressure Gas Filtration

Clamp 25 mm (sanitary flange)
Approx. 164 mm
Product contact areas < 0.5 μm
Stainless steel AISI 316L, silicone O-ring
10 bar 1,000 kPa 145 psi
150 ℃



Housing for pressure gas filtration

Order Numbers for Housing for Sterile Venting

7M19LSB00012

Stainless steel mini cartridge housing for the sterile venting of housings and tanks, with DN 15 tube joint and bayonet-lock for the inserted mini cartridge.

Order Number for Housing for Pressure Gas Filtration

7M19LSB00098

Stainless steel mini cartridge housings for air|pressure gas filtration.

Special brochure available on request. Order no. SPG1501-e

Sartocon® Slice The Pilot-scale Crossflow System for Batches of 1 to 100 Liters





Sartocon® Slice cassettes are made of the same materials and construction and, therefore, the identical flow path length as the Sartocon® cassettes, used for larger-scale production. The scale-up and the scale-down is perfectly linear throughout the range of applications, from cell harvesting to protein purification and concentration. Validation requirements, and their high costs, are greatly reduced or entirely eliminated.

All cassettes have excellent chemical compatibility, covering a wide pH-range.

Depending on the MWCO, they are autoclavable or in-line steamable, so that they can be easily and efficiently cleaned and sterilized prior to re-use.

The Sartocon® Slice holding system can accommodate up to three or five Sartocon® Slice cassettes. It is designed for maximum performance and ease of cleaning. The system is designed with all process connectors on a stationary plate, which allows the fixed tubing of the holder and effective cleaning. Sartoflow® alpha is an optimized ultrafiltration system including a pump with optional data recording.

Specifications for Sartocon® Slice Cassettes

Biosafety	All materials pass the USP Plastics Test Class VI.
Chemical compatibility	pH 2–14 (Hydrosart®), pH 1–14 (polyethersulfone)
Filter area	0.1 m ²
Application limits	Max. 4 bar 58 psi inlet pressure. Max. 50 °C operating temperature.

Order Numbers for the Sartocon® Slice Holding System

17521001	Sartocon® Slice holding device (without accessories) for up to three Sartocon® Slice Cassettes
17521002	Sartocon® Slice holding device (without accessories) for up to five Sartocon® Slice Cassettes
17521101	Sartocon® Slice set with accessories for microfiltration
17521102	Sartocon® Slice set with accessories for ultrafiltration

Order Numbers for the Sartocon® Slice Cassettes

3051860601WSG	Hydrosart®, 0.45 μm pore size
3051860701WSG	Hydrosart®, 0.2 μm pore size
30518606010SG	Hydrosart [®] , 0.45 μm open channel
30518607010SG	Hydrosart [®] , 0.2 μm open channel
3051545801WSG	Polyethersulfone, 0.1 μm pore size
3051467901ESG	Polyethersulfone, 300,000 MWCO
3051466801ESG	Polyethersulfone, 100,000 MWCO
3051465001ESG	Polyethersulfone, 50,000 MWCO
3051465901ESG	Polyethersulfone, 30,000 MWCO
302146AL01KSG	PESU max. for albumin
3051463901ESG	Polyethersulfone, 10,000 MWCO
3051463401ESG	Polyethersulfone, 8,000 MWCO
3051462901ESG	Polyethersulfone, 5,000 MWCO
3051460901ESG	Polyethersulfone, 1,000 MWCO
3051441901ESG	Hydrosart®, 2,000 MWC0
3051442901ESG	Hydrosart®, 5,000 MWCO
3051443901ESG	Hydrosart®, 10,000 MWCO
3051445901ESG	Hydrosart®, 30,000 MWC0
3051446801ESG	Hydrosart®, 100,000 MWC0

Special data sheets available on request. Order no. SPC2039-e, SPC2032-e

SartoJet Pump. Four-piston Diaphragm Pump for Sartocon® Slice Crossflow Filtration System

The Sartojet 4-piston diaphragm pump is a powerful positive displacement pump for all biopharmaceutical down stream processing applications in process development and small scale production.

Applications

- Transfer of biopharmaceutical solutions and suspensions
- Feedpump for crossflow and cartridge filtration applications
- Dosing and mixing pump for chromatography systems
- Feedpump for centrifuges, separators and homogenizers

The Pump Design is Especially Suited for:

- Protein solutions
- Polymer solutions
- Cell and cell debris suspensions
- Mammalian and insect cell suspensions
- Vaccines
- Monoclonal antibodies

The unique pump technology ensures high reliability and very low energy uptake even at high flow rates with shear sensitive cell suspensions. Therefore, in cell harvest crossflow applications no cooling of the suspension is necessary. The pump is self priming and can be combined with severall different accessories.

The pump is easy to operate. Pump and control pad are mounted in an easy-to-clean stainless steel cabinet.

A special designed Sartocon® Slice crossflow set fits directly to the feed adapter of the pump. All pressurized parts of the system are hard piped and connected via sanitary Tri Clamp adapters. This system supplies up to five Sartocon® Slice Cassettes with 0.1 m² filter area each.

An optional pressure switch with local digital pressure read out shuts the pump down when a predefined pressure is triggered. This accessory protects the user and the process by shutting down the pump automatically when the maximum operation pressure of a cartridge or a crossflow system is obtained. The pressure switch is easily programmed by the user.

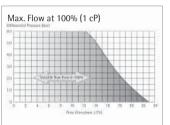
Additional control is achieved by using an inductive level sensor. This small sensor is placed outside of a glass or plastic vessel and is not in contact with the product. It switches the pump off when a predefined level of liquid in the vessel is detected.

Features

- Easy to clean, no shaft seals
- Can run dry, self priming
- Low noise, constant flow
- Compact
- Adjustable flow up to 1,380 l/h
- Pressure up to 6.0 bar 90 psi, 5.0 bar 75 psi in permanent use
- Temperature up to 60 °C, CIP up to 90 °C (short time), SIP up to 135 °C







Specifications

Product Wetted Components

Pump head	AISI 316L stainless steel
Surface finish	Ra < 0.8 μm
Diaphragm	Santoprene®
Valves & O-Ring	EPDM & BUNA
Valve chamber & pistons	Polypropylene
Ports	Tri-Clamp ¾" O.D.

3.1B material certificates, surface finish protocol, pump performance chart and FDA conformity documents are supplied with the pump.

Specifications

Drive

Motor	24 V DC
Variable speed	0–3,000 rpm
Torque	0.59 Nm at 3,000 rpm
Motor power	185 Watt, 8.7 Amp.

Electrical Details

Power supply	115-240 V, AC, 50 Hz or 60 Hz
Controls voltage	24 V, DC
Controls (ON OFF)	Touch Pad 0–100%
Connector 1	Electronic pressure switch
Connector 2	Inductive level switch
Dimensions L f W f H [mm]	415 f 300 f 385

Ordering Informations and Accessories

_	
17521110	SartoJet 4-piston diaphragm pump
17521111	Pressure switch with local digital display for SartoJet
17521112	Level Switch for SartoJet
17521113	Drain Valve
17521105	Sartocon® Slice Microfiltration Set for SartoJet
17521106	Sartocon® Slice Illtrafiltration Set for Sartolet

Sartocon® Slice 200. The Low Hold-up Volume Crossflow Cassette Filter for Low Volume Applications

Sartocon® Slice 200

Sartocon® Slice 200 Crossflow filters are designed for low volume applications.

Target use

- Product discovery
- Pre-clinical trials
- Small-scale clinical trials
- Membrane screening

The cassettes are available with Polyethersulfone and Hydrosart® membrane types in both MF and UF formats.

The Polyethersulfone Membrane

The robust polyethersulfone membrane (PESU) is a polymer –which is stable within a broad pH (1–14) and temperature range – that is well established and widely accepted in the biotechnological and pharmaceutical industries. Membrane regeneration and depyrogenation is accomplished by using (1N) NaOH at elevated temperatures as required. Cassettes are stored in 0.1N NaOH.

The Hydrosart® Membrane

Hydrosart® is a stabilized cellulose-based membrane that has been optimized for use in the biotechnological and pharmaceutical industries. The Hydrosart® membrane is a stable polymer (created by a Sartorius patented process) which is compatible with a wide range of chemical agents and stable within a broad pH range. It is also an extremely hydrophilic and neutral membrane, making it non-protein binding and virtually nonfouling. It exhibits extremely high and consistent flux rates. Membrane regeneration, and depyrogenation is accomplished by using (1N) NaOH at elevated temperatures as required. Cassettes are stored in 0.1N NaOH.

Ordering Information

Available Slice 200 types and order numbers

Product Profile

Hydrosart® cassettes exhibit no adsorption of proteins, viruses, etc. Membrane retention is unaffected by repeated use. The Hydrosart® ultrafiltration cassette can be re-used without any loss of integrity or performance. "Out-of-the-box" performance is maintained with multiple uses. These features make the PESU and Hydrosart® membrane ideally suited to the biotechnological industry



Feature	Benefits
Low hold-up volume	Minimized working volume.
Low protein-binding	High product yield; Easily cleaned.
Wide pH and a wide variety of temperature range	Chemicals can be used for the removal of foulants.
High flow rates	Economical filtration runs.
Silicone sealing compound	No glues etc. Self Sealing.
Identical flow geometry and hydraulic dimensions as larger scale-up devices.	Straight line, scale-up.

Cut Off Pore Size	Hydrosart® 200 cm² Filter Area	Polyethersulfone 200 cm ² Filter
Area		
1 kD		3081460902ESG
2 kD	3081441902ESG	
5 kD	3081442902E-SG	3081462902ESG
8 kD		3081463402ESG
10 kD	3081443902ESG	3081463902ESG
30 kD	3081445902ESG	3081465902ESG
50 kD		3081465002ESG
100 kD	3081446802ESG	3081466802ESG
300 kD		3081467902ESG
0.1 μm		3081545802WSG
0.2 μm	3081860702WSG	
0.45 μm	3081860602WSG	

Sartocon® Slice 200 Stainless Steel Holder. Low Hold-up Volume Crossflow Holder for Sartocon® Slice 200 Cassettes



Sartocon® Slice 200 Holder

The Sartocon® Slice 200 stainless steel holder is optimized for the use of up to two Slice 200 Crossflow cassettes (max. 0.04 m²). It is designed for low volume applications from 100 ml to 5 l.

Target use

- Product discovery
- Pre-clinical trials
- Small pilot lots

The Slice 200 holder uses female stainless steel Luer Lock connectors. This ensures a safe and reliable connection to additional equipment. The stainless steel Luer Lock thread even allows the use of polypropylene adapters without the risk of damaging. The feed and retentate ports and the two filtrate ports are located on one side. In combination with the small footprint design, this provides a compact system with low minimum working volume. The adjustable feet guarantee a firm stand of the holder on the bench.

The bores of the ports are widened up to the cassette side to avoid air locks and to ensure proper cleaning of the Slice 200 system.

Technical Data

Holder Hold-up volume Feed Retentate ports	< 2 ml
Holder Hold-up volume permeate ports	< 2 ml
Maximum number of cassettes	2 Slice 200 cassettes (200 cm ² each)
Dimensions L f W f H [mm]	160 f 120 f 275
Weight [kg]	5.8

Ordering Informations and Accessories

1752501	Slice 200 stainless steel holder
17521023	Torque wrench
17521022	Hexagon nut
17525001	Pressure gauge, 0-6 bar, oil damped
17525002	Luer lock adapter kit



Sartoflow® Slice 200 Benchtop Crossflow System

Design Description

The Family of Sartorius benchtop crossflow systems feature the latest advances in crossflow technology from Sartorius.

The Sartoflow® Slice 200 benchtop system is designed around our Sartocon® Slice 200 (filter area: 200 cm²) cassette and is perfectly suited for R&D, process development, pre-clinical and small pilot lots.

The Sartoflow® Slice 200 benchtop features:

- Sartocon® Slice 200 cassette holder which fits up to two Sartocon® Slice 200 filter cassettes
- 500 ml feed reservoir with sealed cap
- 900 rpm magnetic stirrer
- Peristaltic pump
- Three pressure transmitters
- Display of process parameters (pressures, TMP, flow rates, volume)
- 3 modes of operation (manual | TMP control | constant flow)
- 5 built-in independent alarms
- Win Wedge PC interface software with custom Excel macros for data logging process analysis complete with graphs.

17525SYS-BT1	Sartoflow® Slice 200 benchtop system (120 V)
17525SYS-BT2	Sartoflow® Slice 200 benchtop system (220 V)
17525SP-01	3 Pack of pressure transmitters
17525SP-02	Spare parts kit (replacement leur valves and fittings)



Filter Papers (Including Thimbles, Glass and Quartz Microfiber Filters)



The state of the s



Introduction

Nowadays, high-grade filter papers are indispensable for routine work in laboratory applications. Sartorius Stedim Biotech supplies you with a broad range of filter papers for myriad filtration tasks and supports you in solving all your filtration challenges.

Ash-free Filter Papers

for Quantitative and Gravimetric Analyses

These filter papers are used for quantitative and gravimetric analyses as well as for pressure or vacuum filtration. They are made out of 100% cotton linters with an alphacellulose content of > 98% and are washed out with acid to make the papers ashless and achieve high purity.

Wet-strengthened Filter Papers for Qualitative Analyses

These qualitative filter papers are essentially used for analytical purposes and routine analyses, whenever no gravimetric analyses are required. They are wet-strengthened and can be used for pressure and vacuum filtration. They are made of refined pulp and linters with an > 95% alpha-cellulose content with an ash content < 0.1%.

High-purity Filter Papers for Qualitative Analyses

These paper grades are used for analytical purposes that require a low ash content. Grades 292 and 292a are especially suitable for soil analyses because they are low in nitrogen. For phosphate or sodium determination, we recommend grades 131 and 132.

Smooth Filter Paper for Qualitative-technical Analyses

These filter papers are used for routine analyses like clarification, determination of substances, but also as discs with a center hole for technical applications.

Crêped Filter Papers for Qualitative-technical Analyses

Crêped filter papers are mostly used for the rapid filtration of relatively coarse precipitates; because of their crêped structure they provide a larger filtration area than smooth filter paper.

Boards

for the Filtration and Absorption of Liquids

Among other applications, these boards are used for the filtration of cooking and transformer oils, galvanic baths and as base paper for further impregnation with certain reagents, cytocards or fragrance test cards.

Seed Testing Papers

These papers satisfy the requirements for the determination of germination capability according to ISTA (International Seed Test Association) and are ideal for ensuring an optimal moisture content for the most diverse types of seeds and germination forms. Their pH ranges between 6.0 and 7.5, they are wet-strengthened and their special structure prevents fine seed roots from growing through the paper.

Filter Papers for the Sugar Industry

In the sugar industry, filter papers are used in laboratories to assay sugar beet or cane sugar. These papers are wet-strengthened and either smooth or crêped; they are made of cellulose or a mixture of cellulose and diatomaceous earth. Grade 100/N is not only supplied as discs or folded filters, but also on rolls for VENEMA systems.

Surface Protection Paper

LabSorb and LabSorb Ultra are highly absorptive grades of paper coated on one side with polyethylene. Used with the cellulose side up, the paper absorbs liquids, which are stopped by the polyethylene layer and thus prevented from soaking through. Used with the polyethylene side up, the papers are highly useful for recovery of valuable or toxic liquids.

Phase Separating Paper

Grade 480 is impregnated with a stabilized silicon, thus rendering it hydrophobic: It retains water, but allows solvents to flow through. The flow stops automatically when the entire solvent has passed through. In many applications, this phase separator paper eliminates the need to use separating funnels.

Diatomaceous Earth Filter Paper

Grade 470 papers are made of cellulose and diatomaceous earth and offer a much better separating capability than pure cellulose papers at the same rate of filtration. This grade quickly retains the finest particles at high flow rates.

Sample Carrier Paper

Grade TFN is made from pure cotton linters without any additives. This sample carrier material is intended for absorbing and transporting human bodily fluids and or as a carrier for in-vitro diagnostic tests. For example, it is used to perform screening tests for hereditary diseases and metabolic disorders such as phenylketonuria (Guthrie test). Grade TFN papers comply with the requirements of EC Directive 98/79/EC, Annex I and III (other IVD) and is recommended for applications in accordance with the CLSI-LA4-A5:2007 standard.

Nonwovens

These nonwoven grades are made of rayon or polyester and are available in different weights. They are usually sold on rolls – as nonwoven rayon (viscose), but can also be supplied on request as discs or sheets.

Weighing Paper

Grade 605 weighing paper is made of transparent smooth parchment that is ideal for the weighing of viscous, semi-crystalline or solid substances.

Lens Cleaning Paper

Grade 2113 lens cleaning paper is a thin, non-linting silk tissue paper used for cleaning very sensitive surfaces, such as optical glasses or lenses without scratching them.

Extraction Thimbles

Sartorius Stedim Biotech thimbles are supplied in three different thimble designs to cover the majority of application areas. These cellulose or glass microfiber thimbles are primarily used in Soxhlet extraction units to extract defined substances from solids for further analyses. Quartz microfiber thimbles are preferred for emission control due to their high temperature resistance. They are supplied in a large variety of diameters and lengths.

Blotting Papers

These blotting papers are made from the purest raw materials with the maximum degree of absorptiveness and cellulose content.

Chromatography Papers

Chromatography papers are made of 100% cotton linters. These highly pure papers are not only ideal for chromatography, but also for a wide range of absorption applications like those common in the life sciences and diagnostics.

Glass Microfiber Filters Without Binder

Binder-free glass microfiber filters are recommended for analytical and gravimetric analyses and also as prefilters. These filters combine fast flow rates with high load capacity and the retention of very fine particles; they are biologically inert and resistant to most chemicals.

Glass Microfiber Filters With Binder

These filters are mostly used for monitoring air and gas. They are manufactured with synthetic binding agents to ensure that the filter has a defined strength. They are mechanically and chemically stable and – depending on the binding agent used – are either hydrophobic or hydrophilic.

Quartz Microfiber Filters

These quartz microfiber filters are free of glass fibers and binding agents. They are especially suited for emission monitoring at temperatures of up to 900 °C and wherever filters of the highest purity are needed. They are available in two grades:

- Grade T 293, quartz microfiber filters unconditioned
- Grade MK 360, quartz microfiber filters conditioned (heat pre-treated); certificate on trace elements available for every







Chemical Compatibility 1. Filter Materials and Mini Cartridges

	Cellulose Acetate	Cellulose Nitrate	Reg. Cellulose	PTFE	Poly- amide	Glass Fiber	Polycar- bonate	Polyether- sulfone	Sartobran® P Cartridge	Sartofluor® Cartridge
Solvents	111	113	184	118	250	134	230	154		
Acetone	-	-	•	•	-	•	0	-	-	E
Acetonitrile	?	?	•	•	-	?	?	•	?	?
Gasoline	•	•	•	•	•	•	•	•	٧	_
Benzene	•	•	•	•	•	•	?	•	-	_
Benzyl alcohol	0	0	•	•	•	•	?	-	0	•
n-Butyl acetate	0	-	•	•	•	•	•	•	E	?
n-Butanol	•	•	•	•	•	•	•	•	•	•
Cellosolve	•	-	•	•	?	•	-	•	-	_
Chloroform	-	•	•	•	•	•	-	-	-	_
Cyclohexane	0	0	•	•	?	•	•	-	0	V
Cyclohexanone	_	-	•	•	•	•	?	?	-	_
Diethylacetamide	-	-	•	•	•	•	?	?	-	?
Diethyl ether	•	_	•	•	•	•	•	?	_	_
Dimethyl formamide	_	_	0	•	0	•	_	?	_	•
Dimethylsulfoxide	_	_	•	•	•	•	_	_	_	•
Dioxane	_	_	•	•	•	•	_	•	_	•
Ethanol, 98%	•	0	•	•	•	•	•	•	•	•
Ethyl acetate	_	_	•	•	•	•	?	-	-	_
Ethylene glycol	•	0	•	•	?	•	•	•	•	•
Formamide	?	?	?	•	?	•	_	?	_	•
Glycerin	•	•	•	•	•	•	•	•	•	•
n-Heptane	•	•	•	•	?	•	?	?	•	V
n-Hexane	•	•	•	•	•	•	•	?	٧	_
Isobutanol	0	0	•	•	•	•	•	?	_	•
Isopropanol	•	0	•	•	•	•	•	•	•	•
Isopropyl acetate	0	_	•	•	?	•	?	•	_	•
Methanol, 98%	•	_	•	•	?	•	•	•	•	•
Methyl acetate	_	_	•	•	•	•	?	_	_	•
Methylene chloride	_	0	•	•	•	•	_	_	_	_
Methyl ethyl ketone	_	_	•	•	•	•	?	_	_	•
Methyl isobutyl ketone	•	_	•	•	•	•	?	?	_	_
Monochlorobenzene	•	•	•	•	•	•	_	?	V	V
Nitrobenzene	•	0	•	•	•	•	_	?	_	_
n-Pentane	•	•	•	•	•	•	•	?	V	V
Perchloroethylene	•	•	•	•	•	•	•	?	V	V
Pyridine	_	_	•	•	•	•	_	_	_	_
Carbon tetrachloride	0	•	•	•	•	•	?	•	_	?
Tetrahydrofuran	_	_	•	•	•	•	_	_	_	_
Toluene	•	•	•	•	•	•	?	•	_	_

Key to symbols see next page.

	Cellulose Acetate	Cellulose Nitrate	Reg. Cellulose	PTFE	Poly- amide	Glass Fiber	Polycar- bonate	Polyether- sulfone	Sartobran® P Cartridge	Sartofluor® Cartridge
Solvents	111	113	184	118	250	134	230	154		
Trichloroethane	0	•	•	•	?	•	?	?	_	?
Trichloroethylene	•	•	•	•	•	•	-	•	-	?
Xylene	•	•	•	•	•	•	•	•	-	-
Acids										
Acetic acid, 25%	•	•	•	•	0	?	0	•	•	?
Acetic acid, 96%	_	_	•	•	_	?	?	•	_	•
Hydrofluoric acid, 25%	•	0	0	•	_	?	•	?	_	_
Hydrofluoric acid, 50%	•	0	_	•	_	?	•	?	_	_
Perchloric acid, 25%	_	0	0	•	_	?	?	?	_	•
Phosphoric acid, 25%	•	0	0	•	_	?	?	?	•	•
Phosphoric acid, 85%	0	0	0	•	_	?	-	?	_	V/E
Nitric acid, 25%	_	0	-	•	_	?	•	•	_	V
Nitric acid, 65%	_	_	_	•	_	?	•	•	_	_
Hydrochloric acid, 25%	_	0	_	•	_	?	•	•	_	V/E
Hydrochloric acid, 37%	_	-	-	•	_	?	•	•	_	V/E
Sulfuric acid, 25%	-	0	0	•	-	•	?	•	-	•
Sulfuric acid, 98%	_	-	-	•	_	?	-	?	_	-
Trichloroacetic acid, 25%	-	0	•	•	-	?	?	?	-	•
Bases										
Ammonium, 1N	•	•	0	•	•	•	-	•	E	•
Ammonium hydroxide, 25%	_	0	_	0	•	0	_	•	-	•
Potassium hydroxide, 32%	_	-	0	•	0	0	_	•	_	•
Sodium hydroxide, 32%	_	-	0	•	0	0	-	•	_	•
Sodium, 1N	0	-	0	•	•	•	-	•	-	•
Aqueous Solutions										
Formalin, 30%	0	•	0	•	0	•	•	•	-	•
Sodium hypochlorite, 5%	•	0	•	•	0	•	?	?	-	•
Hydrogen peroxide, 35%	•	•	0	•	0	?	?	?	•	•

Key to Symbols

○ = limited compatibility? = not tested • = compatible

- = not compatible

E = compatible after replacing silicone O-ring with an EPDM O-ring V = compatible after replacing the silicone O-ring with a Viton O-ring

Contact time: 24 hours at 20 °C

Chemical compatibilities can be influenced by various factors. Therefore, we recommend that you confirm compatibility with the liquid you wish to filter by performing a trial filtration run before you begin with actual filtration.

2. Filter Holder, Cartridge Housing and O-Ring Materials

Solvents	Glass	Poly- carbonate	Poly- propylene	PTFE	Stainless Steel	EPDM O-Ring	PTFE O-Ring	Silicone O-Ring	Viton O-Ring
Acetone	•	0	•	•	•	•	•	-	-
Acetonitrile	•	?	•	•	•	0	•	-	•
Gasoline	•	0	•	•	•	-	•	-	•
Benzene	•	-	-	•	•	-	•	-	•
Benzyl alcohol	•	-	•	•	•	0	•	•	•
n-Butyl acetate	•	-	0	•	•	•	•	-	-
n-Butanol	•	•	•	•	•	•	•	•	•
Cellosolve	•	-	-	•	•	0	•	-	_
Chloroform	•	-	-	•	•	-	•	-	•
Cyclohexane	•	0	•	•	•	-	•	-	•
Cyclohexanone	•	_	•	•	•	_	•	_	_
Diethylacetamide	•	-	?	•	•	?	•	•	_
Diethyl ether	•	-	0	•	•	-	•	-	_
Dimethyl formamide	•	-	•	•	•	•	•	0	-
Dimethylsulfoxide	•	?	?	•	•	?	•	0	_
Dioxane	•	-	0	•	•	•	•	_	_
Ethanol, 98%	•	•	•	•	•	•	•	•	•
Ethyl acetate	•	_	•	•	•	•	•	_	_
Ethylene glycol	•	•	•	•	•	•	•	•	•
Formamide	•	_	•	•	•	•	•	_	0
Glycerin	•	0	•	•	•	•	•	•	•
n-Heptane	•	•	•	•	•	-	•	•	•
n-Hexane	•	•	•	•	•	-	•	-	•
Isobutanol	•	•	•	•	•	•	•	•	•
Isopropanol	•	0	•	•	•	•	•	•	•
Isopropyl acetate	•	•	•	•	•	•	•	-	_
Methanol, 98%	•	-	•	•	•	•	•	•	•
Methyl acetate	•	?	•	•	•	•	•	-	-
Methylene chloride	•	-	-	•	•	-	•	-	0
Methyl ethyl ketone	•	-	•	•	•	•	•	-	-
Methyl isobutyl ketone	•	-	?	•	•	-	•	-	-
Monochlorobenzene	•	-	•	•	•	-	•	-	•
Nitrobenzene	•	-	0	•	•	-	•	-	-
n-Pentane	•	•	•	•	•	-	•	-	•
Perchloroethylene	•	-	0	•	•	-	•	-	•
Pyridine	•	-	0	•	•	-	•	-	-
Carbon tetrachloride	•	-	0	•	•	-	•	-	•
Tetrahydrofuran	•	-	0	•	•	-	•	-	-
Toluene	•	-	•	•	•	-	•	-	0

Key to symbols see next page.

Solvents	Glass	Poly- carbonate	Poly- propylene	PTFE	Stainless Steel	EPDM O-Ring	PTFE O-Ring	Silicone O-Ring	Viton O-Ring
Trichloroethane	•	-	?	•	•	-	•	-	•
Trichloroethylene	•	-	-	•	•	-	•	-	•
Xylene	•	-	0	•	•	-	•	-	0
Acids									
Acetic acid, 25%	•	•	•	•	•	•	•	•	-
Acetic acid, 96%	•	-	•	•	•	•	•	?	-
Hydrofluoric acid, 25%	-	-	•	•	_	0	•	-	0
Hydrofluoric acid, 50%	-	_	•	•	_	0	•	-	0
Perchloric acid, 25%	•	0	•	•	_	•	•	-	•
Phosphoric acid, 25%	•	0	•	•	0	•	•	_	•
Phosphoric acid, 85%	•	0	•	•	0	•	•	_	•
Nitric acid, 25%	•	_	•	•	_	0	•	-	•
Nitric acid, 65%	•	_	_	•	_	_	•	_	•
Hydrochloric acid, 25%	•	0	•	•	_	0	•	-	•
Hydrochloric acid, 37%	•	_	•	•	_	•	•	-	•
Sulfuric acid, 25%	•	•	•	•	0	•	•	_	•
Sulfuric acid, 98%	•	_	_	•	_	_	•	_	•
Trichloroacetic acid, 25%	•	0	•	•	-	•	•	-	-
Bases									
Ammonium, 1N	•	-	•	•	•	•	•	-	-
Ammonium hydroxide, 25%	•	-	•	•	•	•	•	•	-
Potassium hydroxide, 32%	•	-	•	•	•	•	•	0	0
Sodium hydroxide, 32%	•	-	•	•	•	•	•	0	•
Sodium, 1N	•	-	•	•	•	•	•	•	•
Aqueous Solutions									
Formalin, 30%	•	•	•	•	•	•	•	0	•
Sodium hypochlorite, 5%	•	•	•	•	•	•	•	•	•
Hydrogen peroxide, 35%	•	•	•	•	•	•	•	•	•

Key to Symbols

• = compatible

 \circ = limited compatibility

- = not compatible

? = not tested

Contact time: 24 hours at 20 $^{\circ}\text{C}$

Chemical compatibilities can be influenced by various factors. Therefore, we recommend that you confirm compatibility with the liquid you wish to filter by performing a trial filtration run before you begin with actual filtration.

3. Ready-to-connect Filtration Units

Solvents	Midisart® 2000	Minisart®	Minisart® HY	Minisart® RC	Minisart® SRP	Sartobran® 300	Sartobran® P Capsule	Sartofluor® Capsule	Sartolab® P20
Acetone	•	-	-	•	-	-	-	•	_
Acetonitrile	•	-	?	•	•	?	?	?	?
Gasoline	•	•	•	•	•	•	•	•	0
Benzene	•	-	-	?	•	_	-	0	_
Benzyl alcohol	•	?	?	?	•	0	0	•	_
n-Butyl acetate	•	-	-	?	•	•	•	•	_
n-Butanol	•	0	0	•	•	•	•	•	•
Cellosolve	0	_	_	•	0	_	_	0	_
Chloroform	•	-	-	•	•	_	_	•	_
Cyclohexane	•	-	-	?	•	0	0	•	0
Cyclohexanone	•	-	-	?	•	-	-	•	_
Diethylacetamide	•	-	-	•	•	_	_	•	_
Diethyl ether	•	?	?	?	•	0	0	•	_
Dimethyl formamide	•	_	_	?	•	_	_	•	_
Dimethylsulfoxide	•	_	_	•	•	_	_	•	_
Dioxane	•	_	_	•	•	_	_	0	_
Ethanol, 98%	•	_	_	•	•	•	•	•	•
Ethyl acetate	•	0	0	•	•	_	_	0	_
Ethylene glycol	•	?	?	•	•	•	•	•	•
Formamide	•	?	?	?	•	?	?	•	_
Glycerin	•	•	•	?	•	•	•	•	0
n-Heptane	•	•	•	?	•	•	•	•	•
n-Hexane	•	•	•	•	•	•	•	•	•
Isobutanol	•	0	0	•	•	0	0	•	0
Isopropanol	•	0	0	_	•	•	•	•	·
Isopropyl acetate	•	0	0	?	•	0	0	•	0
Methanol, 98%	•	_	_	•	•	•	•	•	_
Methyl acetate	•	-	-	?	•	_	_	•	_
Methylene chloride	•	_	_	•	•	_	_	0	_
Methyl ethyl ketone	•	_	_	•	•	_	_	•	_
Methyl isobutyl ketone	•	?	?	?	•	?	?	•	_
Monochlorobenzene	•	?	?	?	•	•	•	•	_
Nitrobenzene	•	?	?	?	•	0	0	•	_
n-Pentane	•	•	•	•	•	•	•	•	•
Perchloroethylene	•	0	0	?	•	0	0	•	_
Pyridine	•	_	_	?	•	_	_	•	_
Carbon tetrachloride	•	0	0	?	•	0	0	•	_
Tetrahydrofuran	•	_	_	•	•	_	_	0	_
Toluene	•	-	-	•	•	•	•	•	-

Key to symbols see next page.

Solvents	Midisart® 2000	Minisart®	Minisart® HY	Minisart® RC	Minisart® SRP	Sartobran® 300	Sartobran® I Capsule	P Sartofluor® Capsule	Sartolab® P20
Trichloroethane	•	0	0	•	•	?	?	•	-
Trichloroethylene	0	?	?	?	0	-	-	-	-
Xylene	•	-	-	•	•	0	0	•	-
Acids									
Acetic acid, 25%	•	0	0	?	?	•	•	•	•
Acetic acid, 96%	•	-	-	?	•	-	-	•	-
Hydrofluoric acid, 25%	•	0	0	?	•	•	•	•	-
Hydrofluoric acid, 50%	•	0	0	?	•	-	-	•	-
Perchloric acid, 25%	•	?	?	?	•	-	-	•	-
Phosphoric acid, 25%	•	•	•	?	•	•	•	•	•
Phosphoric acid, 85%	_	?	?	?	-	0	0	-	0
Nitric acid, 25%	•	-	-	?	•	-	-	•	-
Nitric acid, 65%	•	-	-	?	•	-	-	0	-
Hydrochloric acid, 25%	•	-	-	?	•	-	-	•	-
Hydrochloric acid, 37%	•	-	-	?	•	-	-	•	-
Sulfuric acid, 25%	•	-	-	?	•	-	-	•	-
Sulfuric acid, 98%	•	-	-	?	•	-	-	•	-
Trichloroacetic acid, 25%	•	-	-	•	•	-	-	•	-
Bases									
Ammonium, 1N	•	•	•	?	•	•	•	•	-
Ammonium hydroxide, 25%	•	0	0	?	•	0	0	•	-
Potassium hydroxide, 32%	•	-	-	?	•	-	-	•	-
Sodium hydroxide, 32%	•	-	-	?	•	-	-	•	-
Sodium, 1N	•	0	0	?	•	0	0	•	-
Aqueous Solutions									
Formalin, 30%	•	-	-	?	•	0	0	•	0
Sodium hypochlorite, 5%	•	•	•	?	•	_	-	•	•
Hydrogen peroxide, 35%	•	•	•	?	•	•	•	•	•

Key to Symbols

• = compatible

o = limited compatibility

– not compatible

? = not tested

Contact time: 24 hours at 20 °C Chemical compatibilities can be influenced by various factors. Therefore, we recommend that you confirm compatibility with the liquid you wish to filter by performing a trial filtration run before you begin with actual filtration.





Ultrafiltration & Sample Preparation

/ivaspin 500	132
.4-Well Ultrafiltration Frame : ind Fast Protein Concentration ligh in Throughput Format	
/ivaspin 2	134
Centrisart® I	136
/ivaspin 4	137
/ivaspin 6	139
/ivaspin 15	141
/ivaspin 15R	143
/ivaspin 20	144
/ivaclear Centrifugal Filters	147
/ivacell 70	148
/ivacell 100	151
/ivacell 250	154
/ivaflow 50	156
/ivaflow 200	158
/ivapore Solvent Absorption	160
Ultrafiltration Membrane Filte from PES 146, CTA 145 and RC 144 for the Concentratio Purification and Removal of Proteins	d
/ivacon® 500 – For DNA Samp Desalting and Concentration	ole 164
/ivacon® 2 – For DNA Sample Desalting and Concentration	166
/ivapure® – Ion Exchange Protein Purification Products	168
/ivawell Vac Vacuum	
Manifold Systems	172
/ivawell Vac 8-Strip Plate	174
/ivapure® mini maxiprep Protein A & G Spin Columns	176
/ivapure® mini maxiprep MC spin Columns	178
/ivapure® Anti-HSA/IgG Kits - or Human Albumin and Iuman Albumin/IgG Depletion	
/ivapure® C18 ⁄licro Spin Columns	180
Adenovirus Purification with /ivapure® AdenoPACK kits	181
entivirus Purification with /ivapure® LentiSELECT Kit	184
JV-Vis Spectrophotometer	186

Vivaspin 500



100 μl to 500 μl Samples

Vivaspin 500 µl centrifugal filter units offer a simple, one step procedure for sample preparation. They can effectively be used in a fixed angle rotors accepting 2.2 ml centrifuge tubes.

The patented vertical membrane design and thin channel filtration chamber (US 5,647,990), minimises membrane fouling and provides high speed concentrations, even with particle laden solutions.

Technical Specifications Vivaspin 500

Concentrator capacity	Swing bucket rotor Fixed angle rotor	Do not use 500 μl	
Dimensions	Total length Width Active membrane area Hold-up volume, membrane and support Dead stop volume	50 mm 11 mm 0.5 cm ² : < 5 μl 5 μl	
Materials of construction	Body Filtrate vessel Concentrator cap Membrane	Polycarbonate Polypropylene Polycarbonate Polyethersulfone	

Equipment Required Vivaspin 500

Centrifuge	Rotor type Minimum rotor angle	Fixed angle 40°
	Rotor cavity	To fit 2.2 ml (11 mm) conical
		bottom tubes
	Maximum speed	15,000 g

Vivaspin 500 Polyethersulfone	Pack Size	Prod. No.
3,000 MWCO	25	VS0191
3,000 MWCO	100	VS0192
5,000 MWCO	25	VS0111
5,000 MWCO	100	VS0112
10,000 MWC0	25	VS0101
10,000 MWC0	100	VS0102
30,000 MWC0	25	VS0121
30,000 MWC0	100	VS0122
50,000 MWC0	25	VS0131
50,000 MWC0	100	VS0132
100,000 MWCO	25	VS0141
100,000 MWCO	100	VS0142
300,000 MWCO	25	VS0151
300,000 MWCO	100	VS0152
1,000,000 MWCO	25	VS0161
1,000,000 MWCO	100	VS0162
0.2 μm	25	VS0171
0.2 μm	100	VS0172
Starter pack (5 of each 5 k, 10 k, 30 k, 50 k, 100 k)	25	VS01S1

24-well Ultrafiltration Frame Safe and Fast Protein Concentration in High Throughput Format

The unique and re-usable 24-well is designed to be fitted with up to 24 individual Vivaspin 500 ultrafiltration devices. The vertical membrane design and built in dead stop pocket inherent to all Vivaspin devices allow fast and safe high throughput concentration of 24 samples per plate.

The 24-well ultrafiltration frame and the supplied collection plates can effectively be used in a swing-out rotor for stacked deep well plates.

Vivaspin 500-HT

Vivaspin 500-HT centrifugal concentrators are designed for use with the Vivaspin 24-well ultrafiltration frame. The cap strips allow simple and convenient processing of 2-48 samples in parallel using a multiwell plate rotor accepting 2 stacked deep multiwell plates per bucket, and capable of spinning at up to 1,500 g.

Traditional Vivaspin 500 devices can be used in the 24-well ultrafiltration frame as well for a larger MWCO option.





Technical Specifications 24-well Ultrafiltration Frame

Centrifuge requirements	Rotor type Maximum speed	Swing-out multiwell plate rotor accepting stacked deep well plates 1,500 g
Dimensions	Frame dimension L f W f H Max. height of frame plus filtrate collection plate	128 f 85 f 25 mm 49 mm
Materials of construction	Frame Filtrate collection plate	Acetal Polystyrene
Concentrate recovery	Pipette type Recommended tip	Fixed or variable volume Thin gel loader type

	Pack Size	Prod. No.
24-well ultrafiltration frame (includes 2 collection plate)	2	VW24HT051
24-well filtrate collection plate	12	VW24PS0212
Vivaspin 500 High Throughput (HT) Polyethersulfone (includes 120 cap strips) 10,000 MWCO 30,000 MWCO	480 480	VS01HT01 VS01HT21

Vivaspin 2 Choice of Membranes



0.4-2 ml Samples

The Vivaspin 2 bridges the gap between the 500 µl and 4 ml centrifugal concentrators. This device combines the speed of the classic Vivaspin products with low internal surface and membrane area for superior recoveries from very dilute solutions.

Available with a choice of PES, Cellulose Triacetate and Hydrosart® membranes, Vivaspin 2 offers the highest flexibility for process optimisation.

Also unique to the Vivaspin 2, is the choice of directly pipetting the concentrate from the dead stop pocket built into the bottom of the concentrator, or alternatively reverse spinning into the concentrate recovery cap which can then be sealed for storage. Both methods result in near total concentrate recoveries.

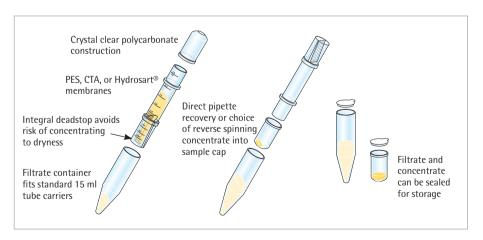
Technical Specifications Vivaspin 2

Concentrator capacity	Swing bucket rotor Fixed angle rotor	3 ml 2 ml
Dimensions	Total length Width Active membrane	126 mm 17 mm
	area Hold-up volume of membrane Dead stop volume	1.2 cm² <10 μl 8 μl
Materials of construction	Body Filtrate vessel Concentrator cap Membrane	Polycarbonate Polycarbonate Polycarbonate PES, CTA, HY

Equipment Required Vivaspin 2

CentrifugeRotor typeSwing bucketFixed angleMinimum rotor angle-25°Rotor cavityTo fit 15 ml (17 mm)To fit 15 ml (17 mm)conical bottom tubesconical bottom tubesMaximum speed4,000 g12,000 g*

^{*} Please note, devices with membrane MWCO >100 kDa need to be processed at lower g forces. See data sheets for details.



Ordering Information

Vivaspin 2 Polyethersulfone	Pack Size	Prod. No.
3,000 MWCO	25	VS0291
3,000 MWC0	100	VS0292
5,000 MWCO	25	VS0211
5,000 MWCO	100	VS0212
10,000 MWCO	25	VS0201
10,000 MWCO	100	VS0202
30,000 MWCO	25	VS0221
30,000 MWCO	100	VS0222
50,000 MWCO	25	VS0231
50,000 MWCO	100	VS0232
100,000 MWCO	25	VS0241
100,000 MWCO	100	VS0242
300,000 MWCO	25	VS0251
300,000 MWCO	100	VS0252
1,000,000 MWCO	25	VS0261
1,000,000 MWCO	100	VS0262
0.2 μm	25	VS0271
0.2 μm	100	VS0272
Starter pack (5 of each 5 k, 10 k, 30 k, 50 k, 100 k)	25	VS02S1

Vivaspin 2 Cellulose Triacetate	Pack Size	Prod. No.
5,000 MWCO	25	VS02U1
5,000 MWCO	100	VS02U2
10,000 MWCO	25	VS02V1
10,000 MWCO	100	VS02V2
20,000 MWCO	25	VS02X1
20,000 MWCO	100	VS02X2

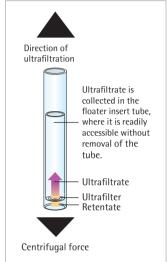
Vivaspin 2 Hydrosart®	Pack Size	Prod. No.
2,000 MWCO	25	VS02H91
2,000 MWCO	100	VS02H92
5,000 MWCO	25	VS02H11
5,000 MWCO	100	VS02H12
10,000 MWCO	25	VS02H01
10,000 MWCO	100	VS02H02
30,000 MWCO	25	VS02H21
30,000 MWCO	100	VS02H22

Ordering Tips

- Choose a membrane pore size at least 50% smaller than the size of the molecule to be retained.
- Usually choose Polyethersulfone membranes for fastest concentrations.
- Usually choose Cellulose Triacetate for Protein Removal|Ultrafiltrate recovery.
- Usually choose Hydrosart® membranes for highest recovery with Ig fractions.

Centrisart® I





0.5-2.5 ml Samples

Centrisart® I is a ready to use unit for small volume centrifugal ultrafiltration to separate proteins from low molecular weight substances in biological samples.

Centrisart® I features a unique design, ultrafiltration in the opposite direction to the centrifugal force. This is so effective in preventing premature blockage of the filter that even whole blood samples can be deproteinized. The ultrafiltrate is collected in the floater insert tube, where it is readily accessible without removing the tube.

Typical Applications Include:

- Drug binding studies
- Determination of metabolites in serum
- Protein removal from blood samples
- Cleaning of liposomes
- Virus removal

Technical Specifications Centrisart® I

Concentrator capacity	Swing bucket rotor Fixed angle rotor	2.5 ml 2.5 ml
Dimensions	Total length Width Active membrane area Hold-up volume of membrane Dead stop volume	93 mm 14 mm 0.79 cm ² < 5 μl 100 μl
Materials of construction	Centrifuge tube Floater tube Cap Membrane	Polystyrene Cellulose propionate Polyethylene CTA, PES

Equipment Required Centrisart® I

CentrifugeRotor typeSwing bucketFixed angleMinimum rotor angle-25°Rotor cavityTo fit 15 ml (17 mm)To fit 15 ml (17 mm)conical bottom tubesconical bottom tubesMaximum speed2,500 g2,000 g

	Pack Size	Prod. No.
5,000 MWCO CTA	12	13229-E
10,000 MWCO CTA	12	13239-E
20,000 MWCO CTA	12	13249-E
100,000 MWCO PES	12	13269-E
300,000 MWCO PES	12	13279-E
Starter pack (3 units each of 5k, 10k, 20k, 100k)	12	13209-E

Vivaspin 4

1-4 ml Samples

Vivaspin 4 ml concentrators are disposable ultrafiltration devices for the concentration of biological samples. Maximum initial sample volumes range from 1 ml to 4 ml. They can be effectively used in either swing bucket or fixed angle rotors accepting 15 ml centrifuge tubes.

The patented vertical membrane design and thin channel filtration chamber (US 5,647,990) minimises membrane fouling and provides high speed concentrations, even with particle laden solutions.

Vivaspin 4 is available with the high flux polyethersulfone membrane range which is recommended for most solutions.



Technical Specifications Vivaspin 4

Concentrator capacity	Swing bucket rotor	4 ml
	Fixed angle rotor	4 ml
Dimensions	Total length	122 mm
	Width	17 mm
	Active membrane area	2.0 cm ²
	Hold-up volume of	
	membrane	< 10 µl
	Dead stop volume	20 μΙ
Materials of construction	Body	Polycarbonate
	Filtrate vessel	Polypropylene
	Concentrator cap	Polycarbonate
	Membrane	Polyethersulfone

Equipment Required Vivaspin 4

Centrifuge

- Rotor type Minimum rotor angle
- Rotor cavity
- Maximum speed

Swing bucket

To fit 15 ml (17 mm) conical bottom tubes

4,000 g

Fixed angle

To fit 15 ml (17 mm) conical bottom tubes

10,000 g*

^{*} Please note, devices with membrane MWCO >100 kDa need to be processed at lower g forces. See data sheets for details.

25	VS0413
	V 3U413
100	VS0414
25	VS0403
100	VS0404
25	VS0423
100	VS0424
25	VS0433
100	VS0434
25	VS0443
100	VS0444
25	VS0473
100	VS0474
25	VS04S3
	100 25 100 25 100 25 100 25 100 25 100 25 100

Vivaspin 6

2-6 ml Samples

Vivaspin 6 ml concentrators have been developed to offer increased volume flexibility and performance.

Vivaspin 6 can process an impressive 6 ml in either swing bucket or fixed angle rotors accepting standard 15 ml conical bottom test tubes.

The Vivaspin 6 features twin vertical membranes for unparalleled filtration speeds and 100 f plus concentrations. Remaining volume is easy to read off the printed scale on the side of the concentrator and the modified dead stop pocket further simplifies direct pipette recovery of the final concentrate.



Technical Specifications Vivaspin 6

• •		
Concentrator capacity	Swing bucket rotor Fixed angle rotor	6 ml 6 ml
Dimensions	Total length Width Active membrane area Hold-up volume of membrane Dead stop volume	122 mm 17 mm 2.5 cm ² < 10 μl 30 μl
Materials of construction	Body Filtrate vessel Concentrator cap Membrane	Polycarbonate Polycarbonate Polypropylene Polyethersulfone

Equipment Required Vivaspin 6

Centrifuge		
■ Rotor type	Swing bucket	Fixed angle
■ Minimum rotor angle	_	25°
■ Rotor cavity	To fit 15 ml (17 mm) conical bottom tubes	To fit 15 ml (17 mm) conical bottom tubes
Maximum speed	4,000 g	10,000 g*

^{*} Please note, devices with membrane MWCO >100 kDa need to be processed at lower g forces. See data sheets for details.

Vivaspin 6 Polyethersulfone	Pack Size	Prod. No.
3,000 MWCO	25	VS0691
3,000 MWCO	100	VS0692
5,000 MWCO	25	VS0611
5,000 MWCO	100	VS0612
10,000 MWCO	25	VS0601
10,000 MWCO	100	VS0602
30,000 MWCO	25	VS0621
30,000 MWCO	100	VS0622
50,000 MWCO	25	VS0631
50,000 MWCO	100	VS0632
100,000 MWCO	25	VS0641
100,000 MWCO	100	VS0642
300,000 MWCO	25	VS0651
300,000 MWCO	100	VS0652
1,000,000 MWCO	25	VS0661
1,000,000 MWCO	100	VS0662
0.2 μm	25	VS0671
0.2 μm	100	VS0672
Starter pack (5 of each 5 k, 10 k, 30 k, 50 k, 100 k)	25	VS06S1

Vivaspin 15

2-15 ml Samples

The Vivaspin 15 concentrator is a disposable ultrafiltration device for use in swing bucket centrifuges accommodating 50 ml tubes. Vivaspin 15 is used for the concentration of biological samples in the 2–15 ml range. The innovative design (US Patent no. 5,647,990, second patent pending), simplicity, speed and exceptional concentrate recoveries are the main features of the concentrator.

In a single spin, 15 ml solutions can be concentrated up to 300 f. Samples can be typically concentrated in 10–30 minutes with macromolecular recoveries in excess of 95%. The longitudinal membrane location and adjacent thin channel, provide optimum cross flow conditions even for particle laden solutions, the centrifugal force pulling particles and solids away from the membrane to the bottom of the device. Macromolecules collect in an impermeable 50 μ l concentrate pocket integrally moulded below the membrane surface, thereby eliminating the risk of filtration to dryness.



Technical Specifications Vivaspin 15

Concentrator capacity	Swing bucket rotor Fixed angle rotor	15 ml 8 ml
Dimensions	Total length Width Active membrane area Hold up volume of membrane	76 mm 25.5 mm 4 cm ² < 20 μl
	Dead stop volume	50 μl
Materials of construction	Body Filtrate vessel Concentrator cap Membrane	Polycarbonate Polypropylene Polycarbonate Polyethersulfone

Equipment Required Vivaspin 15

Centrifuae

Centrituge		
■ Rotor type	Swing bucket	Fixed angle
Minimum rotor angle	_	25°
Rotor cavity	To fit 50 ml (17 mm)	To fit 50 ml (17 mm)
	conical bottom tubes	conical bottom tubes
Maximum speed	3,000 g*	3,000 g

^{*} Please note, devices with membrane MWCO > 100 kDa need to be processed at lower g forces. See data sheets for details.

Ordering Information – Requires 50 ml Centrifuge Tubes

Vivaspin 15 Polyethersulfone	Pack Size	Prod. No.
5,000 MWCO	10	VS1511
5,000 MWCO	40	VS1512
10,000 MWCO	10	VS1501
10,000 MWCO	40	VS1502
30,000 MWCO	10	VS1521
30,000 MWCO	40	VS1522
50,000 MWCO	10	VS1531
50,000 MWCO	40	VS1532
100,000 MWCO	10	VS1541
100,000 MWCO	40	VS1542
Starter pack (2 of each 5 k, 10 k, 30 k, 50 k, 100 k)	10	VS15S1

Accessories

Conical bottom 50 ml tubes and lids	100	VSA001
Conical bottom 50 ml tubes and lids	40	VSA002

Vivaspin 15R

2-15 ml Samples

Vivaspin 15R is the latest member of the Vivaspin product family with all the unique features of Sartorius Stedim Biotech concentrators including a patented vertical membrane and a dead stop. Vivaspin 15R is targeting the volume segment 2 to 15 ml with a modified regenerated cellulose membrane; Hydrosart®. This membrane is ideal where extremely high recovery with very low adsorption is needed, for example in applications such as desalting and concentration of lg fractions.

- Ultimate recovery at low adsorption (95–98%)
- Extremely short concentration time (30 f in 15 min.)
- Convenient application protocol with easy handling
- Easy scale-up to Vivaflow 200 with Hydrosart® membrane for volumes up to 5 litres
- Very small hold up volume (< 20 μl)</p>



Technical Specifications Vivaspin 15R

Concentrator capacity	Swing bucket rotor Fixed angle rotor	15 ml 12.5 ml
Dimensions	Total length Width Active membrane area Hold up volume of membrane Dead stop volume	116 mm 30 mm 3.9 cm ² < 20 µl 30 µl
Materials of construction	Body Filtrate vessel Concentrator cap Membrane	Polycarbonate Polypropylene Polycarbonate Hydrosart®

Equipment Required Vivaspin 15R

Centrifuge

Rotor type	Swing bucket	Fixed angle
■ Minimum rotor angle	-	25°
Rotor cavity	To fit 50 ml (30 mm)	To fit 50 ml (30 mm)
	conical bottom tubes	conical bottom tubes
■ Maximum speed	3,000 g	6,000 g

Vivaspin 15R Hydrosart®	Pack Size	Prod. No.
2,000 MWCO	12	VS15RH91
2,000 MWCO	48	VS15RH92
5,000 MWCO	12	VS15RH11
5,000 MWCO	48	VS15RH12
10,000 MWCO	12	VS15RH01
10,000 MWCO	48	VS15RH02
30,000 MWCO	12	VS15RH21
30,000 MWCO	48	VS15RH22

Vivaspin 20





5-20 ml Samples

Vivaspin 20 ml centrifugal concentrators have been developed to offer increased volume flexibility and performance.

Vivaspin 20 handles up to 20 ml in swing bucket centrifuges and 14 ml in 25° fixed angle rotors accepting 50 ml centrifuge tubes.

Featuring twin vertical membranes for unparalleled filtration speeds the Vivaspin 20 can achieve 100 f plus concentrations.

Remaining volume is easy to read off the printed scale on the side of the concentrator and the modified dead stop pocket further simplifies direct pipette recovery of the final concentrate.

More Process Flexibility

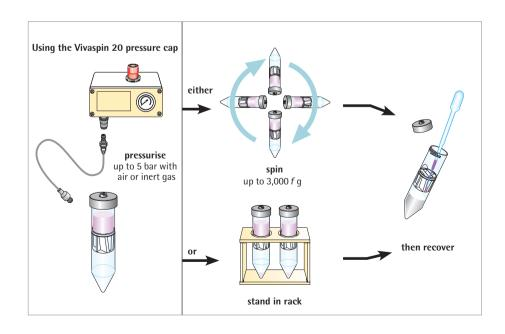
Vivaspin 20 is available with unique accessories and operating methods that are designed to provide more process flexibility and further time saving.

Gas Pressure Filtration

When an appropriate centrifuge is unavailable, or for single sample processing, Vivaspin 20 can be filled with up to 15 ml and then pressurised for bench top concentration. For even faster processing, gas pressure can be combined with centrifugal force. "Pressure-fugation" is particularly suitable for difficult or viscous samples such as serum, or when using a low process temperature which reduces filtration speed, and generally when minimum process time is essential.

Technical Specifications Vivaspin 20

Concentrator capacity	Swing bucket rotor Fixed angle rotor With pressure head	20 ml 14 ml 15 ml
Dimensions	Total length Width Active membrane area Hold up volume of membrane Dead stop volume	116 mm 125 mm with pressure head 30 mm 6.0 cm ² < 20 µl 50 µl
Materials of construction	Body Filtrate vessel Concentrator cap Pressure head Membrane	Polycarbonate Polycarbonate Polypropylene Acetal aluminium Polyethersulfone



Desalting with Vivaspin 20

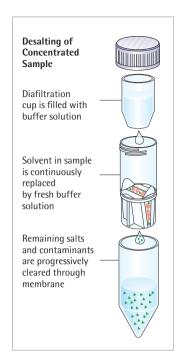
In this procedure following concentration, a diafiltration cup is filled with buffer and then spun one time to achieve 98% salt removal. This compares to the need for two spins to achieve the same result with the traditional refill and re-spin procedure.

The improved performance is due to the constant washing action of the buffer solution in the diafiltration cup as it replaces solvent and salts as they pass through the ultrafiltration membrane.

Equipment Required Vivaspin 20

Centrifuge					
■ Rotor type	Swing bucket	Fixed angle			
■ Minimum rotor angle	-	25°			
■ Rotor cavity	To fit 50 ml (30 mm)	To fit 50 ml (30 mm)			
	conical bottom tubes	conical bottom tubes			
Maximum speed	5,000 g*	8,000 g*			
Optional Pressure Accessories	Optional Pressure Accessories				
Air pressure controller (APC) complete with pr	Prod no. VCA002				
regulator, over-pressure safety valve, female					
Sartorius Stedim Biotech pressure products and 1 m extension					
line (4 mm pneumatic tubing) with male and female					
connectors and 1 m of 6 mm inlet tubing					
Charge valve		Prod. no. VCA005			
VS20 pressure head		Prod. no. VCA200			

^{*} Please note, devices with membrane MWCO >100 kDa need to be processed at lower g forces. See data sheets for details.



Vivaspin 20 Polyethersulfone	Pack Size	Prod. No.
3,000 MWCO	12	VS2091
3,000 MWCO	48	VS2092
5,000 MWCO	12	VS2011
5,000 MWCO	48	VS2012
10,000 MWCO	12	VS2001
10,000 MWCO	48	VS2002
30,000 MWCO	12	VS2021
30,000 MWCO	48	VS2022
50,000 MWCO	12	VS2031
50,000 MWCO	48	VS2032
100,000 MWCO	12	VS2041
100,000 MWCO	48	VS2042
300,000 MWCO	12	VS2051
300,000 MWCO	48	VS2052
1,000,000 MWCO	12	VS2061
1,000,000 MWCO	48	VS2062
0.2 μm	12	VS2071
0.2 μm	48	VS2072
Starter pack (2 of each 5 k, 10 k, 30 k, 50 k, 100 k, 0.2 um)	12	VS20S1

Vivaspin 20 Accessories

Air pressure controller (APC)	1	VCA002
Charge valve for pressure head	1	VCA005
Diafiltration cups	12	VSA005
Female connector	1	VCA010
Male connector	1	VCA011
4 mm OD pneumatic tube (3 m)	1	VCA012
Vivaspin 20 pressure head	1	VCA200

Vivaclear Centrifugal Filters

Vivaclear centrifugal filters are disposable microfiltration devices for the fast and reliable clarification|filtration of biological samples in the range 100 μ l to 500 μ l. They can be used in fixed angle rotors accepting 2.2 ml centrifuge tubes.

Product Features

- High-flux Polyethersulphone membrane
- **0.8** μm pore size
- Low hold up volume (< 5 μl)
- Fast and reproducible performance

Applications

- Clarification of samples before loading onto Vivapure® protein purification spin columns
- Removal of particles and participates
- Filtration of plasma and serum
- Filtration of cells or cell debris



Technical Specifications

Rotor	40–45° Fixed angle roto	40–45° Fixed angle rotor 500 μl	
Pore size	0.8 μm		
Dimensions	Total length Filtrate collection	43 mm	
	tube diameter	11 mm	
	Active membrane area Hold-up volume,	0.34 cm ²	
	membrane plus support	< 5 μΙ	
	Maximum RCF	2,000 f g	
Materials of construction	Body Membrane Filtrate collection tube	Polypropylene Polyethersulphone Polypropylene	

Ordering Information	Pack Size	Cat. No
Vivaclear Mini 0.8 μm PES	100	VK01P042

Vivacell 70





10-70 ml Samples

Vivacell 70 combines the ease of use of centrifugal devices with the flexibility and control provided by pressurised ultrafiltration cells. Vivacell 70 is inexpensive, quick and easy to assemble, requires no tubing connections or stirring mechanisms and can be adapted to equipment availability or to specific user preferences.

For convenience, simply spin in a large capacity centrifuge (rotors accepting 250 ml bottles). For highest speeds particularly with difficult samples, pressurise the device with air or inert gas before centrifuging.

For more process control or for single samples, combine gas pressure with a gentle orbital shake, or you can even pressurise and then leave standing on a bench top or in a refrigerator for highest simplicity with minimum equipment requirements.

The longitudinal membrane inhibits fouling, whilst the built-in dead stop will hinder further concentration when residual volume drops below 150 µl.



- Process convenience
- Low shear, no foaming
- Less visual control

Pressurise

- Simplicity and highest process control
- Ideal for refrigerated use
- Slower concentrations

Pressure-shake

- Speed and process control
- Ideal for single samples
- If left unattended can concentrate to dryness

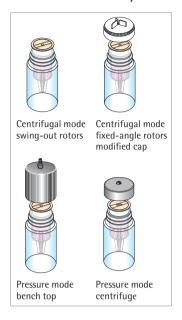
Pressure-fuge

- Fastest processing
- Ideal with low MWCO or with difficult solutions
- Less visual control

Technical Specifications Vivacell 70

Concentrator capacity	Swing bucket rotor	70 ml
. ,	Fixed angle rotor	50 ml
	With pressure head	70 ml
	With pressure-fuge head	50 ml
Dimensions	Total length	119 mm standard centrifugal
		185 mm with pressure head
		125 mm with pressure fuge head
	Width	62 mm
	Active membrane area	20 cm ²
	Hold up volume of membrane	< 200 μl
	Dead stop volume	150 μΙ
Operating requirements	Rotor type	Swing bucket or fixed angle
	Minimum rotor angle	25°
	Rotor cavity	To fit 250 ml (62 mm)
		centrifuge bottles
	Maximum speed	1,000 g
	Maximum pressure	5 bar 75 psi
Materials of construction	Maximum pressure Body	5 bar 75 psi Polycarbonate
Materials of construction	'	• •
Materials of construction	Body Filtrate vessel Concentrator cap	Polycarbonate
Materials of construction	Body Filtrate vessel Concentrator cap Pressure head pressure	Polycarbonate Polycarbonate Santoprene
Materials of construction	Body Filtrate vessel Concentrator cap	Polycarbonate Polycarbonate

Total Process Flexibility



Vivacell 70 Polyethersulfone – Concentrator Bodies with Polycarbonate Filtrate Bottles	Pack Size	Prod. No.
5,000 MWC0	2	VS6011
10,000 MWCO	2	VS6001
30,000 MWC0	2	VS6021
50,000 MWC0	2	VS6031
100,000 MWCO	2	VS6041
0.2 μm	2	VS6071
Vivacell 70 Polyethersulfone – Concentrator Body Only		
5,000 MWCO	10	VS6012
10,000 MWCO	10	VS6002
30,000 MWCO	10	VS6022
50,000 MWCO	10	VS6032
100,000 MWCO	10	VS6042
D.2 μm	10	VS6072
Vivacell 70 Accessories		
Air pressure controller (APC) complete with pressure gauge, regulator, over-pressure safety valve, female connector to Sartorius Stedim Biotech pressure products and 1 m extension line (4 mm pneumatic tubing) with male and female connectors and 1 m of 6 mm inlet tubing	1	VCA002
250 ml centrifuge bottle – standard caps	4	VSA003
Modified caps for use in fixed angle rotors with 250 ml centrifuge bottles	2	VCA004
Charge valve for pressure-fuge head	1	VCA005
Replacement seals for pressure-fuge head (VCA701)	10	VCA007
- emale connector	1	VCA010
Male connector	1	VCA011
4 mm pneumatic tubing (3 m)	1	VCA012
Vivacell 70 pressure head with reservoir and filtrate bottle (bench top use)	1	VCA700

VCA701

2

Vivacell 70 pressure-fuge head (for use in centrifuge)

Vivacell 100

20-100 ml Samples

Vivacell 100 is the latest member of the Vivacell family and bridges the volume range between the Vivacell 70 and the Vivacell 250.

Vivacell 100 is a unique and innovative concentrator for volumes from 20 ml to 100 ml, which utilizes pressure, centrifuge or pressure-shake to rapidly concentrate even samples with very high particle loading.

Vivacell 100 is designed for centrifugal concentration of samples up to 100 ml which makes it the largest centrifugal unit available. At the same time, the new construction design allows for maximum centrifugal force of 4,000 *f* g to be used for even faster concentration.

Vivacell 100 Utilizes:

- Pressure
- Centrifuge
- Pressure-shake

Vivacell 100, when used as a centrifugal device, fits only into swing bucket rotors accepting 250 ml bottles.

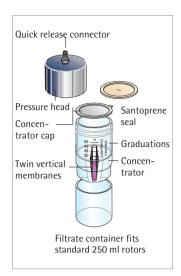
Vivacell 100 units can also be used for single or extremely sensitive samples in the pressurized mode only and left on the bench or placed on a laboratory shaker for faster concentration. It can also be kept in a pressurized mode in the refrigerator. Handling is made easy by use of quick connectors. In whichever mode Vivacell 100 is used, the vertical membrane design inhibits membrane fouling while the built-in dead stop impedes concentration to dryness and loss of sample.

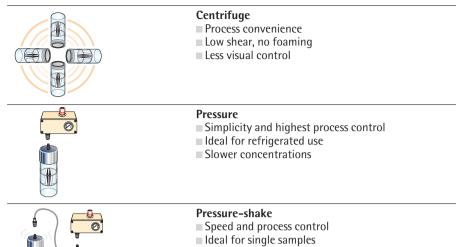




Technical Specifications Vivacell 100

Concentrator capacity	Swing bucket rotor With pressure head	90 ml 98 ml
Dimensions	Total length	123 mm centrifugal 197 mm with pressure head
	Width	62 mm
	Active membrane area Hold up volume of	23.5 cm ²
	membrane	< 250 μΙ
	Dead stop volume	350 μΙ
Operating requirements	Rotor type Rotor cavity	Swing bucket To fit 250 ml (62 mm) centrifuge bottles (maximum cavity depth 105 mm)
	Maximum speed Maximum pressure	2,000 g 5 bar 75 psi
Materials of construction	Body Filtrate vessel Concentrator cap Pressure head Membrane	Polycarbonate Polycarbonate Santoprene Acetal Polyethersulfone





Vivacell 100 Polyethersulfone with Polypropylene Concentrator Cap	Pack Size	Prod. No.
5,000 MWCO	2	VC1011
5,000 MWC0	10	VC1012
10,000 MWCO	2	VC1001
10,000 MWCO	10	VC1002
30,000 MWCO	2	VC1021
30,000 MWCO	10	VC1022
50,000 MWCO	2	VC1031
50,000 MWCO	10	VC1032
100,000 MWCO	2	VC1041
100,000 MWCO	10	VC1042
300,000 MWC0	2	VC1051
300,000 MWC0	10	VC1052
1,000,000 MWC0	2	VC1061
1,000,000 MWC0	10	VC1062
0.2 μm	2	VC1071
0.2 μm	10	VC1072

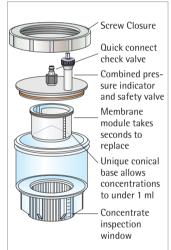
Accessories	Pack Size	Prod. No.
Air pressure controller (APC) complete with pressure gauge, regulator, over-pressure safety valve, female connector, 1 m extension line (4 mm pressure tubing) with male and female connectors and 1 m of 6 mm inlet tubing	1	VCA002
Plastic pipettes	100	VPA005
Female connector	1	VCA010
Male connector	1	VCA011
4 mm pressure tubing (3 m)	1	VCA012
Santoprene replacement seals	10	VCA014
Vivacell 100 pressure head with replacement seals (5)	1	VCA800

Vivacell 250









50-250 ml Samples

The Vivacell 250 is a totally new concept for the concentration of larger biological samples. This product offers numerous advantages when compared to stirred cells.

- One size handles a volume range from under 50 ml to 250 ml.
- Use free standing on a bench top or in a refrigerator for maximum simplicity, or use on laboratory shaker for fastest concentrations.
- The unique conical dead stop built into the bottom of the membrane insert allows concentrations to under 1 ml.
- The gentle vortex action controls membrane polarisation whilst greatly reducing the shear effects typical of stirring mechanisms.
- Set up or membrane replacement takes just a few seconds. Quick connect fittings and simple screw closure further enhance ease of use.

Unique membrane module takes seconds to replace. Concentrate can be easily monitored through the graduated inspection window.

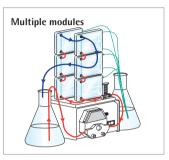
Technical Specifications Vivacell 250

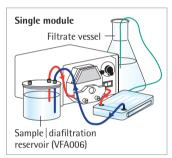
Concentrator capacity Max pressure	250 ml 4 bar 60 psi	
Dimensions	Width Height (incl. pressure indicator) Active membrane area Hold-up vol. memb. & support Dead stop volume	40 cm ²
Materials of construction	Screw closure Pressure head Quick release connector Concentrator body sleeve Filtrate container	Acetal Acetal Acetal Polycarbonate Polycarbonate

Vivacell 250	Pack Size	Prod. No.
Vivacell 250 complete with pressure head, pressure indicator over-pressure release valve, quick release connection to APC, 2 sample reservoirs, filtrate container & insert tool	1	VCA25
Vivacell 250 Polyethersulfone Inserts		
5,000 MWCO	5	VC2511
10,000 MWCO	5	VC2501
30,000 MWCO	5	VC2521
50,000 MWCO	5	VC2531
100,000 MWCO	5	VC2541
0.2 μm	5	VC2571
Accessories Air pressure controller (APC) complete with pressure gauge, regulator, over-pressure safety valve, female connector to Sartorius Stedim Biotech pressure products and 1 m extension line (4 mm pneumatic	1	VC25S1 VCA002
tubing) with male and female connector and 1 m of 6 mm inlet tubing Replacement pressure indicator over- pressure relief valve	1	VCA008
Vivacell 250 maintenance kit (includes one sample reservoir and filtrate container, and 0-ring seals for pressure head)	1	VCA009
Female connector	1	VCA010
Male connector	1	VCA011
4 mm OD pressure tubing (3 m)	1	VCA012
Replacement pressure head & screw closure	1	VCA015

Vivaflow 50







100 ml to 5 Litres

The novel Vivaflow 50 system (patents pending) provides a standard of ease of use, performance, flexibility and economy which is unrivalled by any laboratory or pilot scale filtration system on the market.

Unique Features

- Thin channel flip-flow recirculation path provides high cross flow velocities with minimum pump requirements.
- No need for pressure holders.
- Crystal clear for simple control of remaining hold up and membrane status.
- Unique Interlocking modules with series connectors for easy scale up.
- Disposable.

Unique Performance

- A single 50 cm² module will typically reduce 500 ml to less than 15 ml in under 50 minutes.
- Less than 10 ml minimum system recirculation for highest concentrations.
- Less than 500 μl non recoverable hold up volume.
- Near total recoveries achievable with a single 10 ml rinse.

Unique "flip-flow" thin channel flow path results in high turbulence and linear velocity for exceptional flux even at high concentrations

Technical Specifications Vivaflow 50

Dimensions	Overall L f H f W Channel W f H Active membrane area Hold up volume (module) Minimum recirculation volume Non recoverable hold-up	107 f 84 f 25 mm 15 f 0.3 mm 50 cm ² 1.5 ml < 10 ml < 0.5 ml
Operating conditions	Pump flow Maximum pressure Maximum temperature	200-400 ml/min 3 bar 45 psi 60 °C
Materials of construction	Main housing Flow channel Membrane support Seals and O-rings Pressure indicator Flow restrictor Fittings Tubing	Polycarbonate TPX (PMP) TPX (PMP) Silicone Polypropylene, SS spring Polypropylene Nylon PVC (medical grade)

Vivaflow 50 Modules Include Filtrate Tube,

Size 16 Peristaltic Tubing, Flow Restrictor and Fittings	Pack Size	Prod. No.
3,000 MWCO PES	2	VF05P9
5,000 MWCO PES	2	VF05P1
10,000 MWCO PES	2	VF05P0
30,000 MWCO PES	2	VF05P2
50,000 MWCO PES	2	VF05P3
100,000 MWCO PES	2	VF05P4
1,000,000 MWCO PES	2	VF05P6
0.2 μm PES	2	VF05P7
10,000 MWCO RC	2	VF05C0
100,000 MWC0 RC	2	VF05C4



Vivaflow 50 Complete System Comprises

Pump (240 V), Easy load pump head (size 16), tubing, 500 ml sample diafiltration reservoir, module stand, pressure indicator, T connectors, series interconnectors	1	VFS502
Pump (115 V), Easy load pump head (size 16), tubing, 500 ml sample diafiltration reservoir, module stand, pressure indicator, T connectors, series interconnectors	1	VFS504

Vivaflow 50 PVC Tubing and Fittings

3 3	
Size 16 PVC pump tubing (3 metres, 3.2 f 1.6 mm)	VFA004
Flow restrictor set (2 f 0.4, 0.6 and 0.8 mm)	VFA009
T connectors for running 2 stacks (2 pieces)	VFA030
Series interconnectors (6 pieces)	VFA031
Female luer fittings (10 pieces)	VFA032
VF50 tubing Kit (2 f 1 m size 16 PVC tubing with inlet fittings, 2 f 50 cm size 16 PVC tubing with 0.6 mm flow restrictors, 1 f series interconnector)	VFA034
Flow restrictor 0.6 mm (6 pieces)	VFA035

VivaFlow 50 Accessories

Masterflex economy drive variable speed peristaltic pump (240 V)	VFP001
Masterflex economy drive variable speed peristaltic pump (115 V)	VFP002
500 ml sample and or diafiltration reservoir	VFA006
Masterflex easy load pump head – size 16	VFA012
Vivaflow 50 stand	VFA016
Pressure indicator (1-3 bar)	VFA020

Vivaflow 200



0.5 to 5 Litres

Concentrate 250 ml to under 20 ml in just a few minutes or concentrate one litre 50 times in less than 30 minutes. Alternatively, use two Vivaflow 200's in parallel and concentrate 5 litres in under 75 minutes.

Near total sample recoveries can be expected with most solutions.

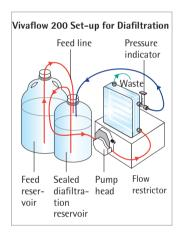
The economical standard package comes complete with tubing, pressure indicator, flow restrictor and high pressure pump tubing. All you need is a peristaltic pump capable of handling 6.4 mm OD (size 16) tubing. Should your pump head require larger tubing, link your own peristaltic tube up to the standard product, using the interconnector provided.

Two modules in parallel will concentrate 5 litres in under 75 minutes

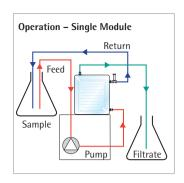


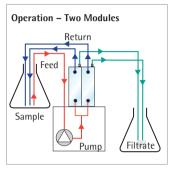
Technical Specifications Vivaflow 200

Overall L f H f W Channel W f H Active membrane area Hold up volume (module) Min. recirculation volume Non recoverable hold-up	126 f138 f38 mm 10 f 0.4 mm 200 cm ² 5.3 ml < 20 ml < 2 ml
Main housing Flow channel Membrane support Seals and O-rings Pressure indicator Flow restrictor Fittings Tubing	Acrylic Acrylic Polypropylene Silicone Polypropylene, SS spring Polypropylene Nylon PVC (medical grade)
Pump flow Maximum pressure Maximum temperature	200-400 ml/min 4 bar 60 psi 60 °C
	Channel W f H Active membrane area Hold up volume (module) Min. recirculation volume Non recoverable hold-up Main housing Flow channel Membrane support Seals and O-rings Pressure indicator Flow restrictor Fittings Tubing Pump flow Maximum pressure



Vivaflow 200 Modules Include Pressure Indicator, Flow Restrictor and Size 16 PVC Peristaltic Tubing and Fittings	Pack Size	Prod. No.
2,000 MWCO Hydrosart®	1	VF20H9
3,000 MWCO PES	1	VF20P9
5,000 MWCO PES	1	VF20P1
10,000 MWCO PES	1	VF20P0
30,000 MWCO PES	1	VF20P2
50,000 MWCO PES	1	VF20P3
100,000 MWCO PES	1	VF20P4
0.2 μm PES	1	VF20P7
10,000 MWC0 RC	1	VF20C0
100,000 MWCO RC	1	VF20C4
5,000 MWCO Hydrosart®	1	VF20H1
10,000 MWCO Hydrosart®	1	VF20H0
30,000 MWCO Hydrosart®	1	VF20H2





Vivaflow 200 Complete System Comprises

Pump (240 V), Easy load pump head (size 16), tubing, 500 ml sample dia filtration reservoir	1	VFS202
Pump (115 V), Easy load pump head (size 16), tubing, 500 ml sample dia filtration reservoir	1	VFS204

Vivaflow 200 Accessories

Masterflex economy drive variable speed peristaltic pump (240 V)	VFP001
Masterflex economy drive variable speed peristaltic pump (115 V)	VFP002
500 ml sample and or diafiltration reservoir	VFA006
Masterflex easy load pump head – size 16	VFA012
Masterflex easy load pump head – size 15	VFA013

Vivaflow 200 Tubing and Fittings

Size 15 pvc pump tubing and Luer fittings (3 m, 4.8 f 2.6 mm)	VFA003
Size 16 pvc pump tubing and Luer fittings (3 m, 3.2 f 1.6 mm)	VFA004
Y connector (size 15 to 2 f size 16)	VFA005
Flow restrictor set (2 f 0.4, 0.6 and 0.8 mm)	VFA009
Female luer fittings size 16 (10 pieces)	VFA032
Flow restrictors 0.6 mm (6 pieces)	VFA035
Female luer fittings size 15 (10 pieces)	VFA036

Vivapore Solvent Absorption Concentrators



0.5 ml-20 ml Samples

With no need for additional equipment, pressure or vacuum, solvent absorption is the most economic and user friendly concentration technique available to the clinician and research scientist.


Just fill the unit with the solution to be concentrated, wait for the desired concentration level to be achieved and then pipette the concentrated sample from the bottom of the reservoir.

Vivapore is ideal for general purpose laboratory concentration or purification prior to further analysis. It is particularly suited for labile solutions that can denature with alternative shear or pressure inducing methods or that require processing in a cold room environment.

Vivapore concentrators extend the solvent absorption technique to a totally new level of performance, application potential and ease of use.



Vivapore 5



Vivapore 10|20

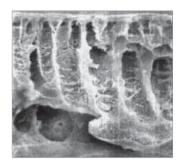
Technical Specifications

	Vivapore 5	Vivapore 10 20
Membrane material	PES	PES
Membrane MWCO	7,500	7,500
Membrane surface area	20 cm ²	28 cm ²
Reservoir material	SAN	SAN
Volume range	1–5 ml	2-10 ml 20 ml*
Minimum concentrate volume	50 μΙ	50 μΙ
Vivapore overall dimensions Width [mm] Height [mm]	42 82	46 100

Vivapore 5
Includes Stand and Recovery Pipettes

Includes Stand and Recovery Pipettes		
7,500 MWCO PES	4	VP0503
7,500 MWCO PES	30	VP0501
Requires Stand		
7,500 MWCO PES	100	VP0502
Vivapore 10 20 Includes Stand and Recovery Pipettes		
7,500 MWCO PES	4	VP2003
7,500 MWCO PES	30	VP2001
Requires Stand		
7,500 MWCO PES	100	VP2002
Vivapore Accessories		
Disposable stands for 4 units	6	VPA002
Plastic recovery pipettes (Vivapore 10 20)	100	VPA005
10 ml expansion reservoir (Vivapore 10 20)	10	VPA006
Plastic recovery pipettes (Vivapore 5)	100	VPA007

Ultrafiltration Membrane Filters from PES 146..., CTA 145... and RC 144... for the Concentration, Purification and Removal of Proteins



Polyethersulfone (PES)

This is a general purpose membrane that provides excellent performance with most solutions when retentate recovery is of primary importance. Polyethersulfone membranes exhibit no hydrophobic or hydrophillic interactions and are usually preferred for their low fouling characteristics, exceptional flux and broad pH range.

Cellulose Triacetate (CTA)

High hydrophilicity and very low non-specific binding characterize this membrane. Cast without any membrane support that could trap or bind passing microsolutes, these membranes are to be preferred for sample cleaning and protein removal and when high recovery of the filtrate solution is of primary importance.

Regenerated Cellulose (RC)

These membranes are also highly hydrophillic and are often preferred for their higher protein recovery when processing very dilute solutions. Resistance to autoclaving, ease of cleaning and extended chemical resistance also characterize this type of membrane.

Typical Performance for Polyethersulfone, Type 146

Thickness	120 μm	
pH range	1–14	
Waterflux	MWCO 10,000	0.2 ml/min/cm ²
Protein retention	Cytochrome C	95%

Specifications for Cellulose Triacetate, Type 145

Thickness	120 μm	
pH range	4-8	
Waterflux	MWCO 10,000	0.11 ml/min/cm ²
Protein retention	Cytochrome C	90%

Specifications for Regenerated Cellulose, Type 144

Thickness	180 μm	
pH range	1–13	
Waterflux	MWCO 10,000	0.08 ml/min/cm ²
Protein retention	Cytochrome C	99%

Order numbers see next page.

Order Numbers for Polyethersulfone Membrane Filters, Type 146

25 mm diameter	14629—25D 14639—25D	5,000 NMGT (MWCO), pack of 10 10,000 NMGT (MWCO), pack of 10
47 mm diameter	14609-047 D 14629-047 D 14639-047 D 14659-047 D 14650-047 D 14668-047 D 14679-047 D	1.000 MWCO, pack of 10 5.000 MWCO, pack of 10 10.000 MWCO, pack of 10 30.000 MWCO, pack of 10 50.000 MWCO, pack of 10 100.000 MWCO, pack of 10 300.000 MWCO, pack of 10
63 mm diameter	14629-63D 14639-63D 14659-63D 14668-63D	5,000 NMGT (MWCO), pack of 10 10,000 NMGT (MWCO), pack of 10 30,000 NMGT (MWCO), pack of 10 100,000 NMGT (MWCO), pack of 10
76 mm diameter	14629-76D 14639-76D	5,000 NMGT (MWCO), pack of 10 10,000 NMGT (MWCO), pack of 10

Order Numbers for Cellulose Triacetate Membrane Filters, Type 145

		* *
43 mm diameter	14549-43D	20,000 NMGT (MWCO), pack of 10
47 mm diameter	14529-047 D	5.000 MWCO, pack of 10
	14539-047 D	10.000 MWCO, pack of 10
	14549-047 D	20.000 MWCO, pack of 10
	14549-047 N	20.000 MWCO, pack of 100
50 mm diameter	14539-50D	10,000 NMGT (MWCO), pack of 10

Order Numbers for Regenerated Cellulose Membrane Filters, Type 144

oraci itamiocio ioi neg	eneratea denarose memorar	.e
25 mm diameter	14429—25D 14439—25D	5,000 NMGT (MWCO), pack of 10 10,000 NMGT (MWCO), pack of 10
47 mm diameter	14429-047 D 14439-047 D 14459-047 D	5.000 MWCO, pack of 10 10.000 MWCO, pack of 10 30.000 MWCO, pack of 10
63 mm diameter	14429—63D 14439—63D 14459—63D	5,000 NMGT (MWCO), pack of 10 10,000 NMGT (MWCO), pack of 10 30,000 NMGT (MWCO), pack of 10
76 mm diameter	14429-76D 14439-76D	5,000 NMGT (MWCO), pack of 10 10,000 NMGT (MWCO), pack of 10

Vivacon® 500 For DNA Sample Desalting and Concentration



Reproducible DNA and Protein Sample Desalting and Concentration

Vivacon® 500 centrifugal concentrators offer the optimal solution for DNA and protein concentration and buffer exchange applications. For optimal performance with very dilute samples, e.g. forensic samples, Vivacon® 500 is equipped with the patented regenerated cellulose membrane Hydrosart®.

High recoveries and excellent reproducibilities are paired with convenience offered by molecular weight cut-off printed on individual devices.

The possibility of a re-spin after sample processing assures complete concentrate recovery which is especially important when working with low sample concentrations.

New: Vivacon® 500-PCR Grade

When using DNA amplification technologies, any traces of DNA originating from the equipment have to be eliminated.

Vivacon® 500-PCR Grade units are treated with ethylene oxide (ETO) in a validated process in order to deactivate all traces of DNA that might interfere with subsequent amplification procedures.

Technical Specifications Vivacon® 500

Concentrator capacity	Fixed angle rotor	0.5 ml
Dimensions	Total length (concentration) Total length (back spin) Width Active membrane area Hold up volume of membrane and support Dead stop volume (40° rotor)	45 mm 47.5 mm 12.4 mm 0.32 cm ² < 5 μl 5 μl
Materials of construction	Body Filtrate vessel Membrane	Polycarbonate Polypropylene Hydrosart®

Conversion Table for Hydrosart® MWCO to Nucleotide Cut-off

Membrane	MWCO	Double-Stranded Nucleotide Cut-off [bp]
Hydrosart®	2 kDa	> 10
Hydrosart®	10 kDa	> 30
Hydrosart®	30 kDa	> 50
Hydrosart®	50 kDa	> 300
Hydrosart®	100 kDa	> 600

100,000 MWCO

Vivacon® 500	Pack Size	Prod. No.
2,000 MWC0	25	VN01H91
2,000 MWC0	100	VN01H92
10,000 MWC0	25	VN01H01
10,000 MWCO	100	VN01H02
30,000 MWCO	25	VN01H21
30,000 MWCO	100	VN01H22
50,000 MWCO	25	VN01H31
50,000 MWCO	100	VN01H32
100,000 MWCO	25	VN01H41
100,000 MWCO	100	VN01H42
Vivacon® 500 Sample Pack	Pack Size	Prod. No.
Sample Kit L (4 units each of 2, 10 and 30 K)	12	VN01HL12
Sample Kit H (4 units each of 30, 50 and 100 K)	12	VN01HH12
Vivacon® 500-PCR Grade Sample Pack	Pack Size	Prod. No.
30,000 MWC0	4	VN01H2-SETO
50,000 MWCO	4	VN01H3-SETO
100,000 MWCO	4	VN01H4-SETO
Vivacon® 500-PCR Grade	Pack Size	Prod. No.
30,000 MWCO	25	VN01H21ETO
30,000 MWC0	100	VN01H22ETO
30,000 MWC0	500	VN01H23ET0
50,000 MWCO	25	VN01H31ETO
50,000 MWC0	100	VN01H32ETO
50,000 MWCO	500	VN01H33ET0
100,000 MWCO	25	VN01H41ETO
100,000 MWCO	100	VN01H42ETO

500

VN01H43ETO

Vivacon® 2 For DNA Sample Desalting and Concentration



Reproducible DNA Sample Desalting and Concentration

Vivacon® 2 centrifugal concentrators offer the optimal solution for DNA and protein concentration and buffer exchange applications. For optimal performance with very dilute samples, e.g. forensic samples, Vivacon® 2 is equipped with the patented regenerated cellulose membrane Hydrosart®.

High recoveries and excellent reproducibilities are paired with convenience offered by volume graduation and molecular weight cut-off printed on individual devices.

The possibility of a re-spin after sample processing assures complete concentrate recovery which is especially important when working with low sample concentrations.

New: Vivacon® 2-PCR Grade

Vivacon® 2-PCR Grade units are treated with ethylene oxide (ETO) in a validated process in order to deactivate all traces of DNA that might interfere with subsequent amplification procedures.

Technical Specifications

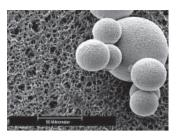
Concentrator capacity	Fixed angle rotor	2 ml
Dimensions	Total length (Concentration) Total length (Back-spin) Width Active membrane area Hold-up volume membrane and support Dead stop volume (25° rotor)	125 mm 115 mm 16 mm 0.95 cm ² 10 µl 55 µl
Materials of construction	Body Filtrate vessel Back spin vial Concentrator cap Membrane	Polycarbonate Polypropylene Polypropylene Polypropylene Hydrosart®

Pack Size	Prod. No.
25	VN02H91
100	VN02H92
500	VN02H93
25	VN02H01
100	VN02H02
500	VN02H03
25	VN02H21
100	VN02H22
500	VN02H23
25	VN02H31
100	VN02H32
500	VN02H33
25	VN02H41
100	VN02H42
500	VN02H43
	25 100 500 25 100 500 25 100 500 25 100 500 25 100 500

Vivacon® 2-PCR Grade	Pack Size	Prod. No.
30,000 MWCO	25	VN02H21ETO
30,000 MWCO	100	VN02H22ETO
30,000 MWCO	500	VN02H23ETO
50,000 MWCO	25	VN02H31ETO
50,000 MWCO	100	VN02H32ETO
50,000 MWCO	500	VN02H33ETO
100,000 MWCO	25	VN02H41ETO
100,000 MWCO	100	VN02H42ETO
100,000 MWCO	500	VN02H43ETO

Vivacon® 2-PCR Grade Sample Pack	Pack Size	Prod. No.	
30,000 MWC0	4	VN02H2-SETO	
50,000 MWCO	4	VN02H3-SETO	
100,000 MWC0	4	VN02H4-SETO	

Vivapure® Ion Exchange Protein Purification Products



Chromatography gel beads (right) are shown on top of a membrane adsorber in this SEM picture. The membrane adsorber pores are over 50 f larger than bead pores.

Fast and Easy-to-use Spin Columns Vivapure® Ion Exchange (IEX) spin columns

Vivapure® Ion Exchange (IEX) spin columns are centrifugal devices, incorporating Sartobind® Membrane Adsorber technology as their chromatography matrix. Vivapure® IEX spin columns make protein purification as easy as filtration. The devices are ready-to-use and do not bear the risk of running dry. For many protein purification applications, they can replace time-consuming and tedious column chromatography.

The rapid 1-2-3 bind-wash-elute protocol especially lends itself to screening applications, where many different samples are processed in parallel.

The Sartobind® Membrane Adsorber Matrix

Sartobind® IEX membrane adsorbers are based on stabilized regenerated cellulose and display a microporous structure with a pore size of $>3~\mu m$, which is orders of magnitude larger than conventional chromatographic gel materials. This allows molecules to be transported to the ligands immobilized on the membrane adsorber by convective flow, leading to very high flow rates.

Order No.	Kits	Quantity
VS-AVPQ020	Vivapure® AdenoPack 20	
VS-AVPQ022	Vivapure® AdenoPack 20 RT	
VS-AVPQ101	Vivapure® Adenopack 100	
VS-AVPQ102	Vivapure® Adeno PACK 100 RT*	
VS-AVPQ501	Vivapure® Adeno PACK 500	
VS-AVPQ502	Vivapure® AdenoPack 500 RT	
VS-LVPQ040	LentiSELECT 40	
90-KIT-01	Sartobind® Demo Kit	
1ZA0004	Adapter UNF 10–32 to Luer male, PEEK	1
1ZA0005	Adapter UNF 10–32 to Luer female, PEEK	1
17002140	Pair of Luer adapters, black Tefzel M6 thread	2
16517E	Syringe filter holders, 25 mm diameter, polycarbonate for filter or adsorber membrane	12
16214	Syringe filter holder 25 mm diameter, stainless steel for filter or adsorber membrane	1

8 Strips Spin Columns 1.4 mm Bed Height

Order No.	Vivawell	Quantity
VW08IS02	Vivawell 8 Strip S-IEX centrifugal purification strips	24 strips (2 plates)
VW08IQ02	Vivawell 8 Strip Q-IEX centrifugal purification strips	24 strips (2 plates)
VW08ID02	Vivawell 8 Strip D-IEX centrifugal purification strips	24 strips (2 plates)
Order No.	Vivapure® Mini Spin Columns	Spin Columns Centrifuge Tubes
VS-IX01SM24	Vivapure® S Mini M	24 48
VS-IX01SH24	Vivapure® S Mini H	24 48
VS-IX01QM24	Vivapure® Q Mini M	24 48
VS-IX01QH24	Vivapure® Q Mini H	24 48
VS-IX01DM24	Vivapure® D Mini M	24 48
VS-IX01DH24	Vivapure® D Mini H	24 48
Order No.	Vivapure® Maxi Spin Columns	Spin Columns Centrifuge Tubes
VS-IX20SM08	Vivapure® S Maxi M	8 16
VS-IX20SH08	Vivapure® S Maxi H	8 16
VS-IX20QM08	Vivapure® Q Maxi M	8 16
VS-IX20QH08	Vivapure® Q Maxi H	8 16
VS-IX20DM08	Vivapure® D Maxi M	8 16
VS-IX20DH08	Vivapure® D Maxi H	8 16

Related products for production Sartobind® SingleSep capsules

^{*} Vivapure® Adeno PACK RT does not contain Benzonase®



Vivawell 8-strip plate-300 μl

Membrane Availability

Functional Groups

Sulphonic acid (S)

Diethylamine (D)

Available Formats

Vivapure® IEX Products

Vivapure® Mini Spin Columns

Vivapure® Maxi Spin Columns

Vivawell 8-strip plates



	0
Vivapure® Mini-400 500 μl Binding capacities: 1–4 mg	

Performance Characteristics

Quaternary ammonium (Q)



Vivapure® Maxi-19 20 ml Binding capacities: 15-80 mg

Vivapure® Spin Columns	Protein Binding Capacity* [mg]	Max. Volume per Centrifuge Run Using a Swing-Out Rotor [ml]	Max. Volume per Centrifuge Using a Fixed Angle Rotor Run [ml]
Vivawell 8-strip	1	0.3	
Vivapure® Mini M	1	0.5	
Vivapure® Mini H	4	0.4	
Vivapure® Maxi M	15-20	20	10.5
Vivapure® Maxi H	60-80	19	10.5

Application

■ Sample fractionation ■ Purification condition scouting ■ Small scale purification

Ion Exchanger Type

■ Large scale sample fractionation

■ Polishing of His-tagged protein

Strong acidic cation exchanger:

Strong basic anion exchanger:

Weak basic anion exchanger:

One step protein purification concentration

■ High throughput application, where larger capacities are needed (e.g. high throughput applications for Vivapure® Mini)

> R-CH₂-SO₂-Na+ R-CH₂-N+-(CH₂)₂CI-

R-CH₂-NH⁺-(CH₂H₅)₂

Typical Applications

- Fractionation prior to further analysis e.g. 2D gels
- Scouting purification conditions for new protein preparation protocols
- Endotoxin removal
- Polishing His-tagged proteins after metal chelate chromatography
- Purification and concentration of proteins
- Removal of heme moiety from heme containing proteins

Detailed application notes are available on our website: www.sartorius-stedim.com

^{*} Actual yields depend on specific protein sample and selected pH and salt conditions. Yields established using 1 mg/ml BSA in 25 mM Tris/HCL pH 8.0 with Vivapure® Q & D spin columns and 1 mg/ml cytochrome c in 25 mM sodium acetate buffer pH 5.5 with Vivapure® S spin columns.

Prod. No.	Description	Spin Columns	Centrifuge Tubes
Vivapure® Mini Io	n Exchange Spin Columns (up to 0.5 ml)		
VS-IX01SQ16	Vivapure® Mini S&Q H starter kit	16	32
VS-IX01DM24	Vivapure® D Mini M	24	48
VS-IX01DH24	Vivapure® D Mini H	24	48
VS-IX01QM24	Vivapure® Q Mini M	24	48
VS-IX01QH24	Vivapure® Q Mini H	24	48
VS-IX01SM24	Vivapure® S Mini M	24	48
VS-IX01SH24	Vivapure® S Mini H	24	48
Vivapure® Maxi Io	n Exchange Spin Columns (up to 20 ml)		
VS-IX20DH08	Vivapure® D Maxi H	8	16
VS-IX20QM08	Vivapure® Q Maxi M	8	16
VS-IX20QH08	Vivapure® Q Maxi H	8	16
VS-IX20SM08	Vivapure® S Maxi M	8	16
VS-IX20SH08	Vivapure® S Maxi H	8	16

Vivawell 8-Strip		Pack Size
VW08ID02	Vivawell 8-Strip D	24
VW08IS02	Vivawell 8-Strip S	24
VW08I002	Vivawell 8-Strip 0	24

Vivawell Vac Vacuum Manifold Systems



Vivawell Vac 96 set-up

New Vivawell Vac 8 and Vivawell Vac 96 Vacuum Manifold Systems

The new Vivawell–Vac vacuum manifolds have been designed specifically for use with Vivawell Vac 8-strip units and plates.

The extra long drip nozzles on the 8-strip outlet eliminate gaps between the sample flow and receiver wells. This direct stacking prevents cross talk between individual wells. Vivawell Vac 96 can be easily conficured for both flow-to-waste and analyte collection.

The system is easy to use with quick release fitting and can be run without initial set up time.

The Vivawell Vac 8 and 96 vacuum manifold features:

- Cross-talk free filtration due to extra long drip nozzels
- Configurations for 1 ml and 2 ml collection plates with adaptor



Vivawell Vac 96

Specifications for Vivawell Vac 96

Manifold assembly	1
Quick release vacuum fitting	1
Control valve	1
Vacuum Tubing	1 m
Hose barb fitting	1



Vivawell Vac 8

Materials of Construction

Manifold Base + Adaptor ring	Acetal
Manifold Top Plate	Anodised Aluminium
O-ring	Silicone
Quick release vacuum fitting	Acetal
Manifold dimensions W f D f H [mm]	144 f 102 f 71



Vivawell Vac 8-strip plate

Ordering information	Description	Pack Size
VW96VAC01	Vivawell Vac 96	1
VW96VAA02	Vivawell Vac 96 liquid trap and reservoir	1
VW96VAA03	96 deep well collection plate 1 ml (square wells)	25
VW96VAA04	96 deep well collection plate 2 ml (square wells)	25
VW96VAA05	Replacement seal for Vivawell Vac 96	1

Required Equipment

Vivawell Vac 96	■ Vivawell Vac 8-strip plate
	Vacuum pump or vacuum source capable
	of applying vacuum at 10" Hg or higer

Specifications for Vivawell Vac 8

Manifold assembly	1
Quick release vacuum fitting	1
Control valve	1
Vacuum Tubing	1 m
Hose barb fitting	1
8-well collection strips (1.2 ml)	5
Single strip silicone gaskets	12

Materials of Construction

Manifold Base + Adaptor ring	Acetal
Manifold Top Plate	Clear acrylic
O-ring	Silicone
Quick release vacuum fitting	Acetal
Manifold dimensions W f D f H [mm]	105 f 80 f 58

Ordering Information	Description	Pack Size
VW08VAC01	Vivawell Vac 8	1
VW08VAA02	Vivawell Vac 8 liquid trap and reservoir	1
VW08VAA03	8 well collection strips 1.2 ml (round wells)	125
VW08VAA04	Replacement seal for Vivawell Vac8	1

Required Equipment

Vivawell Vac 8 ■ Vivawell Vac 8-strip units ■ Vacuum pump or vacuum source capable of applying vacuum at 10" Hg or higer

Vivawell Vac 8-Strip Plate



Vivawell Vac 8-strip plate



Vivawell Vac 8-strip plate on Vivawell Vac 96



Vivawell Vac 8-strip on Vivawell Vac 8

- For use with Vivawell Vac Vacuum manifold systems
- Optimal for high-throughput applications
- Flexibility in number of samples to be processed

Vivawell Vac 8-strips feature a modular design of individual 8-strip units set into a 96-well frame. A silicone gasket seals the plate set-up of 12 individual 8-strip units, for vacuum processing.

For large sample quantities, the full plate set-up can be processed quickly with Vivawell Vac 96.

Using Vivawell Vac 8, individual 8-strips can be run for medium throughput applications.

The Vivawell Vac 8-strip IEX plate is available with two different membrane functionalities and can be processed as a 96-well plate with the Vivawell Vac 96 (VW96VAC01) or as indiviual 8-strips with the Vivawell Vac 8 (VW08VAC01).

Membrane Availability

Functional Groups	Ion Exchange Type
Sulphonic acid (S)	Strong acidic cation exchanger R-CH ₂ -So ₃ -Na+
Quaternary ammonium (Q)	Strong basic anion exchanger R-CH ₂ -So ₃ -Na ⁺ -(CH ₂) ₂ Cl ⁻

Membrane Adsorber

Nominal pore size	3–5 μm (Large pore size prevents gel filtration effects and minimizes non-specific adsorption)
Thickness	230-320 μm
Amount of ionic groups (μ-Equivalents/ml)	145–218 μ-Equivalents/ml for monovalent ions (Q&S)
Working pH (Q&S)	2-12
Approximate pka of ionic groups	Q-11 S-1

Materials of Construction

Vivawell 8-strip IEX units	Polypropylene
Supporting matrix	Stabilized regenerated cellulose
Holding Frame	Polypropylene

Capacities and Dimensions

Device	Bed Volume [µl]	Membrane Area [cm²]
Vivawell Vac 8-strip	80	2.4

Ordering Information	Description	Pack Size
VW08IQ02V	Vivawell Vac 8-strip Q-IEX purification strips	24
VW08IS02V	Vivawell Vac 8-strip S-IEX purification strips	24

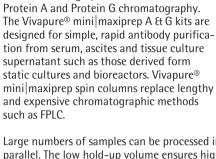
Required Equipment

nequired Equipment	
Vivawell Vac 8-strip IEX plate	■ Vivawell Vac manifold (VW96VAC01/VW08VAC01)
	■ Vacuum pump or vacuum source capable of
	applying vacuum at 10" Hg or higer
	Vivawell Vac system liquid trap

Vivapure® mini maxiprep Protein A & G Spin Columns







Large numbers of samples can be processed in parallel. The low hold-up volume ensures high solute recovery with minimal non-specific absorptive losses.

Affinity purification of monoclonal antibod-

ies has been largely confined to the use of

The Vivapure® mini | maxiprep A & G Advantages

- Spin column based kits for fast results
- Parallel processing
- Different configurations to suit all needs
- Economical due to re-usability

Working with Samples > 20 ml

Accessory

For working with sample volumes larger than 20 ml, e.g. diluted cell culture supernatants, a sealing cap and peristaltic pump collar (VS-PPCSC) for Vivapure® maxiprep columns offer a fast and easy to use alternative to multiple centrifugation steps. The sample is pumped into the maxiprep spin column through a tube attached to the sealing cap with a connector. To ensure the usage of high sample loading flow rates, the peristaltic pump collar securely locks the sealing cap to the column barrel.

Required Equipment

Variable speed peristaltic pump capable of speeds less than 20 rpm.

E. g. Masterflex pump (VFP001, 240 V|VFP002, 115 V), Masterflex easy load pump head-size 16 (VFA012).



Product Name	Pack Size	Product No.
Vivapure® A Starter Pack*	2 miniprepA	VS-ARSTPKA2
Vivapure® miniprepA Kit*	16 miniprepA	VS-ARAMINIK
Vivapure® miniprepA Bulk Pack	48 miniprepA	VS-ARAMINIB
Vivapure® maxiprepA Kit*	4 maxiprepA	VS-ARAMAXIK
Vivapure® maxiprepA Bulk Pack	12 maxiprepA	VS-ARAMAXIB
Vivapure® A Buffer Pack		VS-ARABUFPK
Vivapure® G Starter Pack*	2 miniprepG	VS-ARSTPKG2
Vivapure® miniprepG Kit*	16 miniprepG	VS-ARGMINIK
Vivapure® miniprepG Bulk Pack	48 miniprepG	VS-ARGMINIB
Vivapure® maxiprepG Kit*	4 maxiprepG	VS-ARGMAXIK
Vivapure® maxiprepG Bulk Pack	12 maxiprepG	VS-ARGMAXIB
Vivapure® G Buffer Pack		VS-ARGBUFPK
Sealing Cap & Peristaltic Pump Collor	1	VS-PPCSC

^{*} including UF-concentrators and buffers

Technical Data

Protein A & G for Antibody Purification

Protein A & G miniprep	Centrifuge
Sample size	0.65 ml
Typical Binding Capacity	1 mg lgG/column
Number of re-uses	3

Protein A & G maxiprep	Centrifuge ¹
Sample size	20 ml
Typical Binding Capacity	20 mg lgG/ column
Number of re-uses	5

¹ Use the peristaltic pump accessory (VS-PPCSC) for larger volumes

Binding Affinities of Protein A and Protein G

Antibody	Protein A	Protein G
Human IgG1	****	****
Human IgG2	****	****
Human IgG3	×	****
Human IgG4	****	****
Human IgGA	**	×
Human IgGD	**	×
Human IgGE	**	×
Human IgGM	**	×
Mouse IgG1	*	**
Mouse IgG2a	****	****
Mouse IgG2b	***	***
Mouse IgG3	**	***
Rat IgG2a	×	****
Rat IgG2b	X	**
Rat IgG2c	*	**
Rabbit IgG	****	***
Hamster IgG	*	**
Guinea Pig IgG	****	**
Bovine IgG	**	****
Sheep IgG	* ×	**
Goat IgG	* ×	**
Pig IgG	***	***
Chicken IgG	×	*

^{**** =} Strong Affinity

*** = Moderate Affinity

** = Weak Affinity

* = Slight Affinity

× = No Affinity

Vivapure® mini maxiprep MC Spin Columns





The Vivapure® mini|maxiprep MC kit is designed for simple, rapid His-tagged recombinant protein purification from a cell lysate under native or denaturing conditions. Vivapure® spin columns replace lengthy and expensive chromatographic methods such as FPLC®. Metal chelate affinity chromatography is a rapid onestep purification, which removes most contaminants and can achieve purities close to homogeneity.

This Vivapure® MC purification kit incorporates pre-packed Ni²+-IDA agarose resin plugs in ready-to-use spin columns. The objective is to offer the researcher total protein purification solutions from the initial fractionation stage to the final polishing steps. Resolution of the His-tagged protein is achieved either in a 2.2 ml microfuge tube for the Vivapure® Mini spin column or in a 50 ml centrifuge tube for the Vivapure® Maxi spin column.

The Vivapure® mini|maxiprep MC Advantages

- Spin column based kits for fast results
- Parallel processing
- Different configurations to suit all needs
- Economical due to re-usability

Working with Samples > 20 ml

Accessory

For working with sample volumes larger than 20 ml, e.g. diluted cell culture supernatants, a sealing cap and peristaltic pump collar (VS-PPCSC) for Vivapure® maxiprep columns offer a fast and easy to use alternative to multiple centrifugation steps. The sample is pumped into the maxiprep spin column through a tube attached to the sealing cap with a connector. To ensure the usage of high sample loading flow rates, the peristaltic pump collar securely locks the sealing cap to the column barrel.

Required Equipment

16 (VFA012).

Variable speed peristaltic pump capable of speeds less than 20 rpm. E.g. Masterflex pump (VFP001, 240 V|VFP002, 115 V), Masterflex easy load pump head-size

Technical Data

Protein MC miniprep Kits	Centrifuge
Sample size	0.65 ml
Typical Binding Capacity	1 mg His-tagged protein
Number of re-uses	2

Protein MC maxiprep Kits	Centrifuge ¹
Sample size	20 ml
Typical Binding Capacity	10 mg His-tagged protein
Number of re-uses	2

¹ Use the peristaltic pump accessory (VS-PPCSC) for larger volumes

Product Name	Pack Size	Product No.
Vivapure® metal cheleate Starter Pack*	4	VS-MCST04
Vivapure® miniprepMC Kit*	24	VS-MCMINI24
Vivapure® miniprepMC Bulk Pack	72	VS-MCMINIB
Vivapure® maxiprepMC Kit*	8	VS-MCMAXIK
Vivapure® maxiprepMC Bulk Pack	24	VS-MCMAXIB
Vivapure® metal chelate Buffer Pack		VS-MCBUFPK

^{*} including UF-concentrators and buffers

Vivapure® Anti-HSA/IqG Kits - for Human Albumin and Human Albumin/IqG Depletion

The Vivapure® Anti-HSA and Anti-HSA/IgG kits are intended for biologists involved in the discovery of serum biomarkers that need highly specific albumin or albumin and IgG removal at Single-use pricing.

The Vivapure® Albumin Depletion Kit is based on a unique antibody fragment for specific albumin removal.

The Albumin/IgG Depletion Kit uses a combination of the Anti-HSA antibody fragment and Protein G resin for depleting albumin and IgG.

Additionally, all buffers and spin tubes required for albumin and albumin/IgG removal from 12 f 20 μl samples of human serum are included as well as a recommended protocol for recovery of albumin or albumin and IgG and associated proteins.

The Vivapure® Advantage

- Highly specific antibody fragment based albumin removal
- Protein G based IgG removal
- Priced for Single-use no risk of contamination







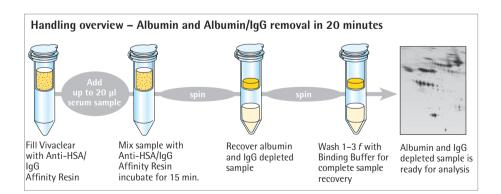


Ordering Information

	Kit Contents		
VS-SP08HAR	Vivapure® Anti-HSA Kit for Human Albumin D	vapure® Anti-HSA Kit for Human Albumin Depletion	
	Anti-HSA Affinity Resin (50% slurry)	5 ml	
	Clarification spin columns (Vivaclear)	12	
	Collection tubes (2 ml)	24	
	Binding Buffer	15 ml	
VS-SP50HAR	Vivapure® Anti-HSA Affinity Resin for Human Albumin Depletion		
	Anti-HSA Affinity Resin (50% slurry)	50 ml	
VS-SP08HAIGG	Vivapure® Anti-HSA/IgG Kit for Human Albumin and IgG Depletion		
	Anti-HSA/IgG Affinity Resin (50% slurry)	5.5 ml	
	Clarification spin columns	12	
	Collection tubes (2 ml)	24	
	Binding Buffer	15 ml	

Specifications: Vivapure® Anti-HSA and Anti-HSA/IgG Kits

Anti-HSA Affinity Resin binding capacity (suspension containing 50% packed medium)	2 mg/ml
Anti-HSA/IgG Affinity Resin binding capacity (suspension containing 50% packed medium)	1.8 mg/ml albumin 0.6 mg/ml IgG
Clarification spin columns (Vivaclear) max. volume capacity	500 μΙ
Recommended centrifugation speed	400 f g



Vivapure® C18 Micro Spin Columns





Fast Sample Preparation for Mass Spectrometry

Vivapure® C18 Micro spin columns are centrifugal membrane-based devices for concentration, purification and desalting of peptides prior to analysis by mass spectrometry. The columns are prepacked with a membrane containing C18 hydrophobic chains for reversed-phase chromatography.

The columns are the size of standard microcentrifuge tubes. With Vivapure® C18 micro spin columns, a few centrifugation steps replace the tedious repetitive pipetting procedure for sample preparation prior to MALDI MS analysis. Samples are easily processed in parallel, and the tiny elution volumes are thoroughly collected in the included microtubes.

The Vivapure® C18 spin columns offer a very fast and effective method to simultaneously desalt and concentrate up to 200 µl of highly dilute peptide solutions from any source (2D-PAGE, chromatographic methods or biological samples).

The Vivapure® Advantage

- Centrifugal format
- High volume capacity
- Low elution volume
- Parallel processing
- High reproducibility
- Elution in Matrix

Ordering Information

Kit Contents

S-RP218L24		
)-INI Z I OLZ4		

Vivapure® C18 Micro spin columns
Vivapure® C18 Micro spin columns
44
Micro collection tubes (200 µl)
48

Specifications

Binding capacity (for standard digestion)	5 μg
Maximum volume	200 μΙ
Minimum elution volume	3 μΙ

Adenovirus Purification with Vivapure® AdenoPACK Kits

AdenoPACK 20 100 500

The AdenoPACK adenovirus purification and concentration kits offer researchers who need to recover up to 3 f 10¹³ purified recombinant adenovirus particles for in-vitro transfection a fast, safe and easy to use solution. The kits include all reagents and devices necessary for clarification, purification and concentration of adenovirus type 5 from HEK293 cell cultures in only two hours. These straight forward kits replace time-consuming and laborintensive 48 hour CsCl density gradients.

AdenoPACK kits are offered as AdenoPACK 20, AdenoPACK 100 and AdenoPACK 500, for the purification and concentration of adenovirus type 5 from 20 ml to 500 ml cell culture, leading to 1 f 10¹¹ – 3 f 10¹³ purified viral particles. For each sample volume, the most convenient handling method is offered for ultimate convenience.



AdenoPACK 20

Purification Results from Preparations with Ad5 GFP-Constructs

Purification Method	Process Time	Eluate	Recovery***	Viral Particles
AdenoPACK 20 20 ml culture	1 hour	1 ml	65-70%	1 f 10 ¹¹⁻¹²
AdenoPACK 100 60 ml culture	1-2 hours	1 ml	65%	1-3 f 10 ¹²
AdenoPACK 100 200 ml culture	2 hours	1 ml	80%	1 f 10 ¹³
AdenoPACK 500 500 ml culture	2 hours	1 ml	80%	1-3 f 10 ¹³
500 ml CsCl density gradient	24-48 hours	1-2 ml**	60-70%	1 f 10 ¹¹⁻¹²

^{**} after dialysis

Vivapure® AdenoPACK 20 Contents and Ordering Information

Vivapure® AdenoPACK 20	VS-AVPQ020	
Vivapure® AdenoPACK 20 RT*	VS-AVPQ022	
AdenoPACK Maxi spin columns	6	
Vivaclear Maxi 0.45 μm PES	6	
Empty 50 ml tubes	6	
Loading Buffer (10 f)	25 ml	
Washing Buffer (10 f)	30 ml	
Elution Buffer	20 ml	
Benzonase® (12.5 U/μl)	120 μΙ	
Vivaspin 20, 100 kDa MWCO	6	
Instructions	1 each for Kit and Vivaspin	

^{*} AdenoPACK 20 RT does not contain Benzonase®

Technical Data

Sample size	20 ml of cell culture
Number of purifications	6 f 20 ml
Virus particles (VP) per ml	Typically up to 1 <i>f</i> 10 ¹¹ – 10 ¹²
VP IU	50-100
Processing time	Typically 1 hour
Endotoxin level	< 0.025 EU/ml

^{***} before buffer exchange



AdenoPACK 100

Vivapure® AdenoPACK 100 Contents and Ordering Information

Vivapure® AdenoPACK 100	VS-AVPQ101	
Vivapure® AdenoPACK 100 RT*	VS-AVPQ102	
AdenoPACK 100 units	2	
Minisart® Plus	4	
20 ml syringe	4	
Tubing set and one way valve	2	
10 ml syringe (elution)	2	
Loading Buffer (10 f)	1 <i>f</i> 25 ml	
Washing Buffer	1 <i>f</i> 120 ml	
Elution Buffer	1 <i>f</i> 20 ml	
Benzonase® 12.5 U/μl	200 μΙ	
Vivaspin 20 concentrator	4	
Instructions	1 each for Kit and Vivaspin	

AdenoPACK 100 Accessories

VS-AVPA001	Pump tubing set for Vivapure® AdenoPACK
	100

^{*} AdenoPACK 100 RT does not contain Benzonase®*

Technical Data

Sample size	20–200 ml of cell culture
Number of purifications	2 f 20-60 ml 1 f 200 ml
Virus particles (VP) per ml	Typically up to 1 f 10 ¹³
VP IU	20–50
Processing time	Typically 2 hours
Endotoxin level	< 0.025 EU/ml

Vivapure® AdenoPACK 500 Contents and Ordering Information

-	•
Vivapure® AdenoPACK 500	VS-AVPQ501
Vivapure® AdenoPACK 500 RT*	VS-AVPQ502
AdenoPACK 500 unit	1
Sartopore® 2 150	1
Tubing set and one way valve	2
10 ml syringe	1
Loading Buffer (10f)	60 ml
Washing Buffer (10f)	30 ml
Elution Buffer	20 ml
Benzonase® 12.5 U/μl	500 μΙ
Vivaspin 20 concentrator	2
Instructions	1 each for Kit and Vivaspin



Vivapure® AdenoPACK 500

Technical Data

Sample size	500 ml of cell culture
Number of purifications	1 <i>f</i> 500 ml
Virus particles (VP) per ml	Typically up to 3 f 10 ¹³
VP IU	20–50
Processing time	Typically 2 hours
Endotoxin level	< 0.025 EU/ml

^{*} AdenoPACK 500 RT does not contain Benzonase®

Lentivirus Purification with Vivapure® LentiSELECT Kit



Vivapure® LentiSELECT 40

LentiSELECT 40 500 1000

The LentiSELECT lentivirus purification and concentration kits offer researchers who need to recover up to $5\,f\,10^9$ infective lentivirus particles per ml for invitro transfection or animal studies a fast and easy to use solution.

These straight forward kits replace timeconsuming ultracentrifugation protocols, which typically take approximately one day for large sample volumes, thus reducing the purification time to only a few hours.

Purification Results from Preparations with VSV-G Pseudotyped Lentivirus Constructs

Purification Method	Process Time	Eluate	Viral Particles [ml]	Recovery	Infective Viral Particles
LentiSELECT 40 40 ml sample	45 min	200 μΙ*	4 f 10 ⁹	50%	8 f 10 ⁸
LentiSELECT 500 500 ml sample	3 hours	1 ml*	3 f 10 ⁹	35%	2-5 f 10 ⁹
LentiSELECT 1000 1000 ml sample	6 hours	2 ml*	5 f 10 ⁹	35%	1 f 10 ¹⁰
Ultracentrifugation 500 ml sample	10-11 hours	500 μΙ	6 f 10 ⁹	25%	3 f 10 ⁹

^{*} After desalting buffer exchange

Vivapure® LentiSELECT 40 Contents and Ordering Information

Vivapure® LentiSELECT 40	VS-LVPQ040
LentiSELECT units	4
50 ml syringe	4
10 ml syringe	4
Tube set with one-way valve	4
Loading buffer (10 f)	30 ml
Washing buffer	150 ml
Elution buffer	20 ml
Vivaspin 20, 100 kDa MWCO	8
Instructions	1 each for Kit and Vivaspin

Technical Data

Sample size	40 ml cell culture
Number of purifications	4 f 40 ml
Infective particles (P) per ml	Typically up to 3 f 10 ⁹
VP IU	5–15
Processing time	Typically 45 minutes
Endotoxin level	< 0.025 EU/ml

Vivapure® LentiSELECT 500 Contents and Ordering Information

Vivapure® LentiSELECT 500	VS-LVPQ500	
LentiSELECT unit	1	
Sartopore® 2 150	1	
50 ml syringe	1	
Tube set with one-way valve	1	
Loading buffer (10 f)	30 ml	
Washing buffer	170 ml	
Elution buffer	30 ml	
Vivaspin 20, 300 kDa MWCO	2	
Operating manual	1 each for Kit and Vivaspin	



Vivapure® LentiSELECT 500

Technical Data

Kit Specifications

Sample size	500 ml cell culture
Number of purifications	1 <i>f</i> 500 ml
Infective particles (IP) per ml	Typically up to 2–5 f 109*
Processing time	Typically up to 3 hours
Endotoxin level	< 0.025 EU/ml

^{* 1} ml final elution sample

Vivapure® LentiSELECT 1000 Contents and Ordering Information

Vivapure® LentiSELECT 1000	VS-LVPQ1000
LentiSELECT unit	2
Sartopore® 2 150	1
50 ml syringe	1
Tube set with one-way valve	1
Loading buffer (10 f)	30 ml
Washing buffer	170 ml
Elution buffer	60 ml
Vivaspin 20, 300 kDa MWCO	2
Operating manual	1 each for Kit and Vivaspin



Vivapure® LentiSELECT 1000

Technical Data

Sample size	1000 ml cell culture
Number of purifications	1 f 1000 ml
Infective particles (IP) per ml	Typically up to 4–5 f 109**
Processing time	Typically up to 6 hours
Endotoxin level	< 0.025 EU/ml

^{** 2} ml final elution sample

UV-VIS Spectrophotometer VivaSpec



The UV-VIS spectrophotometer family enables the fast and reliable determination of concentration and purity of your samples. Pre-programmed methods allow the simple selection of all relevant parameters. The results are calculated automatically and displayed together with the accompanying data. The results can be transferred to a PC using the included software.

General features are the maintenance-free long-life xenon lamp as light source, a USB port for optional connection to PC, and a large graphical display.

The basic model **VivaSpec LS** is dedicated for the use in classical life science applications:

- Nucleic acid quantification and purity control
- Protein assays: Bradford, Lowry, BCA, Biuret, direct UV measurements
- Cell Density (OD600)
- Simple absorption measurements

In addition, the VivaSpec and VivaSpec+ instruments offer a higher flexibility with additional methods:

- Measurement of single and multiple wavelengths
- Concentration calculation
- Scan within two user defined wavelengths (from 200 nm to 900 nm)
 with automatic peak detection
- Generation of calibration curves
- Kinetic measurements

Optional accessories are printer, SD card reader or a Bluetooth[®] module, all of them available either preinstalled or separately.

For measurements in the microliter range (0.7 μ l to 5 μ l), the Hellma TrayCell offers a sophisticated solution.

Technical Specifications

Wavelength range	190–1100 nm
Spectral bandwidth	5 nm (3 nm VivaSpec+)
Wavelength accuracy	± 2 nm
Wavelength reproducibility	± 1 nm
Light source	Xenon lamp
Beam height	15 mm
Detector	1024 CCD Array
Photometric range	-0.3 to 2.5 A
Photometric reproducibility	± 0.003 A (0 to 0.5 A), ± 0.007 A (0.5–1.0 A)
Digital Output	Standard USB Port, Bluetooth® as option
Dimensions W f D f H [mm]	260 f 390 f 100
Weight [kg]	< 4.5
Power input	90-250 V, 50 60 Hz

Order Numbers

VivaSpec
VivaSpec with printer
VivaSpec with Bluetooth® module
VivaSpec with SD card module
VivaSpec+
VivaSpec+ with printer
VivaSpec+ with Bluetooth® module
VivaSpec+ with SD card module
VivaSpec LS
VivaSpec LS with printer
VivaSpec LS with SD card module
SD card module
Printer
Bluetooth® module
Paper rolls (box with 20 pieces)
TrayCell with 2 lids (1 mm and 0.2 mm)



Membrane Chromatography

Sartobind® The Pace Maker in Membrane Adsorber Technology	188
for Robust Separations	189
Sartobind® 4 mm Capsules for Polishing	192

Sartobind® The Pace Maker in Membrane Adsorber Technology

Unique Microporous Structure

Sartobind® Membrane Adsorbers display a microporous structure with a pore size of >3 µm which is orders of magnitudes larger than conventional chromatographic gel matrices. Molecules are transported by convective flow to ligands.

Characteristics of Membrane Adsorbers (MA)

- Ready-to-use units
- Simple handling with a syringe or with a pump
- Pore sizes > 3 and 0.45 μ m
- Negligible diffusion limitation
- Low bed heights between 0.8 and 4 mm
- Scalable to process dimension with 4 mm Sartobind[®] disposable capsules and 8 mm batch re-usable disposable Sartobind[®]
- Robust high performance separations
- No bed cracking, channeling or air entrapment
- Flow rate of ion exchange membranes
 5–30 membrane volumes per minute
 below 2 bar (30 psi, 0.2 MPa)
- Chemistries: strong and weak ion exchange, coupling, affinity and metal chelate ligands

Low Unspecific Adsorption

The basis for all Sartobind® membranes is a stabilized reinforced cellulose. It is made from regenerated cellulose and during the production to Sartobind® it runs through a number of stabilization and grafting steps until a chromatographic matrix is formed on the cellulose backbone. Principally any ligands known from conventional chromatography can be covalently bound on the matrix.

Speed Up

Sartobind® ready-to-use units are run at 5 to 30 membrane volumes per minute. This is at least one order of magnitude faster than chromatographic columns. A typical speed up factor is about 25 measured in direct comparison to conventional column technology (reference: Walter, J. K. in: Bioseparation and Bioprocessing, Strategies and Considerations for Advanced Economy in Downstream Processing of Biopharmaceutical Proteins. G. Subramanian (ed.) Wiley VCH, Vol. II p. 447-460, (1998). Flow rate does not affect breakthrough performance.

Sartobind® Membrane Types

- Sartobind® S, Q, STIC PA and D ion exchange
- Sartobind® IDA (iminodiacetic acid) metal chelate
- Sartobind® Aldehyde
- Sartobind® Protein A (recombinant)

Sartobind® Applications

Purification and concentration

 Large proteins, blood factors, protein conjugates, viruses, VLP, mAbs

Contaminant Removal

 Host cell proteins, DNA, viruses, leached ligands, endotoxins, aggregates

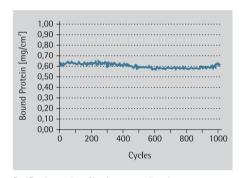
... for Robust Separations

Constant Capacity

The robustness of Sartobind® Membrane Adsorbers in ion exchange chromatography has been tested in consecutive runs of 1000 chromatographic cycles (see figure below).

Laboratory Units: Sartobind® MA

You may use Sartobind® Membrane Adsorbers for any ion exchange or affinity chromatography which require high speed and simple operation. The small scale units for laboratory use is the MA 15 with 0.8 mm bed height (3 membrane layers), MA 75 with 4 mm (15 layers) and MA 100 with 1.4 mm (5 layers). These may be reused hundreds of times.



Purification cycles of bovine serum albumin on Sartobind® Q 75 strong anion exchanger repeated 1000 times. Flow rate: 120 cm/h, cycle time: 10 min, equilibration buffer: 20 mM phosphate buffer pH 7.0, sample: 5 ml bovine serum diluted 1:20 with equilibration buffer, elution buffer: 20 mM phosphate buffer pH 7.0 + 1 N NaCl, regeneration after each 100 cycles with 1 N NaOH.

Chemical Compatibility

The housing of Sartobind® SingleSep capsules is polypropylene. The housing of Sartobind® MA 15, 75 and 100 is polysulfone, which is stable to many standard solvents applied in chromatography.

Sartobind® ion exchange membranes are compatible with alcohols such as ethanol, isopropanol, glycerol, and denaturing solvents such as 8 M urea and 8 M guanidine HCl and can be cleaned with 1 N sodium hydroxide.



Sartobind® MAs may be used by hand or with a chromatographic system via Luer Lock adapters.



Sartobind® MA units for laboratory applications

Sartobind Q 15



Technical Data Sartobind® Laboratory Scale Units

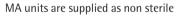
	MA 15	MA 75	MA 100	nano
Membrane material	Stabilized reinforced cellulose			
Application for	Purification, re-usable	Purification, downscale for production, re-usable	Purification, re-usable	Down-scale for biopharma production
Adsorption area [cm ²]	15	75	100	36 110
Number of layers	3	15	5	15 30
Bed height [mm]	0.8	4.0	1.4	4 8
Bed volume* [ml]	0.41	2.1	2.8	1 3
Membrane diameter [mm]	25	25	50	-
Housing material	Polysulfone	Polysulfone	Polysulfone	Polypropylene
Inlet connector	Female Luer	Female Luer	Female Luer	Female Luer
Outlet connector	Male Luer	Male Luer	Male Luer	Female Luer
Typical dynamic protein binding capacity [mg/unit] (with lysouome for S BSA for Q/D)	10.5/S 15 12/Q 15	52.5/S 75 60/Q 75 45/D 75	70/S 100 80/Q 100	29/Q nano 1 ml 25/S nano 1 ml 60/PA nano 1 ml 88/Q nano 3 ml 77/S nano 3 ml 44/Phenyl nano 3 ml
Flow rate** at 0.1 MPa (1 bar 14.5 psi) [ml/min]	> 50	>25	>75	10-30 5-15
Void volume [ml]	1.0	1.3	4.2	5 (1 ml)/4 (3 ml)
Maximum pressure [MPa]	0.6	0.6	0.6	0.4
pH stability of housing	2-13	2-13	2-13	
Storage before use at	Room temperature			





pH Stability for MA15, 75, 100 and nano

	S	Q	D	
Short term	3-14	2-14	2-14	
Long term	4-13	2-12	2-12	









Technical Data Sartobind® MA Affinity Units

Data Common for all Membrane Types

Stabilized reinforced cellulose		
15 (20 for Protein A)		
4.0		
2.1		
25		
75		
1.3		
0.6 MPa (6 bar 87 psi)		
Polysulfone		
Female Luer		
Male Luer		
Stable in all common chromatography buffers except peroxide and other oxidizing or reactive reagents		





Data According to Affinity Type

Membrane Type	Protein A 2 ml	IDA 75
Ligand	Recombinant protein A	Iminodiacetic acid (IDA)
Binding capacity Test proteins	10-15 mg/unit polyclonal human lgG	7.5 mg/unit His ₆ -tagged protein* depending on sample
Recommended ions for coupling	-	Ni ²⁺ , Co ²⁺ , Cu ²⁺ or Zn ²⁺
Flow rate at 0.1 MPa (1 bar 14.5 psi)	> 10 ml/min	> 10 ml/min
Recommended flow rate	5–10 ml/min	50 ml/min
pH stability (long term)	3-9	2–12
pH stability (short term)	2–10	1–14
Storage before use	+ 4 °C	Dry at room temperature

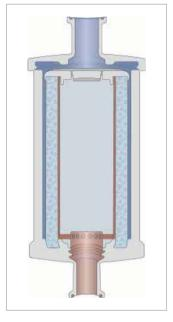
^{*} protected by patents of third parties
** proteins ranging from 12.5 to 600 kD under standard conditions

Sartobind® 4 mm Capsules for Polishing



Sartobind® ion exchange capsules with 4 mm bed height are designed to remove contaminants, e. g. DNA, host cell proteins, endotoxins, leached ligands and viruses, at accelerated flow rates in flowthrough mode. This is a direct result of negligible mass transfer effects and is made possible by the > 3 μm macroporous membrane. The design allows for robust chromatographic separations and drastically reduced validation costs.

- Ready-to-use format
- Simple and fast set-up
- No trouble with air entrapment, channeling or bed cracking
- Membrane pore size of > 3 µm allows purification of large biomolecules and viruses
- Low unspecific adsorption = less product loss
- Reduced validation costs
- Autoclaving at 121 °C for 30 min, one cycle



Technical Data Sartobind® 4 mm Capsules

Base material Membrane thickness Membrane types	Stabilized reinforced cellulose 275 µm strong cation exchanger S (sulfonic acid) strong anion exchanger Q (quaternary amine) salt tolerant anion exchanger Sartobind® STIC PA (primary amine)
Design Bed height Housing material	Cylindric 4 mm (nominal number of layers: 15) Polypropylene
Max. pressure	0.4 MPa (4 bar 58 psi) 0.5 MPa (5 bar 73 psi) Sartobind® STIC 5"
	Membrane thickness Membrane types Design Bed height Housing material

Technical Data Sartobind® 4 mm Capsules

Order No.	Chemistry	Description Adapter Inlet and Outlet	Quantity	Protein Binding Capacity* [g]	Recommended Flow Rate [I/min]
Sartobind® nano					
92IEXQ42DN-11	Q	Luer female	1	0.029	0.03
92IEXQ42DN-11A	Q	Luer female	4	0.029	0.03
Sartobind® mini					
92IEXQ42D4-00A	Q	Hose barb	4	0.2	0.2
92IEXQ42D4-SSA	Q	Sanitary flange	4	0.2	0.2
Sartobind® nano					
92STPA42DN-11A	STIC PA	Luer female	4	0.050	0.03
Sartobind® nano					
92IEXS42DN-11	S	Luer female	1	0.025	0.03
92IEXS42DN-11A	S	Luer female	4	0.025	0.03
Sartobind® mini					
92IEXS42D4-00A	S	Hose barb	4	0.175	0.2
92IEXS42D4-SSA	S	Sanitary flange	4	0.175	0.2

^{*}Typical dynamic binding capacity at 10% breakthrough was measured with BSA for Q|PA and Iysozyme for S chemistry.

For Sartobind® STIC PA 150 mM NaCl was added to the buffer.

For further information, please request the brochure, Sartobind® Ion Exchange Membrane Adsorber capsules, 4 mm bed height. Order no. 85030-531-08.

Overview Membrane Types and Formats

Mem-	Description	Pore	Capacity*	Sartob	ind® Lab S	cale					Process S	cale
brane Type		Size [µm]	[mg/ml]	A4 sheet	96 well 0.8 mm	MA 15, 100	MA 75	pico 0.08 ml	nano 1 ml	nano 3 ml	Capsule FT 4 mm	Capsule FT/B&E** 8 mm
S	Sulfonic acid	>3	25	•	(•)	•	•	(•)	•	•	•	•
Q	Quaternary ammonium	>3	29	•	(•)	•	•	(•)	•	•	•	•
PA	Primary amine	>3	60		(•)			(•)	•		•	
D	Diethylamine	>3	22	•			•					
IDA	Iminodiacetic acid	>3	3.6	•			•					
HIC	Phenyl	>3	44		(•)			(•)		•		•
Aldehyde	Aldehyde	0.45	1	•								
Protein A	Recombinant Protein A	0.45	5-7.5				•					

Sartobind Pico with 0.08 ml bed volume and 4 mm bed height as well as Sartobind 96 3well plates, both sizes with Q, PA, S and HIC are coming soon.

^{*} Typical dynamic binding capacity 10%

** FI = Flow through, B&E = Bind and elute
• available (•) coming soon

Ordering Information

Luer Lock Units | Sheets | Kits

Order No.	Sartobind®	Quantity
93IEXQ42GB-12A	Sartobind® Q 15	4
93IEXS42GB-12A	Sartobind® S 15	4
93IEXQ42DB-12V	Sartobind® Q 75	2
93IEXS42DB-12V	Sartobind® S 75	2
93IEXD42DB-12V	Sartobind® D 75	2
93IEXQ42BC-12	Sartobind® Q 100	1
93IEXS42BC-12	Sartobind® S 100	1
93IDA426DB-12V	Sartobind® IDA 75	2
93PRAP06HB-12A	Sartobind® Protein A 2 ml	4

Order No.	Sartobind® A4 Sheet	Quantity
94IEXS42-001	Sartobind® S A4 Sheet	1
94IEXQ42-001	Sartobind® Q A4 Sheet	1
94IEXD42-001	Sartobind® D A4 Sheet	1
94IDA-42-001	Sartobind® IDA A4 Sheet	1
94ALD-06-001	Sartobind® Aldehyde A4 Sheet	1

Sartobind® Capsules 4 mm Bed Height

Order No.	Description Sartobind® Q	Quantity
92IEXQ42DN-11	Sartobind® Q SingleSep nano 1 ml	1
92IEXQ42DN-11A	Sartobind® Q SingleSep nano 1 ml	4
92IEXQ42D4-00A	Sartobind® Q SingleSep mini capsule	4
92IEXQ42D4-SSA	Sartobind® Q SingleSep mini capsule	4
92IEXQ42D9-00A	Sartobind® Q SingleSep 5" capsule	4
92IEXQ42D9-SSA	Sartobind® Q SingleSep 5" capsule	4
92IEXQ42D1-SS	Sartobind® Q SingleSep 10" capsule	1
92IEXQ42D2-SS	Sartobind® Q SingleSep 20" capsule	1
92IEXQ42D3-SS	Sartobind® Q SingleSep 30" capsule	1
92IEXQ42DC3SS	Sartobind® Q SingleSep mega capsule	1

Order No.	Sartobind® S	Quantity
92IEXS42DN-11	Sartobind® S SingleSep nano 1 ml	1
92IEXS42DN-11A	Sartobind® S SingleSep nano 1 ml	4
92IEXS42D4-00A	Sartobind® S SingleSep mini capsule	4
92IEXS42D4-SSA	Sartobind® S SingleSep mini capsule	4
92IEXS42D9-00A	Sartobind® S SingleSep 5" capsule	4
92IEXS42D9-SSA	Sartobind® S SingleSep 5" capsule	4
92IEXS42D1-SS	Sartobind® S SingleSep 10" capsule	1
92IEXS42D3-SS	Sartobind® S SingleSep 30" capsule	1

Order No.	Sartobind® STIC	Quantity
92STPA42DN-11A	Sartobind® STIC PA nano 1 ml	4
92STPA42D9-FFA	Sartobind® STIC PA 5" capsule	4
92STPA42D1-SS	Sartobind® STIC PA 10" capsule	1
92STPA42D3-SS	Sartobind® STIC PA 30" capsule	1
92STPA42DC3SS	Sartobind® STIC PA mega capsule	1
97AIAM0001	Legs for Sartobind® mega capsule (stainless steel)	3

Sartobind® Capsules 8 mm Bed Height

Order No.	Description Sartobind® Q	Quantity
96IEXQ42EUC11A	Sartobind® Q nano 3 ml	4
96IEXQ42E9BFF	Sartobind® Q 150 ml	1
96IEXQ42E3ESS	Sartobind® Q Jumbo 5 I	1

Order No.	Description Sartobind® S	Quantity
96IEXS42EUC11A	Sartobind® S nano 3 ml	4
96IEXS42E9BFF	Sartobind® S 150 ml	1
96IEXS42E3ESS	Sartobind® S Jumbo 5 I	1

Order No.	Description Sartobind® Phenyl	Quantity
96HICP42EUC11A	Sartobind® Phenyl nano 3 ml	4
96HICP42E9BFF	Sartobind® Phenyl 150 ml	1
96HICP42E3ESS	Sartobind® Phenyl Jumbo 5 l	1
9ZGL0102	Trolley for Sartobind® Jumbo 5 I capsule	





Microbiological Control

Air Sampler for Critical Applications	198
AirPort MD8 Air Sampler	199
Gelatine Membrane Filters	200
BACTair™	201
Accessories	201
for the MD8 Air Samplers	202
Gridded Membrane Filters from Cellulose Nitrate (Cellulose Ester) acc. to ISO Standards, Sterile and Individually Packaged, for Colony Counting	205
Microsart® e.motion Dispenser	205
Microsart® e.motion	200
Membrane Filters	207
Cellulose Nitrate (Cellulose	
Ester) Membrane Filters Gridded,	
ndividually, Sterile Packaged	208
Cellulose Nitrate (Cellulose Ester) Membrane Filters, Gridded,	040
Non-sterile Packaged	210
Cellulose Nitrate (Cellulose Ester) and Cellulose Acetate Membrane Filters, White, Individually, Sterile Packaged	212
Hydrophobic Edged Cellulose	
Nitrate (Cellulose Ester), Cellulose Acetate and Regenerated Cellulose Membrane Filters	
ndividually, Sterile Packaged Et Non-sterile	214
Culture Media in Bottles and Tube	
Absorbent Pads and Petri Dishes	221
Biosart® 100 Monitors	223
Biosart® 100 Nutrient Media	225
Microsart® @filter 100 Microsart® @filter 250	
Sterile Disposable Filter Units	226
Microsart® Funnel 100 Microsart® Funnel 250 Sterile Disposable	6
	,
unnels	228
- Funnels Biosart® 250 Funnels	
- Giosart® 250 Funnels Combisart® –	228
- Funnels Biosart® 250 Funnels	228 230
Funnels Biosart® 250 Funnels Combisart® – The Sterile-vented Filter Station Microsart® Combi.jet – 2-branch	228 230 231
Funnels Biosart® 250 Funnels Combisart® – The Sterile-vented Filter Station Microsart® Combi.jet – 2-branch Stainless Steel Manifold How to Set-up a Vacuum Filtration System Accessories for Vacuum Filter	228 230 231 236 238
Funnels Biosart® 250 Funnels Combisart® – The Sterile-vented Filter Station Microsart® Combi.jet – 2-branch Stainless Steel Manifold How to Set-up a Vacuum Filtration System Accessories for Vacuum Filter Holders and Manifold Systems	228 230 231 236 238 245
Funnels Biosart® 250 Funnels Combisart® – The Sterile-vented Filter Station Microsart® Combi.jet – 2-branch Stainless Steel Manifold How to Set-up a Vacuum Filtration System Accessories for Vacuum Filter Holders and Manifold Systems Electric Vacuum Pumps	228 230 231 236 238
Funnels Biosart® 250 Funnels Combisart® – The Sterile-vented Filter Station Microsart® Combi.jet – 2-branch Stainless Steel Manifold How to Set-up a Vacuum Filtration System Accessories for Vacuum Filter Holders and Manifold Systems Electric Vacuum Pumps School Kit For Microbiological Experiments	228 230 231 236 238 245
Funnels Biosart® 250 Funnels Combisart® – The Sterile-vented Filter Station Microsart® Combi.jet – 2-branch Stainless Steel Manifold How to Set-up a /acuum Filtration System Accessories for Vacuum Filter Holders and Manifold Systems Electric Vacuum Pumps School Kit For Microbiological Experiments Sterility Testing Systems Sterisart® Universal Pump	228 230 231 236 238 245 247
Funnels Biosart® 250 Funnels Combisart® – The Sterile-vented Filter Station Microsart® Combi.jet – 2-branch Stainless Steel Manifold How to Set-up a //acuum Filtration System Accessories for Vacuum Filter Holders and Manifold Systems Electric Vacuum Pumps School Kit For Microbiological Experiments Sterility Testing Systems Sterisart® Universal Pump Sterility Testing Systems	228 230 231 236 238 245 247 254
Funnels Biosart® 250 Funnels Combisart® – The Sterile-vented Filter Station Microsart® Combi.jet – 2-branch Stainless Steel Manifold How to Set-up a /acuum Filtration System Accessories for Vacuum Filter Holders and Manifold Systems Electric Vacuum Pumps School Kit For Microbiological Experiments Sterility Testing Systems Sterisart® Universal Pump	228 230 231 236 238 245 247 254

Air Sampler for Critical Applications





The system consists of the MD8 airscan® air sampler and disposable gelatine filter units. The system is routinely used for the quantitative detection of air-borne organisms, mainly at filling lines in sterile areas of class A (classification according to "EU Guide for GMP"), isolators, or blow-fill-seal machines.

The exceptionally high air flow rate of 8 m³/h enables isokinetic sampling at flow rates that are usual in laminar flow as well as filtration of 1 m³ air very quickly (less than 8 minutes). The filter unit can be placed separately from the air sampler for remote sampling.

The MD8 airscan® air sampler allows to adjust selectively and easily air flow rate and sample removal speed. By means of a specially developed calibration unit (see accessories), the user can calibrate the MD8 airscan® locally, e.g. within the scope of validation steps.

After removing the sample, the gelatine filter can be placed directly on the agar culture medium for incubation and colony growth.

Specifications for the MD8 Airscan® Air Sampler

Air flow rate	2.0 m ³ /h-8 m ³ /h adjustable in 100-liter steps
Timer	1–99 minutes, adjustable in 1-minute steps
Max. deviation	±5% in a temperature range of 15 °-35 °C
Noise level	For gelatine membrane filters, max. 62 dB (A)
Weight [kg]	Approx. 6.5
Dimensions L f W f H [mm]	375 f 242 f 228
Correction of the air flow	When the entered air flow rate cannot be attained, rate setting the display shows the max. attainable flow rate for a corresponding new setting below this value.
Inclusive filter holder	17655 (Gelatine disc filters)

Ordering Information for the MD8 airscan® Air Sampler

Order Number

16746	MD8 airscan® air sampler, 230 V, 50 Hz
16747	MD8 airscan [®] air sampler, 115 V, 60 Hz

Each version can be switched from 50 to 60 Hz and back.

Accessories for the MD8 airscan® Air Sampler

Order Number

17801 Holder for disposable gelatine filter units

Ordering Information for Consumables

Disposable gelatine units, sterile, pack of 10

Order Number

1752880ACD	Individually packed in 1 polyethylene bag each
1752880BZD	Individually packed in 3 polyethylene bags each
1752880VPD	Individually packed in 3 polyethylene bags each, but label on innermost bag

Special brochures available on request. Order no. SMI2001-e SM-3011-e

AirPort MD8 Battery-powered Portable Air Sampler

AirPort MD8 is the air sampler for the pharmaceutical industry, the biotechnology, the food and beverage industry, for hospitals' environmental care and for work safety.

AirPort MD8 Offers the Following Benefits

- Battery-powered and portable for universal use.
- Battery power level clearly indicated so constant performance during sampling is guaranteed.
- Ergonomic design and easy to clean.

- Flexible adjustment possibilities of the volume flow and the sample volume.
- User-friendly prompting with the option of four languages; English, French, German and Spanish.
- Parameters last used stored even after automatic shut-off.
- The device can be calibrated locally.

For guaranteeing reliable and exact measurement results AirPort MD8 uses the gelatine membrane filter method or the impaction method with BACTair™.





Specifications for AirPort MD8

Volume flow regulation	By an integrated impeller wheel.
Volume flow adjustable	30 l/min., 40 l/min., 50 l/min. and 125 l/min.
Fixed given sample volumes	25, 50, 100, 250, 500, 750 and 1000 liters. In addition, the sample volume can be chosen manually in 5-liter steps.
Operational life with one battery charge	Approx. 4.5 hours for 50 I/min
Noise level	For gelatine membrane filters 48 dB (A)
Weight [kg]	Approx. 2.5
Dimensions L f W f H [mm]	300 f 135 f 165
Inclusive adapter	17801 (for disposable gelatine filter units) 17803 (for BACTair™ Plates)

Power Supply

Battery	NiMH 16.8 Volt/3800 mAh
Battery charger input	100-240 V/47-63 Hz/600 mA
Battery charger output	24 V/1000 mA
Charging time	Approx. 4.5 hours for empty battery

Ordering Information for the AirPort MD8

Order Number

16757	AirPort MD8, complete with two adapters (17801 and 17803) and battery charger
	(69898525).
	(03030323).

Accessories and Replacement Parts for the AirPort MD8

Order Number

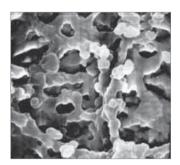
17803	Adapter for BACTair™ on the AirPort MD8 air sampler
17801	Holder for disposable gelatine filter units
69898525	Battery charger

Ordering Information for Consumables

Please refer to the following pages.

Special brochures available on request. Order no. SM-1502-e and SM-4023-e

Gelatine Membrane Filters



Gelatine filters in conjunction with the MD8 air samplers (gelatine filter method) are used for collecting of airborne microbes and viruses. Gelatine filter disposables are individually packed, pre-sterilized and ready-to-connect units, each consisting of a gelatine membrane filter and a holder. Gelatine membrane filters are still available as filter discs, suitable for the filter holder 17655 (80 mm diameter) supplied with the MD8 airscan® air samplers, as well as in smaller diameters.

Gelatine filters in conjunction with the MD8 air samplers offer the following features and benefits:

- "Absolute" retention rate (99.9995% for Bac. sub. niger spores, 99.94% for T3 phages).
- The filter maintains the viability of collected microorganisms for a relevant and meaningful sampling time.
- Gelatine filters are completely watersoluble. Therefore, microbes in one sample can be cultivated in on different nutrient media or low and high bacteria counts can be measured. The sample is not affected by inhibitors.
- The solubility of the gelatine filter is a prerequisite for virus sampling.

Specifications of Gelatine Filters

Gelatine filters	Water soluble, pore size 3 μm, 80 mm diameter, thickness approx. 250 μm
Thermal resistance	Max. 60 °C
Air flow rate	Approx. 2.7 $I/min./cm^2$ at $\boxtimes p = 0.05$ bar
Retention rates	1. Bac. subtilis niger spores 99.9995% at 0.25 m/s inlet velocity. 2. Coli phages: phage T1, 99.9% at 0.3 m/s inlet velocity and 50% rel. air humidity. Phage T3, 99.94% at 0.3 m/s inlet velocity and 80% rel. humidity.
Filtration area	38.5 cm ²
Conditions for use	Room temperature, max. 30 °C, max. air humidity 85%
Sterilization	Supplied pre-sterilized by gamma irradiation

Disposable Gelatine Units, Sterile, Pack of 10

Order Number

1752880ACD	Individually packed in 1 polyethylene bag each
1752880BZD	Individually packed in 3 polyethylene bags each
1752880VPD	Individually packed in 3 polyethylene bags each, but label on innermost bag

Gelatine Disc Filter, Sterile, Sealed in Units of Five Each in a Polyethylene Bag

Order Number	Diameter	Package Size
1260280ALK	80 mm	50
1260250ALN	50 mm	100
1260250ALK	50 mm	50
1260247ALN	47 mm	100
1260247ALK	47 mm	50
1260237ALK	37 mm	50

Special brochure available on request. Order no. SM-3011-e

BACTair™ – Big Impact Microbiological Air Monitoring by the Impaction Method

A new developed system for sampling airborne organisms that allows impaction onto culture media plates, where the plates function directly as collection heads. This means that the collection properties are integrated right into the culture media plates. Metal sieve plates or metal collection heads with slots, which have to be sterilized for routine samplings on a regular basis, are eliminated. Now, non-sterile sieves or slots have become a thing of the past.

The geometry of the culture medium plate and the 400 holes in the sieve plate yield exceptional sampling efficiency, which is generally higher than that of other impaction samplers.

This new method uses the AirPort MD8 air sampler to draw the air stream over the BACTair™ Culture Media Plates. BACTair™ is ready-to-connect to the AirPort MD8.

BACTair[™] offers the following benefits:

- Individually, sterile packaged
- Integrated disposable sieve
- Pre-filled with agar media
- Samples 1 m³ in just 8 min
- Optimized geometry





Specifications for BACTair™

Material	Polystyrene
Dimensions [mm]	116 f 24
Number of impaction holes	400 holes, ‡ 0.47 mm each
High retention of particles	> 0.65 μm
Sterilization	Gamma irradiation

BACTair™ Culture Media Plates with Agar, 110 mm, Individually, Sterile Packaged, 10 Units

Order Number	Determination of	Medium Type
14320-110ACD	Total Count	Tryptic Soy Agar (TSA)
14321-110ACD	Yeasts and molds	Sabouraud Agar (acc. USP)

Other BACTair™ Culture Media types on request.

Air Sampler

16757	AirPort MD8 Air Sampler for BACTair™ incl. charger

Accessories

17803	Adapter for BACTair™ on the AirPort MD8 air sampler
1ZPX-D0002	Covers for BACTair™ Culture Media Plates, 10 f 2 units individually, sterile packaged
14301-110K	BACTair [™] Plates, sterile, without media, 50 units

Special brochures are available on request. Order no. SM-4023-e and SL-2047-e

Accessories for the MD8 Air Samplers



Calibration Unit

The user can calibrate the MD8 airscan® and AirPort MD8 directly on the job by means of the calibration unit*.

This is absolutely necessary above all within the scope of validation steps, for which it is important that the shown air flow rate (desired value at the MD8) corresponds to the actual air amount (actual value at the calibration device). The calibration unit is supplied complete with battery charger power supply unit (specific for the country in which it is used), filter holder, connectors set and connection tube (PVC, 2 m).

* Alternatively, a maintenance agreement can be signed. Within the scope of the contractual services, Sartorius Stedim Biotech technicians will carry out a calibration of the MD8 at regular intervals.

Specifications for Calibration Unit

•	
Dimensions	Length, 300 mm (without filter holder), Width, 390 mm with handles Height, 182 mm min., 200 mm max. (adjustable feet)
Connectors	Quick locks (bayonet principle)
Operational life with full battery	Approx. 4 hours
Charge time for empty battery	Approx. 10 hours
Measuring range	1–16 m³/h
Max. error	1–16 m ³ /h, ± 2%
Type of protection	IP 40
Allowable ambient temperature	Min. 0 °C, max. 40 °C
Weight	Approx. 11 kg

Special brochure available on request. Order no. SL-2028-e

Tubing and Connectors Set

If the disposable gelatine filter unit is not placed directly at the MD8 airscan®, but at a distance from it, a flexible plastic hose (2 m or 5 m), a connectors set and, if not available, a holder (tripod 16970, double socket 16976, clamp 17037) are necessary for the connection between filter and MD8 airscan®. The autoclavable silicone hose is used instead of the flexible plastic hose, if the MD8 airscan® has to be used in sterile rooms, operating rooms, isolators, blow-fill-seal machines, etc. With this hose attached to the air outlet connector (exhaust), the waste air can be led off into another room.

Case

A stable case for the transport and the storage of a MD8 airscan®, incl. accessories.

Aluminum Stack

It consists of a middle part, 10 numbered filter holders and 2 end caps. The stack is first sterilized (by 180 °C dry heat, 2 h), and then equipped with the filters under sterile conditions (LF cleanbench). The prepared filter holders are put on one side of the middle part. After removing the sample, the inserted filter holders are put on the other side of the middle part, so that used and unused filter holders are separated from each other.

Accessories for Isolator Application

For the monitoring of isolators with MD8 airscan®, we recommend using stainless steel accessories such as adapters 17016 (DN25) or 17030 (DN30), clamps 17033 for sanitary flanges, connector 17659---001 or 17659---003 (for tri clamp) and the filter holder for gelatine filter disposables 17801---001 as well as a Sartofluor® capsule with PTFE membrane and sanitary flange inlet and outlet, for sterile air filtration inserted between the MD8 airscan® and isolator. This construction makes it possible that the MD8 air sampler remains outside the critical work area (the barrier function bet ween different clean-room classes is maintained).

Accessories for Remote Control Function

Users of the MD8 airscan® now have the possibility of operating this air sampler from a distance, using either of two remote control configurations:

- a) Via a PC (with Microsoft 95/98 or higher) with MD8 airscan[®] dialog system and cable connection to the MD8 airscan[®] (1ZE---0004).
- b) Via a PLC interface unit (1ZE---0003).

Gelatine Membrane Filter, 80 mm, Sterile, Pack of 50 for Use with Stack

Gelatine membrane filters are still available as 80 mm filter discs, suitable for the filter holder supplied with the MD8 airscan®. The filters are sterile-supplied, but the filter holders have to be sterilized by dry heat (180 °C, 2h) and then equipped with the filters under sterile conditions. For performing routine check-ups, a stack is recommended in this case.

Further Consumables for Air Monitoring

If gelatine filters cannot be used (high humidity, high temperature), it is recommended to use cellulose nitrate filters.

Accessories for the MD8 Air Samplers

Order Number

16756	Calibration unit for the MD8 air samplers
17208	Case for MD8 airscan®
17656	Aluminum stack for MD8 air samplers

Replacement Parts for the Stack

Order Number

17655	Individual filter holders for gelatine filter type 1260280ALK
17660	Middle part
17661	End cap

Tubing and Connectors Set

Order Number

17085	Flexible PVC hose with reinforced ends (2 m)
17088	Flexible PVC hose with reinforced ends (5 m)
17662	Silicone tubing, sterilizable (1 m, state length required)
17657	Set of connectors (consisting of 17658 and 17659), aluminum
17658	Connector (air sampler inlet to flexible hose), aluminum
17659	Connector (flexible hose to filter holder adapter), aluminum

Accessories for Isolator Application

Order Number

Adapter (DN 25 hose barb to 1"-1 ½" sanitary flange) to connect MD8 airscan® to an isolator via silicone tubing and a filter capsule, stainless steel
Adapter (DN 30 hose barb to 1"-11/2" sanitary flange) to connect MD8 airscan® to an isolator via flexible PVC hose and filter capsule, stainless steel
Clamp for 1"-11/2" sanitary flanges, stainless steel
Connector (flexible hose to filter holder adapter), hose nipple, stainless steel
Connector (flexible hose to filter holder adapter), tri clamp, stainless steel
Adapter for gelatine filter disposables, stainless steel
Sartofluor [®] MidiCap [®] Capsule with PTFE membrane and sanitary flange inlet and outlet, for sterile air filtration inserted between the MD8 airscan [®] and isolator

Accessories for Remote Control Function

Order Number

1ZE0003	Remote control (Interface) for MD8 airscan® designed for PLC units
1ZE0004	Remote control for MD8 airscan® for use with PC (dialog system software)

Consumables Used with Stack

Gelatine disc filters, 3 µm pore size, 80 mm, 50 pieces/pack

Order Number

12602-080 ALK	Gelatine disc filter, sterile, sealed in units of
	five each in a polyethylene bag

Further Consumables for Air Monitoring

Cellulose nitrate membrane filters, 80 mm diameter, 100 pieces/pack

Order Number

1140480ALN	Cellulose nitrate membrane filters, 0.8 μm, white with black grid, pre-sterilized in bags of 5
1300480ALN	Cellulose nitrate membrane filters, 0.8 μm, gray with white grid, pre-sterilized in bags of 5
1130180ALN	Cellulose nitrate membrane filters, 8 µm, white no grid, pre-sterilized in bags of 5

Gridded Membrane Filters from Cellulose Nitrate (Cellulose Ester) acc. to ISO Standards, Sterile and Individually Packaged, for Colony Counting

Sterile, individually packed filters have long become standard for routine microbiological quality control because of the user benefits they offer.

They are pre-sterilized and ready-to-use and save preparatory time. As they are individually packed, they avoid the possibility of contamination of remaining filters in opened packs and conform with GLP, having filter identification and lot number printed on each individual envelope.

The increasing demand on these filters required the construction of a new packaging machine with ultra-modern stamping. Each membrane is checked to ensure it is not damaged in any way, is positioned correctly with no slippage under the edge seal, has perfect grid printing and is free of particles. Each envelope is checked for readable lettering. Quality control par excellence!

These membrane filters are in accordance with the following norms: ISO 7704, ISO 7899-2, ISO 8199, ISO 9308-1 and ISO 16266. In addition to this they have been manufactured for use especially at the same time with Sartorius Stedim Biotech Nutrient Pads in accordance with the AFNOR (French Standards), the American Petroleum Institute, the American Society for Microbiology, the APHA Standard Methods, the Association of Official Analytical Chemists, the British Drinking Water Guideline, the British Standards, the DGHM (German Association of Hygiene and Microbiology), the DIN Guidelines (German Standards), the European Brewery Community, the European Drinking Water Guideline 98/83, the European Pharmacopoeia, the German Pharmacopoeia, the International Commission for Uniform Methods of Sugar Analysis, the International Dairy Federation, the International Fruit Juice Producers, the ISO Guidelines, the LMBG (German food law), the method described by Lanaridris & Lafon-Lafourcade, the method described in the journal of Food Protection, the method described in the journal of the Institute of Brewing, the methods of the Central European Brewery Commission, the MNO (Mineral Table Water Guideline), the National Canners Association, the testing procedures for packaging stuff, the U.S. Environmental Protection Agency, the United States Pharmacopoeia, the US Department of Agriculture, the VLB (German Institute of Brewery), the Zentralblatt für Hygiene (Journal of Hygiene), the US Federal Drug Administration and Internal Standard Operation Procedures.

Specifications

The Membrane Filters

All membranes are made of cellulose nitrate, a material which assures effective retention with high flow rates and optimum colony growth. The printed grid with a size of 3.1 f 3.1 mm makes the counting easier, especially for higher bacteria counts and for microcolonies, but does not influence the growth. The various filter colors allow the best contrast to the colonies and particles.



High Flow Membranes

The standard membrane filter for microbiological analysis is an 0.45 μm filter. One special variant is the High Flow membrane. It provides 30% higher flow rates in comparison to traditional 0.45 μm membranes. The special pore structure of the new 0.45 μm HighFlow membrane filters allows shorter filtration times due to higher flow rates and throughputs. Especially E. coli shows best growth promotion on High Flow Membranes. As every Sartorius Stedim Biotech 0.45 μm membrane filter lot, these membranes are also tested and released according to ISO 7704.

Additional Membrane Filters

Cellulose nitrate (cellulose ester) membrane filters, gridded, non-sterile packaged (page 210).

Cellulose nitrate (cellulose ester) and cellulose acetate membrane filters, white, individually, sterile packaged (page 212).

Hydrophobic edge membranes are used mainly in the sterility testing of solutions containing antibiotics (page 214).

Microsart® e.motion Dispenser



Fully automated membrane filter dispenser for individually sterile cellulose nitrate filter discs.

The membrane filters are automatically removed from their sterile package – either in a touch-free mode via an optical sensor or at the touch of a button. A pedal switch can be optionally connected to the dispenser. Thanks to their new motorized traction roller, each filter is quickly and reliably dispensed. Membranes that accidentally slide out of their packaging or that even get damaged in the process are now problems of the past.

The controller specially developed for the Microsart[®] e.motion prevents unwanted dispensing of several membrane filters at a time – it's simple, "fail-safe," and fast.

The clear, compact design of the dispenser allows quick and easy cleaning. The Microsart® e.motion has an interface port available so that other sensor systems can be connected to control the dispenser.

The dispenser's low weight makes it easy to transport. Both its functions and design are ideal, giving you the versatility and flexibility you need in your lab.

Applications

Membrane filters for colony counting, particle testing and microscopy

Some of the advantages you will benefit from when using the Microsart® e.motion dispenser:

- Fully automated membrane filter dispenser
- Works hands-free by an optical sensor
- Works by touch button
- Compact design
- Rapid and reliable transport due to sprocket feed roll technology
- Easy insertion of the filter band
- Easy-to-clean

Specifications of the Microsart® e.motion Dispenser

Dimensions L f H f W [mm]	204 f 213 f 165
Weight [kg]	2.9
Operating voltage	110 V 230 V optional
Frequency	50-60 Hz
Max. power	Consumption 10 W
Dispensing speed	0.5 sec
Dispenser delay	5 sec
Certificates	CE Mark and EMC Directive, European Standards EN 50081-1 and -2, EN 50082-1 and -2, EN 61010

Order Number for Microsart® e.motion Dispenser

16712	Microsart® e.motion dispenser, fully automated membrane filter dispenser
1ZE0028	Pedal (foot switch) for Microsart® e.motion dispenser

Microsart® e.motion Membrane Filters

The membrane filter band specially designed for the Microsart® e.motion can be conveniently inserted, and changed easily and rapidly as needed, even without having to completely use up a complete package quantity. Each box contains 100 membrane filters individually sealed on a special pleated band, and is designed so that it is easy to open and seal for storage. Microsart® e.motion – reliable help in your lab.

Some of the advantages you will benefit from when using the Microsart® e.motion membrane filters:

- Outstanding recovery rates for microorganisms
- 0.45 μm are acc. to ISO 7704
- Multi-fit: Fits into various dispensers
- Protective paper-free
- Packaged on a special pleated band
- Product data are printed on
- High Flow membranes available
- Gamma irradiated, 25kGray



Specifications

Please refer to the membrane type: Cellulose nitrate (cellulose ester), gridded, individually, sterile packaged.

Order Numbers for Microsart® e.motion Membrane Filters

Diameter 47 mm or 50 mm, in Pack of 3 f 100 Membranes, Individually, Sterile Packaged, without Protective Paper

Sterne rackaged, without rrotective raper		
White black	11407Z-47SCM	0.2 μm
White black	11407Z-50SCM	0.2 μm
White black	114H6Z-47SCM	0.45 μm High Flow
White black	114H6Z-50SCM	0.45 μm High Flow
White black	11406Z-47SCM	0.45 μm
White black	11406Z-50SCM	0.45 μm
White black	11404Z-47SCM	0.8 μm
White black	11403Z-47SCM	1.2 μm
White black	11403Z-50SCM	1.2 μm
White black	11402Z-47SCM	3 μm
White green	139H6Z-47SCM	0.45 μm High Flow
White green	13906Z-47SCM	0.45 μm
White green	13906Z-50SCM	0.45 μm
Green dark green	13806Z-47SCM	0.45 μm
Green dark green	13806Z-50SCM	0.45 μm
Gray* white	130H6Z-50SCM	0.45 μm High Flow
Gray* white	13006Z-47SCM	0.45 μm
Gray* white	13006Z-50SCM	0.45 μm
Gray* white	13005Z-47SCM	0.65 μm
Gray* white	13005Z-50SCM	0.65 μm
Gray* white	13004Z-47SCM	0.8 μm
Gray* white	13004Z-50SCM	0.8 μm

^{*} Gray membranes after wetting black

Microsart® e.motion Membrane Filters are also available together with Nutrient Pads (page 217).

Cellulose Nitrate (Cellulose Ester) Membrane Filters Gridded, Individually, Sterile Packaged











Applications

Membrane filters for colony counting, particle testing and microscopy

Some of the advantages you will benefit from when using this type of membrane filter:

- Outstanding recovery rates for microorganisms
- 0.45 μm are acc. to ISO 7704
- High Flow membranes available
- Three different colors available
- Certified quality
- Gamma irradiated, 25kGray

Specifications

-	
Design	47 or 50 mm in diameter, white, grey or green and gridded
Growth Promotion Test acc. to ISO 7704	 No enhancement or inhibition by the grid lines No enhancement or inhibition due to chemical extractables No enhancement or inhibition by the sterilization process
Sterility test	Sterile
Thermal resistance	130 °C max.
Thickness acc. to DIN 53105	115–145 μm
Chemical compatibility	Aqueous solutions (pH 4-8), hydrocarbons and several other organic solvents. Detailed information in section "Chemical Compatibility" under Cellulose Nitrate type 113 (page 124).

Typical Performance Rates for Various Pore Sizes

Pore size	0.2 μm*	0.45 μm**	0.45 μm High Flov	0.65 μm v**
Flow rate for water per cm ² at 1 bar acc. to DIN 58355 [ml/min]	20	70	100	130
Coliform retention [%]	100	100	100	n. a.
Recovery rate lot-released acc. to ISO 7704 [%]	≥ 90	≥ 90	≥ 90	≥ 90

- * Pore size determined by quantitative retention of Brevundimonas diminuta in accordance with the ASTM Document F 838-83 (1993) Standard test method for determining bacterial retention of membrane filters utilized for liquid filtration.
- ** Pore size determined by quantitative retention of Serratia marcescens in accordance with the Standard Methods of Water and Waste Water

White Membrane with Black Grid, for Detection of Bacteria with Dyed Media, Particle Count & Microscopy, Type 114, Individually, Sterile Packaged

Pore Size	Order No.	Diameter	Pack Size
0.2 μm	1140747ACN	47 mm	100
	1140747ACR	47 mm	1,000
	1140750ACN	50 mm	100
	1140750ACR	50 mm	1,000
0.45 μm	1140647ACN	47 mm	100
	1140647ACR	47 mm	1,000
	1140650ACN	50 mm	100
	1140650ACR	50 mm	1,000
0.45 μm High Flow*	114H647ACN	47 mm	100
. 5	114H647ACR	47 mm	1,000
	114H650ACN	50 mm	100
	114H650ACR	50 mm	1,000
0.65 μm	1140547ACN	47 mm	100
·	1140550ACN	50 mm	100
0.8 μm	1140447ACN	47 mm	100
•	1140447ACR	47 mm	1,000
	1140450ACN	50 mm	100
1.2 μm	1140347ACN	47 mm	100
•	1140347ACR	47 mm	1,000
	1140350ACN	50 mm	100
	1140350ACR	50 mm	1,000
			•

White Membrane with Green Grid, for Detection of Bacteria with Dyed Media, Particle Count and Microscopy, Type 139, Individually, Sterile Packaged

0.45 μm	1390647ACN	47 mm	100
	1390647ACR	47 mm	1,000
	1390650ACN	50 mm	100
	1390650ACR	50 mm	1,000
0.45 μm High Flow*	139H647ACN	47 mm	100
	139H647ACR	47 mm	1,000
	139H650ACN	50 mm	100
0.65 μm	1390547ACN	47 mm	100
1.2 μm	1390347ACN	47 mm	100


Green Membrane with Dark-Green Grid, Providing Optimal Contrast to Light-Colored or Transparent Bacteria Colonies, Type 138, Individually, Sterile Packaged

0.45 μm	1380647ACN	47 mm	100
	1380647ACR	47 mm	1,000
	1380650ACN	50 mm	100
	1380650ACR	50 mm	1,000


Gray Membrane (after Wetting, Black) with White Grid, for Detection of Yeasts and Molds, Particle Count and Microscopy, Type 130, Individually, Sterile Packaged

		•	
0.45 μm	1300647ACN	47 mm	100
	1300647ACR	47 mm	1,000
	1300650ACN	50 mm	100
	1300650ACR	50 mm	1,000
0.65 μm	1300547ACN	47 mm	100
	1300550ACN	50 mm	100
	1300550ACR	50 mm	1,000
0.8 μm	1300447ACN	47 mm	100
	1300447ACR	47 mm	1,000
	1300450ACN	50 mm	100


Cellulose Nitrate (Cellulose Ester) Membrane Filters, Gridded, Non-sterile Packaged














Applications

Membrane filters for colony counting, particle testing and microscopy

Some of the advantages you will benefit from when using this type of membrane filter:

- Outstanding recovery rates for microorganisms
- **■** 0.45 μm are acc. to ISO 7704
- Three different colors available

Specifications

Design	25, 47 or 50 mm in diameter, white, grey or green and gridded
Growth Promotion Test acc. to ISO 7704	 No enhancement or inhibition by the grid lines No enhancement or inhibition due to chemical extractables
Thermal resistance	130 °C max.
Thickness acc. to DIN 53105	115–145 μm
Chemical compatibility	Aqueous solutions (pH 4-8), hydrocarbons and several other organic solvents. Detailed information in section "Chemical Compatibility" under Cellulose Nitrate type 113 (page 124).

Typical Performance Rates for Various Pore Sizes

Pore size	0.2 μm*	$0.45~\mu m^{**}$	0.65 μm
Flow rate for water per cm ² at 1 bar acc. to DIN 58355 [ml/min]	20	70	130
Coliform retention [%]	100	100	n. a.
Recovery rate lot-released acc. to ISO 7704 [%]	≥ 90	≥ 90	≥ 90

- Pore size determined by quantitative retention of Brevundimonas diminuta in accordance with the ASTM Document F 838-83 (1993) Standard test method for determining bacterial retention of membrane filters utilized for liquid filtration.
- filtration.

 ** Pore size determined by quantitative retention of Serratia marcescens in accordance with the Standard Methods of Water and Waste Water

White Membrane with Black Grid, for Detection of Bacteria with Dyed Media, Particle Count & Microscopy, Type 114, Non-sterile

Pore Size	Order No.	Diameter	Pack Size
0.2 μm	1140725N	25 mm	100
	1140747N	47 mm	100
	1140747R	47 mm	1,000
	1140750N	50 mm	100
0.45 μm	1140625N	25 mm	100
	1140647N	47 mm	100
	1140647R	47 mm	1,000
	1140650N	50 mm	100
	1140650R	50 mm	1,000
0.65 μm	1140547N	47 mm	100
0.8 μm	1140425N	25 mm	100
	1140447N	47 mm	100
	1140450N	50 mm	100
1.2 μm	1140325N	25 mm	100
	1140347N	47 mm	100
	1140350N	50 mm	100

White Membrane with Green Grid, for Detection of Bacteria with Dyed Media, Particle Count and Microscopy, Type 139, Non-sterile

0.45 μm	1390647N	47 mm	100
·	1390647R	47 mm	1,000
	1390650N	50 mm	100
	1390650R	50 mm	1,000

Green Membrane with Dark-Green Grid, Providing Optimal Contrast to Light-Colored or Transparent Bacteria Colonies, Type 138, Non-sterile

0.45 μm	1380647N	47 mm	100
•	1380647R	47 mm	1,000
	1380650N	50 mm	100
	1380650R	50 mm	1,000

Gray Membrane (After Wetting, Black) with White Grid, for Detection of Yeasts and Molds, Particle Count and Microscopy, Type 130, Non-sterile

		· · · · · · · · · · · · · · · · · · ·	
0.45 μm	1300625N	25 mm	100
	1300647N	47 mm	100
	1300647R	47 mm	1,000
	1300650N	50 mm	100
0.65 μm	1300547N	47 mm	100
	1300550N	50 mm	100
0.8 μm	1300447N	47 mm	100
•	1300450N	50 mm	100

Cellulose Nitrate (Cellulose Ester) and Cellulose Acetate Membrane Filters, White, Individually, Sterile Packaged



Sterile, individually packed filters have long become standard for routine microbiological quality control because of the user benefits they offer. They are pre-sterilized and ready-to-use and save preparatory time. As they are individually packed, they avoid the possibility of contaminating remaining filters in opened packs and conform with GLP, having filter identification and lot number printed on each individual envelope.

Materials

The membranes are made of even cellulose nitrate (cellulose ester), a material which assures effective retention with high flow rates and optimum colony growth or cellulose acetate, a material which combines high flow rates and thermal stability with very low adsorption characteristics.

Additional Applications

11301, a white CN membrane filter with a pore size of 8 μ m is used as a prefilter in a special prefilter attachment (16807) for bacteriological analyses. It retains the coarse suspended particles, whereas it allows microorganisms to pass through. These microbes are trapped on the surface of the underlying bacteria-retentive membrane filter (e.g. 0.45 μ m).

11107, a white CA membrane filter with a pore size of 0.2 μ m is the filter of choice for sterile filtration, such as nutrient media, buffer and sera. This membrane is validated by the Bacteria Challenge Test.

Applications

Membrane filters for colony counting, sterility testing, particle testing and microscopy

Some of the advantages you will benefit from when using this type of membrane filter:

- Outstanding recovery rates for microorganisms
- Defined particle retention
- 0.45 μm are acc. to ISO 7704
- 0.2 µm are validated by BCT
- Certified quality
- Gamma-irradiated, 25kGray

Specifications

Design	25, 47 or 50 mm in diameter, white
Growth Promotion Test acc. to ISO 7704	No enhancement or inhibition by the sterilization processNo enhancement or inhibition due to chemical extractables
Sterility test	Sterile
Thermal resistance	CN: 130 °C max. CA: 180 °C max.
Thickness acc. to DIN 53105	CN: 115–145 μm CA: 120 μm (average value)
Chemical compatibility	Aqueous solutions (pH 4–8), hydrocarbons and several other organic solvents. Detailed information in section "Chemical Compatibility" under Cellulose Nitrate type 113 and Cellulose Acetate type 111 (page 124).


Cellulose Nitrate Membrane Filters, White, for Colony Counting, Sterility Testing, Particle Count & Microscopy, Type 113, Individually, Sterile Packaged

Pore Size	Order No.	Diameter	Pack Size
0.45 μm	1130625ACN	25 mm	100
•	1130647ACN	47 mm	100
	1130650ACN	50 mm	100
0.65 μm	1130547ACN	47 mm	100
	1130550ACN	50 mm	100
	1130447ACN	47 mm	100
	1130450ACN	50 mm	100
1.2 μm	1130347ACN	47 mm	100
	1130350ACN	50 mm	100
3 μm	1130247ACN	47 mm	100
·	1130250ACN	50 mm	100
8 μm	1130147ACN	47 mm	100
•	1130150ACN	50 mm	100

Cellulose Acetate* Membrane Filters, White, for Colony Counting, Sterility Testing, Particle Count & Microscopy, Type 111, Individually, Sterile Packaged

0.2 μm	1110747ACN	47 mm	100
	1110750ACN	50 mm	100
0.45 μm	1110647ACN	47 mm	100
•	1110650ACN	50 mm	100

^{*} If cellulose nitrate is not compatible.





Hydrophobic Edged Cellulose Nitrate (Cellulose Ester), Cellulose Acetate and Regenerated Cellulose Membrane Filters Individually, Sterile Packaged & Non-sterile

Hydrophobic edge membranes are used mainly for colony counting and sterility testing of solutions containing substances with antibiotic characteristics. The hydrophobic edge avoids the penetration of any growth-inhibitory substance into the membrane clamp zone wherefrom it could not be rinsed out and the substance could inhibit microbial growth during incubation.

Materials

The membranes are available in three different materials:

- Cellulose nitrate (cellulose ester), a material which assures effective retention with high flow rates and optimum colony growth
- Cellulose acetate, a material which combines high flow rates and thermal stability with very low adsorption characteristics
- Regenerated cellulose, a material which combines excellent chemical resistance and thermal stability with very low adsorption characteristics.

Applications

Membrane filters for colony counting and sterility testing

Some of the advantages you will benefit from when using this type of membrane filter:

- Outstanding retention rates for microorganisms
- 0.45 μm are acc. to ISO 7704
- 0.2 µm are validated by BCT
- Certified quality

Specifications

Design	25, 47 or 50 mm in diameter, white or white with black grid
Growth Promotion Test acc. to ISO 7704	 No enhancement or inhibition by the grid lines No enhancement or inhibition due to chemical extractables No enhancement or inhibition by the sterilization process
Sterility test	Sterile
Thermal resistance	CN: 130 °C max. CA and RC: 180 °C max.
Thickness acc. to DIN 53105	CN: 115–145 μm CA: 120 μm (average value) RC: 160–200 μm
Chemical compatibility	Aqueous solutions (pH 4–8), hydrocarbons and several other organic solvents, RC is resistant to almost all solvents and is compatible in a pH-range of 3–12. Detailed information in section "Chemical Compatibility" under Cellulose Nitrate type 113, page 124, Cellulose Acetate type 111 and Regenerated Cellulose type 184.

Cellulose Nitrate Membrane Filters, White with Black Grid, 3 mm Hydrophobic Edge, for Colony Counting & Sterility Testing, Type 131, Individually, Sterile Packaged

Pore Size	Order No.	Diameter	Pack Size
0.2 μm	1310747ACN	47 mm	100
	1310750ACN	50 mm	100
0.45 μm	1310647ACN	47 mm	100
	1310650ACN	50 mm	100

Cellulose Nitrate Membrane Filters, White with Black Grid, 6 mm Hydrophobic Edge, for Colony Counting & Sterility Testing, Type 131, Individually, Sterile Packaged

0.45 μm 13106--47----HEN 47 mm 100

Cellulose Nitrate Membrane Filters, White with Black Grid, 3 mm Hydrophobic Edge, for Colony Counting & Sterility Testing, Type 131, Non-sterile

1310725N	25 mm	100
1310747N	47 mm	100
1310750N	50 mm	100
1310625N	25 mm	100
1310647N	47 mm	100
1310650N	50 mm	100
1310147N	47 mm	100
1310150N	50 mm	100
	1310747N 1310750N 1310625N 1310647N 1310650N	1310747N 47 mm 1310750N 50 mm 1310625N 25 mm 1310647N 47 mm 1310650N 50 mm 1310147N 47 mm

Cellulose Nitrate Membrane Filters, White, 3 mm Hydrophobic Edge, for Colony Counting & Sterility Testing, Type 131, Non-sterile

8 μm 13101--50----AHN 50 mm 100

Cellulose Nitrate Membrane Filters, White with Black Grid, 6 mm Hydrophobic Edge, for Colony Counting & Sterility Testing, Type 131, Non-sterile

0.2 μm	1310747HCN	47 mm	100
0.45 µm	1310647HCN	47 mm	100

Cellulose Acetate* Membrane Filters, White with Black Grid, 3 mm Hydrophobic Edge, for Colony Counting & Sterility Testing, Type 135, Individually, Sterile Packaged

0.2 μm	1350747ACN	47 mm	100
0.45 μm	1350647ACN	47 mm	100
•	1350650ACN	50 mm	100

^{*} If cellulose nitrate is not compatible

Cellulose Acetate* Membrane Filters, White with Black Grid, 3 mm Hydrophobic Edge, for Colony Counting & Sterility Testing, Type 135, Sterile, Packaged of 10 Discs per Sleeve

Pore Size	Order No.	Diameter	Pack Size
0.45 μm	1350647ALS	47 mm	100

Cellulose Acetate* Membrane Filters, White with Black Grid, 3 mm Hydrophobic Edge, for Colony Counting & Sterility Testing, Type 135, Non-sterile

0.2 μm	1350747N	47 mm	100	
0.45 μm	1350647N	47 mm	100	

Cellulose Acetate* Membrane Filters, White with Black Grid, 6 mm Hydrophobic Edge, for Colony Counting & Sterility Testing, Type 135, Non-sterile

0.45 μm 13506--47----HCN 47 mm 100

Regenerated Cellulose* Membrane Filters, White, Hydrophobic Edged, for Colony Counting & Sterility Testing, Type 184, 100 Membranes per Box, Individually, Sterile Packaged

0.45 μm	1840647ACN	47 mm	3 mm hydropho. edge
	1840647HDN	47 mm	4 mm hydropho. edge

^{*} If cellulose nitrate is not compatible

Nutrient Pad Sets – Dehydrated Media Pads in Petri Dishes, with Matching Membrane Filters for Economical, Time-saving Microbiological Quality Control

Sartorius Stedim Biotech Nutrient Pad Sets have been used successfully in the membrane filter method for 30 years. Practical and easy to handle, they reduce labor and simplify many microbiological testing procedures.

Nutrient pads are sterile, dehydrated culture media. Once they are moistened with 3.0–3.5 ml of sterile and demineralized (or distilled) water they are ready to use immediately.

Ready-to-use up to 24 Months

The standard NPS box contains 100 sterile nutrient pads, each of which is individually inserted in a petri dish and sterilized. Ten each of these petri dishes are sealed in an aluminum bag. This special packaging in bags protects the sensitive formula constituents of the nutrient pads during transport and storage from fluctuations in humidity and temperature. As a result, it guarantees the high quality of our NPS throughout their entire shelf life up to 24 months. This makes the Sartorius Stedim Biotech Nutrient Pads Sets unique: No other ready-to-use culture media around the globe assures such consistently high quality and reproducible results up to 24 months.

Compliance with International Standards

Currently, Sartorius Stedim Biotech offers more than 30 different Nutrient Pad Set types to meet the diverse objectives of microbiological analysis. Aside from the European drinking water directive, they comply with other international regulations and recommendations: international pharmacopoeias, DIN and ISO standards, the American Standards for Water and Foods, mineral water regulations, brewery guidelines, such as MEBAC or EBC, and recommendations of the food industry, such as LMBG, NCA and ICUMSA, etc.

Inclusive Membranes

All Nutrient Pad Set types are supplied with the appropriate membrane filters, which are also pre-sterilized and individually packaged. Microsart® e.motion Membrane Filters are specially designed for the Microsart® e.motion Dispenser and can be conveniently inserted. The membrane filters then are automatically removed from their sterile package – either in a touch-free mode via an optical sensor or at the touch of a button. All membrane filters tailored to meet the special requirements of microbial detection are available with 47 mm or 50 mm diameters.

Benefits for the User

Economy

No time-consuming and labor-intensive preparation of the nutrient media (sterilization, cleaning, etc.).

Easy Handling

Nutrient Pad Sets can also be used in laboratories without comprehensive microbiological equipment.

Consistently Quality

During the production, each nutrient pad set batch is compared with the corresponding agar medium, in order to guarantee consistently quality and reproducible results.

Trouble-free Storage

Nutrient Pad Sets can be stored at room temperature in a warehouse, up to 24 months.









Order Numbers for Nutrient Pad Sets in Petri Dishes

Nutrient Pad Sets for Total Colony Counting,

individually, sterile packaged in petri dishes, 100 per box, with 100 individually, sterile packaged 47 mm membrane filters (order no. -RDN = Microsart® e.motion Membranes)

Determination of	NPS Type (Filter Type) ¹	Order No.2
Total count	Caso (1)	1406347N
Total count	R2A (1)	1408447RDN
Total count	R2A (1)	1408447N
Total count	Standard TTC (1)	1405547RDN
Total count	Standard TTC (1)	1405547N
Total count	Standard TTC I mod. (1)	1408547N
Total count	Standard (1)	1406447N
Total count	TGE (1) Tryptone Glucose Extract	1407647RDN
Total count	TGE (1) Tryptone Glucose Extract	1407647N
Total count	Yeast Extract (1)	1409047N

Nutrient Pad Sets for E. coli, Coliforms and Enterobacteria,

individually, sterile packaged in petri dishes, 100 per box, with 100 individually, sterile packaged 47 mm membrane filters (order no. -RDN = Microsart® e.motion Membranes)

E. coli and coliforms	Chromocult (7)	1408747RDN
E. coli and coliforms	Chromocult (7)	1408747N
E. coli	ECD (2)	1408247N
E. coli and coliforms	Endo (9)	1405347RDN
E. coli and coliforms	Endo (9)	1405347N
Enterobacteria, E. coli	MacConkey (2)	1409747N
E. coli and coliforms	m FC (2)	1406847N
E. coli and coliforms	m FC in closed petri dishes (2)	1406850PDN
E. coli and coliforms	Teepol Lauryl Sulphate (2)	1406747RDN
E. coli and coliforms	Teepol Lauryl Sulphate (2)	1406747N
E. coli and coliforms	Tergitol TTC (2)	1405647RDN
E. coli and coliforms	Tergitol TTC (2)	1405647N

Nutrient Pad Sets for Other Faecal Bacteria,

individually, sterile packaged in petri dishes, 100 per box, with 100 individually, sterile packaged 47 mm membrane filters (order no. -RDN = Microsart® e.motion Membranes)

Enterococci	Azide KF Strep (1)	1405147RDN
Enterococci	Azide KF Strep (1)	1405147N
Salmonellae	Bismuth Sulfite (1)	1405747N

Nutrient Pad Sets for Non-Faecal, Pathogenic Bacteria,

individually, sterile packaged in petri dishes, 100 per box, with 100 individually, sterile packaged 47 mm membrane filters (order no. -RDN = Microsart® e.motion Membranes)

Pseudomonas aeruginosa	Cetrimide (2)	1407547RDN
Pseudomonas aeruginosa	Cetrimide (2)	1407547N
Staphylococci, Staph. aureus	Chapman (2)	1407447N



Nutrient Pad Sets for Yeasts and Molds,

individually, sterile packaged in petri dishes, 100 per box, with 100 individually, sterile packaged 47 mm membrane filters (order no. -RDN = Microsart® e.motion Membranes)

Determination of	NPS Type (Filter Type) ¹	Order No. ²
Wild yeasts	Lysine (3)	1406147N
Yeasts and molds	Malt Extract (8)	1408647CCN
Yeasts and molds	Malt Extract (6)	1408647N
Yeasts and molds	Sabouraud (10)	1406947N
Yeasts and molds	Schaufus Pottinger m green yeast and mold (4)	1407047N
Yeasts and molds	Schaufus Pottinger m green yeast and mold (5)	1407247N
Yeasts and molds	Schaufus Pottinger m green yeast and mold (6)	1408047RDN
Yeasts and molds	Schaufus Pottinger m green yeast and mold (6)	1408047N
Yeasts and molds	Schaufus Pottinger m green yeast and mold (3)	1408347N
Yeasts and molds	Schaufus Pottinger m green yeast and mold (8)	1409147RDN
Yeasts and molds	Schaufus Pottinger m green yeast and mold (8)	1409147N
Yeasts and molds and bacteria	Wallerstein Nutrient WL Nutrient (2)	1408947N
Yeasts and molds	Wort (3)	1405847RDN
Yeasts and molds	Wort (3)	1405847N
Yeasts and molds	Wort (8)	1409247RDN

Nutrient Pad Sets for Product-Spoiling Microorganisms,

individually, sterile packaged in petri dishes, 100 per box, with 100 individually, sterile packaged 47 mm membrane filters (order no. -RDN = Microsart® e.motion Membranes)

Thermophilic spore formers and mesophilic bacteria	Glucose Tryptone (2)	1406647N
Leuconostoc oenos and other wine-spoiling organ.	Jus de Tomate Tomato Juice (1)	1407947N
Lactobacilli and other soft drink-spoiling microorganisms	MRS (1)	1407747N
Acid-tolerant microorganisms	Orange Serum pH 5.5 (1)	1406247RDN
Acid-tolerant microorganisms	Orange Serum pH 5.5 (1)	1406247N
Acid-tolerant microorganisms	Orange Serum pH 3.2 (6)	1409647RDN
Acid-tolerant microorganisms	Orange Serum pH 3.2 (6)	1409647N
Lactobacilli and Pediococci and other beer-spoiling microorganisms	VLB-S7-S (2)	1405947N
Mesophilic slime-forming bacteria esp. Leu. mesenteroides	Weman (1)	1406547N

Nutrient Pad Sets Starter Kit,

individually, sterile packaged in petri dishes, 100 per box, with 100 individually, sterile packaged 47 mm membrane filters

E. coli and coliforms, total count, yeasts and molds Mixed types: Endo, Standard, Wort (1, 2, 3)

14095--47----N

Special brochure available on request f.o.c. Order no. SM-4017-e.

- The membrane filters are selected for optimum growth, together with the corresponding nutrient media.
 The supplied membrane filter type is listed within brackets:
 - (1) = Green with dark-green grid, 0.45 μm pore size
 - (2) = White with green grid, 0.45 μm pore size
 - (3) = Gray (after wetting black) with white grid, 0.65 μ m pore size
 - (4) = White with green grid, 0.65 μ m pore size
 - = White with green grid, 1.2 μm pore size
 - (6) = Gray (after wetting black) with white grid, 0.8 μ m pore size
 - (7) = White with black grid, 0.45 μm pore size
 - (8) = Gray (after wetting black) with white grid, $0.45 \mu m$ pore size
 - (9) = White with green grid, 0.45 μm pore size, High Flow, (ideal for E.coli)
 - (10) = Gray (after wetting black) with white grid, 0.45 μm pore size, High Flow
- 2) Diameter of the membrane filter, 47 mm. Order number for Nutrient Pad Set with 50 mm membrane filter as above, but --47-----N replaced by --50-----N.

Most of the NPS types are also available with Microsart® e.motion Membrane Filters: Order number as above, but ---N replaced by -RDN.

Other NPS types and NPS with Microsart® e.motion Membrane Filters on request.



Nutrient Pad Set Poster

The photo shows a poster, original size 70 cm *f* 50 cm, with growth patterns and typical applications for the Nutrient Pad Sets, described on the previous page. On request, you can obtain this poster free of charge. Order no. SM-0001-e.

Culture Media in Bottles and Tubes Absorbent Pads and Petri Dishes

Agar Media

The traditional culture media for microorganisms is agar media. This can be used for the membrane filtration method or for direct incubation. There are two different forms available: Agar media in tubes are for pouring agar plates. The content of one tube is sufficient for two 90 mm or three 60 mm petri dishes. Agar media in bottles are the cost-effective alternative for casting plates.

Liquid Broth Media

Liquid culture media broth for direct incubation or for wetting an absorbent pad before a membrane filter is placed on it. They are available in tubes and in bottles.

Absorbent Pads

Sartorius Stedim Biotech 1.4 mm thick absorbent pads are wetted with the appropriate liquid culture medium before a membrane filter is placed on them. They come pre-sterilized in plastic magazines, which fit onto the Sartorius Stedim Biotech manual dispensing device. The absorbent pads are available in two diameters:

- 47 mm with approx. 3 ml absorption capacity and
- 50 mm with approx. 3.5 ml absorption capacity.





Agar Media in 250 ml Bottles, 4 Bottles per Box

Determination of	Agar Type	Order No.
Total count	Nutrient	14144A
Yeasts and molds	Wort	14157A
Wild yeasts	Lysine	14143A
Lactobacilli and Pediococci and other beer-spoiling organisms	VLB-S7-S	14148A



Agar Media in 20 ml Tubes, 50 Tubes per Box

Determination of	Agar Type	Order No.
Total count	Nutrient	14137K
Total count	Standard	14131K
Yeasts and molds	Wort	14138K
Acid-tolerant microorganisms	Orange serum	14130K
Leuconostoc oenos and other wine-spoiling organ.	Jus de tomate (tomato juice)	14140K



Lactose Broth Media, Bottled Concentrate, for Drinking Water Analysis

Concentration Factor	Packaging	Order No.
Two times concentrated	4 bottles à 100 ml	14155A

Broth Media in 20 ml Tubes, 50 Tubes per Box

Determination of	Broth Type	Order No.
Lactobacilli and Pediococci and	VLB-S7-S	14127K
other beer-spoiling organisms		

Absorbent Pads, 47 mm, Sterile Packaged in 10 Magazines, Each with 100 Pads

Description	Packaging	Order No.
Absorbent Pads, 10 f 100 pads	1,000 per box, incl. one dispenser	1541047ALR
Absorbent Pad Set, 10 f 100 pads plus 1,000 membrane filters (0.45 µm, white green)	1,000 per box, incl. two dispensers	1390647APR

Absorbent Pads, 47 mm, Sterile Packaged of 10 Discs per Sleeve

Description	Packaging	Order No.
Absorbent Pad Set, 10 f 10 pads in sleeves plus 100 membrane filters (0.2 μm, white black)	100 per box	1370747ALN
Absorbent Pad Set, 10 f 10 pads in sleeves plus 100 membrane filters (0.45 µm, white black)	100 per box	1370647ALN

Absorbent Pads, 50 mm, Sterile-Packaged in 10 Magazines, Each with 100 Pads

Description	Packaging	Order No.
Absorbent Pads, 10 f 100 pads	1,000 per box, incl. one dispenser	1541050ALR

Absorbent Pads, 50 mm, Sterile-Packaged in Petri Dishes

Description	Packaging	Order No.
Absorbent Pad Set, 100 pads in petri dishes, sterile packaged	100 per box	1540050N
Absorbent Pad Set, 100 pads in petri dishes plus 100 membrane filters (0.45 µm, green dark green)	100 per box	1540050FRN

Disposable Petri Dishes, Auto-Sterile, 100 per Box

Diameter	Order No.
60 mm	1431160N
90 mm	1431190N

Biosart® 100 Monitors

The membrane filtration method is the suitable technique for microbiological analysis of pharmaceuticals, water, cosmetics, foods and beverages. The use of ready-to-use disposable units is optimal for these applications.

Biosart® 100 Monitors

Biosart® 100 Monitors have been specifically designed for the detection and enumeration of microorganisms in pharmaceuticals, cosmetics, food, beverages, water and other liquids. These sterile disposables with an incorporated membrane filter and cellulose pad are ready to use. After filtration, just remove the 100 ml funnel to convert the Monitor into a petri dish eliminating the need for membrane manipulation. Culture media for wetting the pad are available in individually sterilized, convenient plastic ampoules. Biosart® 100 Monitors are ready-to-use filter units designed to be placed onto the bases of a vacuum manifold, eliminating the cleaning and sterilization required of re-usable funnels.

Compliance with International Standards

The membrane filter method is worldwide accepted and the preferred method of choice for the analysis of microbial contamination in liquid samples. Biosart® 100 Monitors and Media are in compliance with the membrane filtration procedures referenced in the:

- European drinking water directive (Council Directive 98/83/EC on the quality of water)
- Standard Methods for the Examination of Water and Waste Water, 20th edition
- U.S. Environmental Protection Agency, 600/8-78-017.

- International Standard's microbiological methods, such as ISO 7704, ISO 9308-1, DIN EN ISO 16266, ISO 8199
- WHO Guidelines for Drinking Water Quality, 1997
- International Pharmacopoeia, such as the current editions of the USP and EP

High Flow Membranes

Biosart® 100 Monitors are also available with the new 0.45 µm High Flow membranes. The special pore structure allows shorter filtration times due to 30% higher flow rates. Especially E. coli shows best growth promotion on High Flow Membranes.

Applications

Colony counting, particle testing and microscopy

Some of the advantages you will benefit from when using Biosart® 100 Monitors:

Superior Performance

- High flow rate
- High total throughput

Safe & Reliable

- Sterile or individually, sterile packaged
- Consistently recovery
- Membranes meet ISO 7704
- Membranes available in various colors
- Without any hydrophobic adhesive areas

Economical

- Ready to connect and easy to use
- Minimal amount of equipment needed

Specifications

Housing	Polystyrene
Membrane filter	Cellulose nitrate (cellulose ester): choice of white, green or grey, with grid; Regenerated cellulose: white; membranes removable for filing
Plug and adapter	Polyethylene
Pad	Cellulose
Capacity	100 ml, 10 ml graduations
Pore size	0.2 μm, 0.45 μm or 0.8 μm
Filter diameter	47 mm
Filtration area	14.5 cm ²
Max. operating pressure	Vacuum only
Outlet	6.5 <i>f</i> 1.5 mm
Lot certificates	Recovery rate, sterility and specifications



Biosart® 100 Monitors, 100 ml, 47 mm, Individually Packaged, Sterile, 48 Units

Pore Size	Membrane Filter* Color∣Grid Color	Order No.
0.2 μm	CN white black	16401-47-07ACK
0.45 μm	CN white black	16401-47-06ACK
0.45 μm	CN green dark green	16402-47-06ACK
0.45 μm	CN gray white**	16403-47-06ACK

Biosart® 100 Monitors, 100 ml, 47 mm, Packaged on Trays, Sterile, 48 Units

0.2 μm	CN white black	16401-47-07K
0.45 μm High Flow	CN white black	16401-47-H6K
0.45 μm	CN white black	16401-47-06K
0.45 μm	CN green dark green	16402-47-06K
0.45 μm	CN gray white**	16403-47-06K
0.8 μm	CN gray white**	16403-47-04K
0.45 μm	RC white	16404-47-06K

Biosart® 100 Monitors, 100 ml, 47 mm, Sterile, 48 Units

0.45 µm High Flow	CN white black	16401-47-H6-VK
0.45 μm	CN white black	16401-47-06-VK
0.45 μm	CN gray white**	16403-47-06-VK
0.8 μm	CN gray white**	16403-47-04-VK

Biosart® 100 Monitors, 100 ml, 47 mm, Sterile, 48 Units, Membrane Fixed available only in the U.S. and Canada

0.45 um High Flour	CN white black	16401-47-H6-VWMK
0.45 μm High Flow	CN WITTE DIACK	10401-47-00-00000
0.45 μm	CN white black	16401-47-06-VWMK
0.45 μm High Flow	CN gray white**	16403-47-H6-VWMK
0.45 μm	CN gray white**	16403-47-06-VWMK

^{*} CN = Cellulose Nitrate (Cellulose ester)

Biosart® 100 Monitor Adapters and Membrane Lifter

Description	Adaptation	Order No.
Biosart® 100 Adapter, polypropylene and silicone	Biosart® 100 Monitor onto Sartorius Stedim Biotech stainless steel frits e.g. 16840 (Combisart® single base, 50 mm) or onto 16841 (individual base)	16424
Biosart® 100 Adapter, silicone	Equal 16424	16414
Biosart® 100 Adapter, polypropylene	Biosart® 100 Monitor onto 50 mm supports	16415
Biosart® 100 Adapter, polypropylene	Biosart® 100 Monitor onto 56 mm supports and vacuum pumps	16416
Biosart® 100 Membrane Lifter, ABS	For easy transfer of the membrane onto agar	16417

RC = Regenerated Cellulose
*** Gray membranes after wetting black

Biosart® 100 Nutrient Media

Each box of Biosart® 100 Nutrient Media contains 50 ampoules with sterile media, each with 2.5 ml and a lot certificate. If stored under proper conditions (+4 °C), the culture media have a shelf life of 12 month (except for Endo, KF Strep, Lauryl Sulfate and Tergitol which have a 9-month shelf life). Biosart® 100 Nutrient Media comply with international regulations and recommendations: International pharmacopoeias, DIN and ISO standards, the American Standards for Water and Foods, mineral water regulations, guidelines of the food and beverage industries.

Within the scope of the quality assurance procedure and the stringent quality control standards every batch has passed Sartorius Stedim Biotech in-house tests of growth promotion, sterility, physical and technical parameters have been passed successfully. Biosart® 100 Nutrient Media are convenient in use and eliminating the handling of glass ampoules.

Application

Colony counting

Some of the advantages you will benefit from when using Biosart® 100 Media:

Safe & Reliable

- Pre-sterilized media
- Certificate of Quality for every batch
- In compliance with international standards
- Consistently recovery

Economical

- Ready-to-use
- Long shelf life



Biosart® 100 Nutrient Media, 2.5 ml, Individually, Sterile-packaged in Ampoules, 50 Units

Determination of	Media Type	Order No.
Total count	Caso (acc. USP)	16400-02CA-K
Total count	R2A (acc. EP)	16400-02RA-K
Total count	TGE Total Count	16400-02TC-K
Total count	Total Count TTC	16400-02TZ-K
E. coli and coliforms	m Endo	16400-02EN-K
E. coli and coliforms	m FC	16400-02MF-K
E. coli and coliforms	Lauryl Sulfate Teepol	16400-02LS-K
E. coli and coliforms	Tergitol TTC	16400-02TT-K
Enterococci	KF Strep Azide	16400-02KF-K
Pseudomonas aeruginosa	Cetrimide	16400-02CE-K
Yeasts and molds	Sabouraud (acc. USP)	16400-02SB-K
Yeasts and molds	m Green yeast and mold Schaufus Pottinger	16400-02MG-K
Yeasts and molds	m Green yeast and mold selective	16400-02GS-K
Yeasts and molds	Wort	16400-02WZ-K
Yeasts and molds and bacteria	WL Nutrient Wallerstein Nutrient	16400-02WN-K
Bacteria in fermentation processes	WL Differential Wallerstein Differential	16400-02WL-K
Acid-tolerant microorganisms	Orange Serum	16400-02OS-K

Microsart® @filter 100 | Microsart® @filter 250 Sterile Disposable Filter Units for Advanced Colony Counting





The process of producing pharmaceuticals and bringing new drugs to the market is becoming an increasingly costly business. The pharmaceutical and biotech industries are driven by the need to optimize their work flows and increase efficiency without compromising their level of safety. Products and raw materials used in the pharmaceutical or biotech industry require control of microbial levels during processing and handling. Microorganisms in liquids are quantified by the membrane filtration method. Use of this membrane filtration method allows accurate quantification of bacteria, yeasts and molds when low counts in a high sample volume are anticipated. All components of the filtration system must comply with international guidelines, such as USP, EP or ISO standards.

Description

Microsart® @filter 100 and 250 filter units are a ready-to-use combination funnel, filter base and gridded membrane in one unit. The range of Microsart @filter types has been tailored to meet individual needs: It is possible to choose between two volume sizes, 100 ml and 250 ml, different pore sizes and different filter colors for contrasting backgrounds during evaluation. The filter units exist as tray versions with lids or are stacked in bags for safe removal using the Microsart® Funnel Dispenser.

Despite the diversity of Microsart[®] @filters one thing is common: The optimal design.

- Click-Fit fastening allows for easy removal of funnels
- Leaking-free procedure due to innovative Click-Fit and bayonet closures
- Bayonet closure allows for easy mounting and removal of units
- Sterile Filter Base with recesses allows for simple membrane removal
- Innovative geometry of the funnel allows for effective rinsing after filtration (no sample residue is left in the funnel)

They have been specifically developed for the detection and enumeration of microorganisms in pharmaceuticals, biopharmaceuticals and cosmetics.

Microsart® @vance®

The Microsart® product family consists of all the most recent products from SSB for microbiological analysis, which are especially characterized by innovation and clever design. The Microsart® @filter unit kicks off the new product line Microsart® @vance®. @vance® stands for even more progress and intelligent design, enhanced safety and thus more reliable results.

The products in the Microsart® @vance® line have been specially developed for analyses in the pharmaceutical and biotechnological industry. Following the trend of using Singleuse products, these products are delivered sterile, ready-to-use and can be disposed of in an environmentally friendly manner. Microsart® @filter not only saves time and labor costs but minimizes the risk of secondary contamination - that's advanced colony counting by Sartorius Stedim Biotech.

Microsart® Funnel Dispenser

The Funnel Dispenser for secure removal of single, sterile Microsart® @filter has proven itself in practice. Even after opening the bag, the remaining funnels are protected from secondary contamination. The Microsart® Funnel Dispenser is made of high-grade stainless steel, the dispenser opening is made of polypropylene and contains a silicone O-ring. All these materials guarantee reliable autoclaving.

Applications

Colony counting and microscopy

Some of the advantages you will benefit from when using Microsart® @filter units:

Safe and Reliable

- Sterile Packaged
- Sterilization at the point of use is not required
- Fully Disposable Base and Funnel
 Preparation-and sterilization-free
 procedure reduces the risk of secondary
 contamination
- Optimized Design and Materials
 No liquid remains after filtration, eliminates the need of rinsing

Easy Handling

Click-fit Closure

Fast in routine analysis, eliminates the risk of leakage

Economy

- Adaptable on Combisart®
 Given flexibility, no additional investment required
- Transparent Funnel Material Visibility of the complete filtration

Specifications

Materials	Funnel: Polypropylene, Base: Polypropylene, Membrane filter: Cellulose Nitrate (C. Ester); Regenerated Cellulose; choice of various colors and grids	
Capacity	100 ml, graduations at 20, 50 and 100 ml 250 ml, 50, 100, 200 and 250 ml graduations	
Filter diameter	47 mm, prefilter 40 mm (particle testing only)	
Filtration area	13.2 cm ²	
Max. operating pressure	Vacuum only	
Sterilization	Ethylene oxide	
Lot certificate	Recovery rate, sterility and performance test	

Microsart® @filter 100, Sterile Disposable Filter Units, 47 mm, 100 ml, Packaged on Trays, Ideal for the Use in Clean Benches, 24 Units

Pore Size	Membrane Filter* Color Grid Color	Order No.
0.2	CN white black	16D0110-07TG
0.45, High Flow	CN white black	16D0110-H6TG
0.45, High Flow	CN gray white**	16D0310-H6TG
0.45	CN green dark green	16D0210-06TG
0.45	RC white (w/o grid)	16D0510-06TG

Microsart® @filter 250, Sterile Disposable Filter Units, 47 mm, 250 ml, Packaged on Trays, Ideal for the Use in Clean Benches, 16 Units

0.2	CN white black	16D0125-07TF
0.45, High Flow	CN white black	16D0125-H6TF
0.45, High Flow	CN gray white**	16D0325-H6TF
0.45	CN green dark green	16D0225-06TF
0.65	CN gray white**	16D0325-05TF

Microsart® @filter 100, Sterile Disposable Filter Units, 47 mm, 100 ml, Stacked and Packaged in Bags, Ideal for the Use with Microsart® Funnel Dispenser, 60 Units

0.2	CN white black	16D0110-07BL
0.45, High Flow	CN white black	16D0110-H6BL
0.45, High Flow	CN gray white**	16D0310-H6BL
0.45	CN green dark green	16D0210-06BL
0.45	RC white (w/o grid)	16D0510-06BL

Microsart® @filter 250, Sterile Disposable Filter Units, 47 mm, 250 ml, Stacked and Packaged in Bags, Ideal for the Use with Microsart® Funnel Dispenser, 48 Units

0.2	CN white black	16D0125-07BK
0.45, High Flow	CN white black	16D0125-H6BK
0.45, High Flow	CN gray white**	16D0325-H6BK
0.45	CN green dark green	16D0225-06BK
0.65	CN gray white**	16D0325-05BK

Accessories

Description	Order No.
Microsart® Funnel Dispenser Funnel dispenser for secure removal of single,	16A08
sterile Microsart® @filter packaged in bags	

^{*} CN = Cellulose Nitrate (Cellulose ester)

^{**} Gray membranes after wetting black

RC= Regenerated Cellulose

Microsart® Funnel 100 | Microsart® Funnel 250 Sterile Disposable Funnels with Click-fit







In microbiological quality control, sterility of the equipment used for processing samples is a necessary basic requirement. The re-useable funnels made of stainless steel or other materials which are used for membrane filtration are usually sanitized between samples by flaming or with hot water. Both of these methods can be insufficiently reliable if not properly performed. Alternatively, the funnels can be sterilized by autoclaving, but this is too laborious for routine use. A disposable filter funnel is the ideal combination for reliability and time saving.

Description

Microsart® Funnels are sterile plastic funnels, which are available for the filtration of various sample volumes. They allow quick performance of the filtration steps required in the routine testing of water, food and beverages, pharmaceutical and cosmetic products.

A Sartorius Stedim Biotech 47 mm gridded membrane is placed on a stainless steel filter support. A Microsart® Funnel is simply and practically fitted on. The sample is filtered.

The funnel is made of polypropylene and thus is elastic enough for optimal sealing with a Click-Fit closure. Graduations are marked to allow accurate sample volumes. The large inner diameter ensures a high flow rate. The optimized shape allows thorough rinsing of the system subsequent to filtration.

No liquid is retained in the filter funnel.

Microsart® Base 47 mm

The Microsart® Base 47 mm is the perfect addition to existing Combisart® and Microsart® Combi.jet stainless steel manifolds. The slightly recessed frit ensures the plane positioning of the membrane filter. Thus wrinkled membranes, which make the counting of the colony growth difficult, are eliminated. Lateral notches make sure that the membrane can be removed easily after filtration.

Microsart® Funnel Dispenser

The Funnel Dispenser for secure removal of single, sterile Microsart® Funnels has proven itself in practice. Even after opening the bag, the remaining funnels are protected from secondary contamination. The Microsart® Funnel Dispenser is made of high-grade stainless steel, the dispenser opening is made of polypropylene and contains a silicone O-ring. All these materials guarantee reliable autoclaving.

Applications

Colony counting, particle testing and microscopy

Some of the advantages you will benefit from when using Microsart® Funnel 100:

- Reliable Results
 - Use a new, sterile funnel for each test for certain prevention of cross contamination!
- Time-saving
- Just change the funnel, rather than spending time sanitizing it!
- Simpler Handling
 - No more holding hot funnels! And, you can see when filtration has been completed, particularly useful when using manifolds in routine testing.



Specifications

Material	Polypropylene
Capacity	100 ml, graduations at 20, 50 and 100 ml 250 ml, graduations at 50, 100, 200 and 250 ml
Filter diameter	47 mm, prefilter 40 mm (particle testing only)
Filtration area	13.2 cm ²
Max. operating pressure	Vacuum only
Sterilization	Ethylene oxide
Lot certificate	Sterility and performance test

Microsart® Funnel 100, Sterile Disposable Funnel, 100 ml, 100 Units

Description	Order No.
Microsart® Funnel 100, sterile in 5 sealed bags	16A0710N

Microsart® Funnel 250, Sterile Disposable Funnels, 250 ml, 96 Units

Description	Order No.
Microsart® Funnel 250, sterile in 6 sealed bags	16A0725N

Accessories and Replacement Parts

Description	Order No.
Microsart® Funnel Dispenser Funnel dispenser for secure removal of single, sterile Microsart® Funnels	16A08
Microsart® Base 47 mm, with frit, stainless steel base for Combisart® and Microsart® Combi.jet Optimized for the use with 47 mm membranes, Click-Fit closure for Microsart® Funnel and Microsart® @filter (other funnel types sealed by bayonet closure)	1ZU0002
Silicone O-ring for Microsart® Base 47 mm male thread (pack size 3)	6980274
Replacement frit for Microsart® Base, stainless steel	1ZU0001

Further information about Microsart® Combi.jet and Combisart® stainless steel manifolds you will find on the following pages.

Biosart® 250 Funnels



In microbiological quality control, sterility of the equipment used for processing samples is a necessary basic requirement. The reuseable funnels made of stainless steel or other materials which are used for membrane filtration are usually sanitized between samples by flaming or with hot water. Both of these methods can be insufficiently reliable when not properly performed. Alternatively, the funnels could be sterilized by autoclaving, but this is too laborious for routine use. A disposable sterile funnel in a certified quality is the ideal solution.

Description

The Biosart® 250 Funnel has been specifically designed for microbiological and analytical quality assurance. Biosart® 250 are sterile funnels which allows for fast filtration required in the routine testing of pharmaceutical and cosmetic products, water, food and beverages and other liquids. A Sartorius Stedim Biotech gridded membrane is placed on a stainless steel filter support. A Biosart® 250 Funnel is simply fitted on and the sample is filtered. The funnel is made of polypropylene and is sufficiently elastic for optimal sealing with a bayonet-type closure. Graduations are marked at 50, 100, 150, 200 and 250 ml for exact sample volumes. The large inner diameter ensures a high flow rate. The conical form allows a thorough rinsing of the system subsequent to filtration. No liquid is retained in the filter funnel.

Applications

Colony counting, particle testing and microscopy

Some of the advantages you will benefit from when using Biosart® 250 Funnels:

Superior Performance

- High flow rate
- High total throughput

Safe & Reliable

- Sterile or individually, sterile packaged
- No risk of cross contaminations
- No leakages due to proven closure technique
- No holding of hot funnels
- Visibility of the complete filtration

Economical

- Ready to connect and easy to use
- Minimal amount of equipment needed
- Autoclavable (to a limited extend)

Specifications

Material	Polypropylene
Capacity	250 ml, 50 ml graduations
Filter diameter	47 mm (or 50 mm), prefilter 40 mm
Filtration area	12.5 cm ²
Max. operating pressure	Vacuum only
Sterilization	Ethylene oxide
Lot certificates	Sterility and performance tests

Biosart® 250 Funnels, Ready to Use Filter Funnels, 250 ml, 50 Units

Description	Order No.
Biosart® 250 Funnel, 50 units, individually, sterile-packaged	1640725ACK
Biosart® 250 Funnel, 50 units, sterile-packaged	1640725ALK

Further information available on request f.o.c. Order no. SL-3017-e

Combisart® – The Sterile-vented Filter Station Individual and Multi-branch Systems

The Sartorius Stedim Biotech Combisart®, system enables you to select the optimal hardware and consumables for your needs in microbiological analysis or particle count in quality assurance. Combisart® features a modular design and field-proven standard accessories to make your choice easier.

Description

At the heart of the Combisart® system is a high-grade stainless steel manifold or individual system designed to accommodate all types of filter holders and funnels such as:

- Ready-to-use units like Microsart® Funnels 100 and 250, Microsart® @filter 100 and 250, Biosart® 100 Monitors and Biosart® 250 Funnels
- Flammable units such as stainless steel funnels for colony counting
- Autoclavable re-usable funnels made of glass or polycarbonate

The outlet of the 1- and 3-branch manifolds are newly Quick Connection Nipples, which could be used together with Quick Connection Couplings (more information under Microsart® Combi.jet) or as hose nipples for vacuum tubings. The low height of the manifold ports is particularly advantageous for working on a clean bench. For low number of samples, we recommend the use of the 1-branch manifold 16844 or the individual base 16841 on the top of a suction flask. For large number of samples, we recommend the 3- or 6-branch manifolds.

Sterile Venting

A special feature of the Combisart® system is the stainless steel three-way valve (tap). They allows the vacuum for each filter holder to be individually controlled and each filter station to be sterilely vented. This rules out secondary contamination of the underside of the filter.

Sterilization

The system is compliant with ISO 8199 with regards to the sterilization methods of the equipment described in the "General Guide to enumeration of micro-organisms by culture". Since the most reliable sterilization method is autoclaving, the Combisart® design offers a unique advantage for this method. After inserting the membrane filters in the filter holders, you can simply unscrew them as an entire unit from each workstation and autoclaved them. This method increases reliability and saves sterilization capacity.

The Right Equipment for Your Application

In connection with the single base 16840 (for 50 mm membranes) the manifolds are flexible to adapt disposable Biosart® 250 or stainless steel funnels. The stainless steel filter support of the single base 16840 allows a homogenous distribution of the residues on the membrane filter surface.

Alternatively to 16840 the Microsart® Base 47 mm is highly recommended for all 47 mm membrane filters, Microsart® Funnels and for Microsart® @filter.

The Biosart® 100 adapter 16424 ensures that the Monitors are positioned perfectly, minimizing the risk of contamination during filtration.

3 or 6 polycarbonate holders of the type 16511 can be screwed onto the manifold directly.

Glass units (16306 or 16307) can be fitted by using corresponding adapter-|stoppercombinations.

Maximum Flexibility

The turnable single base for 50 mm membranes 16840 or the Microsart® Base 47 mm features additional advantages you will benefit from:

- You can pour out a non-filterable sample from each unit.
- Filtration equally easy for left- or right handed users in your laboratory, because funnels can be positioned to suit the individual user.

Some of the advantages you will benefit from when using the Combisart® System:

Safe & Reliable

- Sterile venting of each membrane after filtration
- Sterilization acc. to ISO 8199
- Special polished stainless steel surfaces allow easy cleaning & rinsing
- Low height is advantageous for working on a clean bench

Saves Time

- Filtration of 3 or 6 samples in parallel
- Easy pouring out of non-filterable samples
- Equally easy for right- and left-handed users

Economical

- Maximum flexibility due to different set-ups
- Space-saving in the autoclave
- Stainless steel 304 long lifecycle

Combisart® Hardware-set-ups

Filtration systems fast and easy completed at www.sartorius-stedim.com/microbio









Specifications

Stainless steel quality	High-grade stainless steel: B.S. 304S31 AISI 304
Dimensions L f H f D [mm]	3-branch manifold: 435 f 103 f 120 6-branch manifold: 910 f 103 f 120
Max. operating pressure	Vacuum only
Sterilization	By autoclaving (max. 134 °C), By dry heat (max. 180 °C), By flaming, By other methods acc. to ISO 8199
Parts and materials	Lid, funnel, base part, filter support, clamp and tap made of stainless steel. Silicone flat gasket. Silicone lid seal
Flow rate per filter station for water at 90% vacuum	200 ml/min with 0.2 μm membrane filter 600 ml/min with 0.45 μm membrane filter
Filtration area	12.5 cm² (if using stainless steel funnels)
Suitable membrane	50 mm (47 mm, if using a 47 mm frit 6980103) filter diameter
Outlet spout (individual system)	10 mm outer diameter
Inlet (branches only)	Female thread, TR 20 f 2
Outlet (1- and 3-branches only)	Quick Connection Nipple DN 7 (tubings with DN 10 are max. connectable)
Outlet (6-branch)	Hose nipple DN 10

Combisart® Individual System and Multi-branch Manifolds, Made of High-grade Stainless Steel, Pre-assembled with Stainless Steel Funnels and Lids

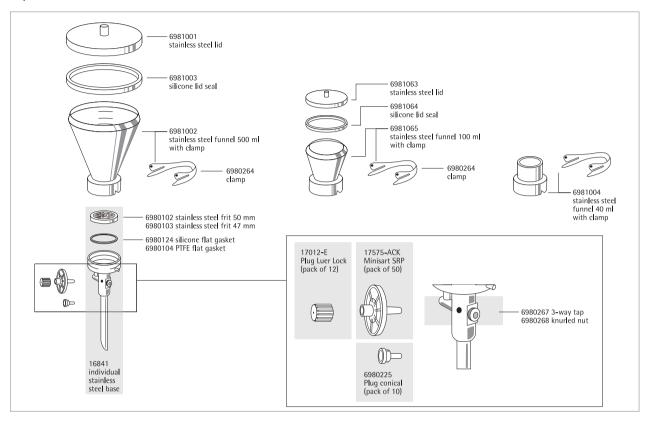
Description	Capacity	Order No.
Combisart® individual filter holder, stainless steel, 100 ml	1 f 100 ml	16219-CS
Combisart® individual filter holder, stainless steel, 500 ml	1 f 500 ml	16201-CS
Combisart® 1-branch stainless steel manifold, 100 ml	1 f 100 ml	16844-CS
Combisart® 1-branch stainless steel manifold, 500 ml	1 f 500 ml	16845-CS
Combisart® 3-branch stainless steel manifold, 100 ml	3 f 100 ml	16824-CS
Combisart® 3-branch stainless steel manifold, 500 ml	3 f 500 ml	16828-CS
Combisart® 6-branch stainless steel manifold, 100 ml	6 f 100 ml	16832-CS
Combisart® 6-branch stainless steel manifold, 500 ml	6 f 500 ml	16831-CS

Combisart® Individual and Multi-branch Bases, Made of High-grade Stainless Steel, Without Funnels and Lids, to Accommodate Various Funnel Types

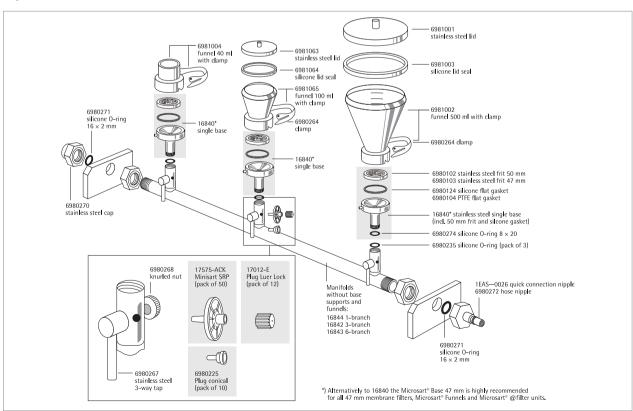
Description	Order No.
Combisart® individual base, stainless steel, with frit (50 mm), to accommodate stainless steel funnels and Biosart® 100 250	16841
Combisart® 1-branch stainless steel manifold, without frit	16844
Combisart® 3-branch stainless steel manifold, without frits	16842
Combisart® 6-branch stainless steel manifold, without frits	16843
Combisart® Single base with frit (for 50 mm membranes), stainless steel, accommodate stainless steel funnels and Biosart® 100 250	16840
Microsart® Base 47 mm, with frit, stainless steel base for Combisart® and Microsart® Combi.jet Optimized for the use with 47 mm membranes, Click-Fit closure for Microsart® Funnel, Microsart® @filter (other funnel types sealed by bayonet closure)	1ZU0002

Combisart® Hardware Set-Ups – Choose complete filtration systems easy and fast under: http://www.sartorius-stedim.com/microbio

Replacement Parts for Combisart® Individual Filter Holders



Replacement Parts for Combisart® Manifolds



Accessories and Replacement Parts for the Combisart® System

Description	Quantity	Order No.
Minisart® SRP25, sterile filter for venting, 0.2 μm, individually sterile-packaged, could be autoclaved 5 times.	50	17575ACK
Plug Luer Lock, to close the Minisart® inlet, if sterile venting is not required	12	17012E
Plug, conical, to close the venting hole beside the 3-way-valve, if sterile venting is not required	10	6980225
Silicone O-ring for single base 16840 male thread (also 1ZU0002)	3	6980274
Silicone O-ring for manifold female threads	3	6980235
Silicone flat gasket underneath the frit (16840)	1	6980124
PTFE flat gasket underneath the frit (16840)	1	6980104
Stainless steel frit, 50 mm diameter (16840)	1	6980102
Stainless steel frit, 47 mm diameter (16840)	1	6980103
Quick Connection Nipple, stainless steel	1	1EAS0026
Hose nipple, stainless steel, DN 10	1	6980272
Stainless steel frit for Microsart® Base 47 mm (1ZU0002)	1	1ZU0001

Funnels, Lids, Seals and Filter Holders to Connect on the Combisart® System

Description	Capacity	Membrane Filter ‡	Order No.
Stainless steel funnel with closure clamp	100 ml	47 50 mm	6981065
Lid, stainless steel	for 100 ml funnel		6981063
Lid seal, silicone	for 100 ml funnel		6981064
Stainless steel funnel with closure clamp	500 ml	47 50 mm	6981002
Lid, stainless steel	for 500 ml funnel		6981001
Lid seal, silicone	for 500 ml funnel		6981003
Stainless steel funnel with closure clamp	40 ml	47 50 mm	6981004
Polycarbonate filter holder, complete with filter support and funnel	250 ml	47 mm	16511
Glass filter holder, complete with filter support, funnel and metal clamp	30 ml	25 mm	16306
Glass filter holder, complete with filter support, funnel and metal clamp	250 ml	47 50 mm	16307

Combisart® Adapter, to Accommodate Various Funnel Types

Description	Adaptation	Order No.
Biosart® 100 Adapter, silicone	Biosart® 100 Monitors onto 16840 (Combisart® single base) or onto 16841 (individual base)	16424
Biosart® 100 Adapter, stainless steel with silicone stopper	Biosart [®] 100 Monitors onto Combisart [®] manifolds 16844, 16842 and 16843	16835
Glass funnel Adapter, stainless steel with silicone stopper	16306 15 (glass funnel, 30 ml) onto Combisart® manifolds 16844, 16842 and 16843	16836
Glass funnel Adapter, stainless steel with silicone stopper	16307 (glass funnel, 250 ml) onto Combisart® manifolds 16844, 16842 and 16843	16837

Microsart® Combi.jet 2-branch Stainless Steel Manifold for Microbiological Analysis



The Microsart® Combi.jet is a 2-branch manifold, made of high-grade stainless steel. The manifold has been specifically designed for the use together with the Microsart® e.jet Transfer Pump. The system is able to create sufficient vacuum for vacuum filtration concomitantly transferring the filtered liquid directly to waste. Microsart® Combi.jet and Microsart® e.jet can be easily connected and disassembled by the innovative Quick Connection technology.

Compact Design

The complete traditional equipment, such as connectors, tubes, suction flask, protection filter, Woulff's bottle and a vacuum pump, requires a lot of laboratory space and is time consuming to operate and maintain. Microsart® Combi.jet reduces operating complexity due to its small and compact design. The Transfer Pump Microsart® e.jet fits visually and ergonomically into this design.

Quick Connection

Building-up the vacuum filtration system is easy and fast thanks to the innovative Quick Connection Coupling and Nipples at the Microsart® Combi.jet manifold and Microsart® e.jet Transfer Pump. Simply push-to-connect for assembling and pull-to-disassembling the whole system within seconds.

Sterile Venting

A special feature of the Microsart® Combi.jet manifold are the stainless steel three-way valves (taps). They allow the vacuum for each filter holder to be individually controlled and each filter station to be sterilely vented. This rules out secondary contamination of the underside of the filter.

Maximum Flexibility

The Microsart® Combi.jet enables you to select the optimal hardware and consumables for your needs in microbiological analysis in quality assurance. At the heart of the whole system is the Microsart® Combi.jet, the stainless steel 2-branch manifold, designed to accommodate all types of filter holders and funnels such as:

- Ready-to-use units Microsart® @filter 100 and 250
- Ready-to-use units Microsart® Funnel 100 and 250
- Ready-to-use units Biosart® 100 Monitors
- Ready-to-use units Biosart® 250 Funnels
- Flammable units such as stainless steel funnels
- Autoclavable glass filter holders
- Autoclavable polycarbonate filter holders

Reliability: Ideal for Microbiology Applications

- Sterile venting after filtration
- Easy to clean and sanitize
- Smooth and reliable filtration

Economically Efficient

- Saving time due to Quick Connection technology
- Saving work space (saves 70%)
- No need of suction flasks and water traps

Specifications

Stainless steel quality	High-grade stainless steel: B.S. 304S31 AISI 304
Dimensions L f H f D [mm]	246 f 98 f 130
Max. operating pressure	Vacuum only
Sterilization	By autoclaving (max. 134 °C)
Parts and materials	Manifold: stainless steel, silicone O-ring
Quick Connection Coupling	PVDF, closure: stainless steel, sealing: FKM FPM
Inlet (manifold)	Female thread, TR 20 f 2
Outlet	Quick Connection Coupling (female), inner diameter NW 7, non-shut-off

Microsart® Base 47 mm

Materials	Stainless steel, silicone O-ring
Suitable membrane filter diameter	47 mm
Filtration area (e. g. for the use with Microsart® Funnels)	12.5 cm ²

Microsart® Combi.jet 2-branch Manifold, Made of High-grade Stainless Steel, without Frits and Funnels, to Accommodate Various Funnel Types

Description	Order No.
Microsart® Combi.jet 2-branch manifold, without frits	16848-CJ
Microsart® Base 47 mm, with frit, stainless steel base for Combisart® and Microsart® Combi.jet Optimized for the use with 47 mm membranes, Click-Fit closure for Microsart® Funnel and Microsart® @filter (other funnel types sealed by bayonet or adapter)	1ZU0002

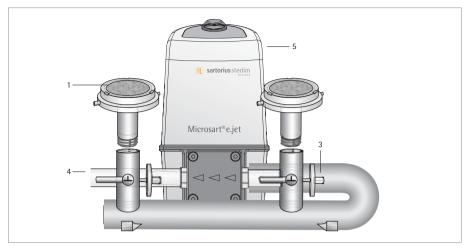
Accessories and Replacement Parts for Microsart® Combi.jet

Description	Quantity	Order No.
Minisart® SRP25, sterile filter for venting, 0.2 μm, individually sterile-packaged, could be autoclaved 5 times	50	17575ACK
Plug Luer Lock, to close the Minisart® inlet, if sterile venting is not required	12	17012E
Plug, conical, to close the venting hole beside the 3-way-valve, if sterile venting is not required	10	6980225
Silicone O-ring for Microsart® Base 47 mm male thread	3	6980274
Silicone O-ring for manifold female threads	3	6980235
Combisart® single base, stainless steel, optimal for the use with 50 mm membrane filters, funnel closure by bayonet or adapter	1	16840
Microsart® Combi.jet Coupling, Quick	1	1EAS0022

Funnels and filter holders to connect onto the Microsart® Combi.jet manifold are equivalent to those for the use with the Combisart® system (page 231).

How to Set-up a Vacuum Filtration System

Microsart® Combi.jet 2-branch Stainless Steel Manifold plus Microsart® e.jet



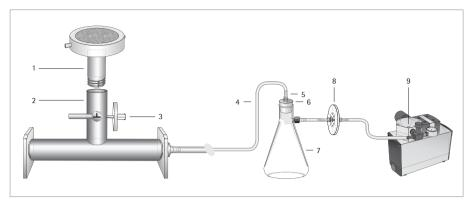
The filter stations are directly connected to a Transfer Pump for simultaneous transfer of the filtrate to waste. Easy assembling thanks to Quick Connection technology.

Order Information

Pos.	Description	Order Qty.	Order No.	Detailed Information on Page
	Microsart® Combi.jet stainless steel equipment:			237
1	Microsart® Base 47 mm	2	1ZU0002	
2	Microsart® Combi.jet 2-branch manifold	1	16848-CJ	
	Sterile venting of the filter station:			234
3	Minisart® SRP25, 0.2 μm	1	17575ACK	
4	Silicone tubing, pressure-sided,1 m	2*	1ZAS0007	249
	Vacuum Pump:			248
5	Microsart® e.jet Transfer Pump, 230 V, 50 Hz	1	166MP-4	
	Additional accessories:			
	Microsart® @filter 100, sterile filter units,			
	packaged on trays	1	16D0110-H6TG	226
	Stainless steel tweezers	1	16625	253
	Colony Counter	1	17649	252
	Incubator	1	18113	252
	Container for anaerobic incubation	1	16671	253

 $[\]ensuremath{^{\star}}$ required length depends on distance between Transfer Pump and drain

Combisart® 1-branch Stainless Steel Manifold Plus Microsart® mini.vac



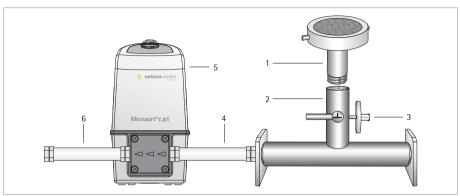
The filter station is connected to a suction flask, which is connected to a filtrate-protected vacuum pump.

Order Information

Pos.	Description	Order Oty.	Order No.	Detailed Information on Page
	Combisart® stainless steel equipment:			231
1	Combisart® single base, 50 mm	1	16840	
2	Combisart® 1-branch manifold	1	16844	
	Sterile venting of the filter station:			234
3	Minisart® SRP25, 0.2 μm	1	17575ACK	
4	Rubber vacuum hose, 1 m	3*	16623	246
	Suction flask and stopper:			245
5	Tube connector	1	17204	
6	Silicone stopper	1	17173	
7	Suction flask, 2 liters	1	16672	
	Water trap for pump protection:			246
8	Vacusart®, 0.45 μm	1	17804M	
	Vacuum Pump:			247-249
9	Microsart® mini.vac, 230 V, 50 Hz	1	16694-2-50-06	
	Additional accessories:			
	Microsart® e.motion Dispenser	1	16712	239
	Stainless steel tweezers	1	16625	253
	Colony Counter	1	17649	252
	Incubator	1	18113	252
	Stainless steel prefilter attachment	1	16807	253
	Container for anaerobic incubation	1	16671	253

^{*} required length depends on distance between the filter station and the vacuum source

Combisart® 1-branch Stainless Steel Manifold plus Microsart® e.jet



The filter station is directly connected to a vacuum fluid pump for simultaneous transfer of the filtrate to waste. Easy assembling thanks to Quick Connection technology.

Order Information

Pos.	Description	Order Qty.	Order No.	Detailed Information on Page
	Combisart® stainless steel equipment:			231
1	Combisart® single base, 50 mm	1	16840	
2	Combisart® 1-branch manifold	1	16844	
	Sterile venting of the filter station:			234
3	Minisart® SRP25, 0.2 μm	1	17575ACK	
4	Silicone tubing with Quick Connection			
	Coupling, 20 cm, vacuum-sided	1	1ZA0006	249
	Vacuum Pump:			248
5	Microsart® e.jet Transfer Pump	1	166MP-4	
6	Silicone tubing, pressure-sided 1 m	2*	1ZAS0007	249
	Additional accessories:			
	Microsart® e.motion Dispenser	1	16712	240
	Stainless steel tweezers	1	16625	253
	Colony Counter	1	17649	252
	Incubator	1	18113	252
	Stainless steel prefilter attachment	1	16807	253
	Container for anaerobic incubation	1	16671	253

 $[\]ensuremath{^{\star}}$ required length depends on distance between vacuum source and drain

Traditional Multi-branch Manifolds and Individual Filter Holders Made of Stainless Steel, Glass and Polycarbonate

Individual Filter Holders

The three stainless steel holder types differ only in the funnel capacity (either 40 ml, 100 ml or 500 ml). They have been designed specifically for applications in which the particles or microorganisms retained on the membrane filter surface are of interest. The stainless steel frit filter support ensures a uniform distribution of the residues. Simple handling is very important regarding routine examinations. Stainless steel taps in the base allow the vacuum to be turned on and off. The special closure clamps simplify the addition or removal of the funnels adding to the ease of use.

Multi-branch Manifolds

The manifold systems are available with 100 ml or 500 ml capacity funnels. The three or six separate filter holders save time when mass examinations have to be carried out. Due to the stainless steel taps on the manifold ports, the vacuum for each holder can be turned on and off individually. The stainless steel frit allows homogenous distribution of the residues on the membrane filter surface. Funnel and filter support can be disinfected by flaming.

Glass Filter Holders

These filter holders are available for the filtration of small volumes with a 30 ml top part and for larger volumes with a 250 ml top part. They can be sterilized by autoclaving (max. 134 °C) or by dry heat (max. 180 °C). The glass frit ensures uniform distribution of retained residue.

Polycarbonate Filter Holders

Type 16510 is complete with receiver flask, and can be operated with vacuum as well as with slight overpressure (0.5 bar is recommended for highest standing times). Type 16511 is like 16510, but without receiver flask. It is used on a suction flask or a vacuum manifold e. g. Combisart® systems. Both devices can be sterilized by autoclaving (max. 121 °C).













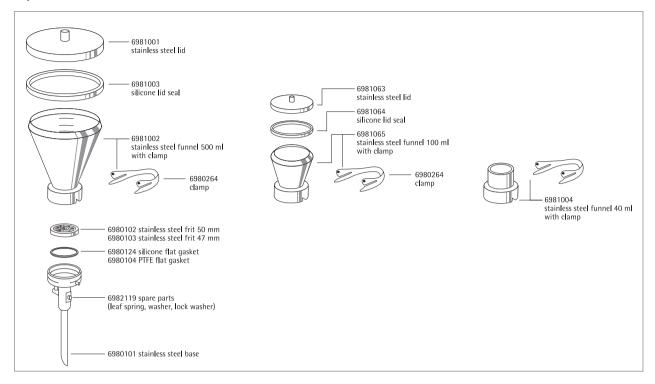


Specifications

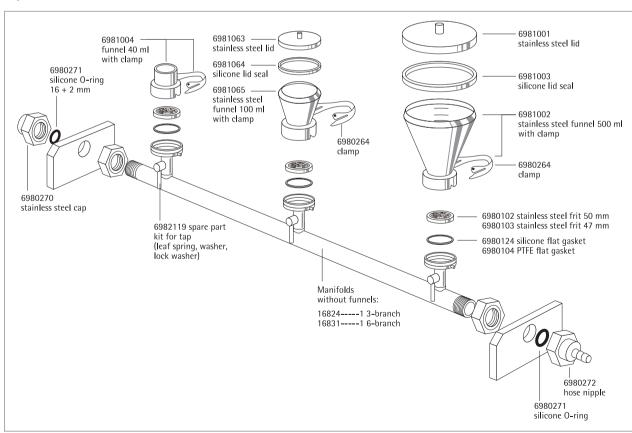
Stainless Steel Multi-branch Manifolds and Individual Filter Holders

Stainless steel quality	High-grade stainless steel: B.S. 304S31 AISI 304
Dimensions W × H × D [mm]	3-branch manifold: 3 × 100 ml: 432 × 184 × 120 3 × 500 ml: 442 × 262 × 132 6-branch manifold: 6 × 100 ml: 906 × 268 × 120 6 × 500 ml: 916 × 329 × 132
Max. operating pressure	Vacuum or max. 2 bar 29 psi pressure
Sterilization	By autoclaving (max. 134 °C), By dry heat (max. 180 °C), By flaming, By other methods acc. to ISO 8199
Parts and materials	Lid, funnel, base part, – filter support, clamp and tap made of stainless steel. Silicone flat gasket. Silicone lid seal
Flow rate per filter station for water at 90% vacuum	200 ml/min with 0.2 μm membrane filter 600 ml/min with 0.45 μm membrane filter
Filtration area	12.5 cm²
Suitable membrane filter diameter	50 mm (47 mm, if using a 47 mm frit filter support 6980103)
Outlet spouts (individual system)	10 mm outside diameter
Outlet (branches only)	Hose nipple, DN 10

Replacement Parts for Traditional Individual Filter Holders



Replacement Parts for Traditional Manifolds



Individual Stainless Steel Filter Holders, Pre-assembled with Stainless Steel Funnels and Lids

Description	Capacity	Order No.
Individual stainless steel filter holder, 100 ml	1 f 100 ml	16219
Individual stainless steel filter holder, 500 ml	1 <i>f</i> 500 ml	16201
Individual stainless steel filter holder without lid, 40 ml	1 <i>f</i> 40 ml	16220

Multi-branch Manifolds, Stainless Steel, with Stainless Steel Funnels and Lids

Description	Capacity	Order No.
3-branch stainless steel manifold, 100 ml	3 f 100 ml	16824
3-branch stainless steel manifold, 500 ml	3 f 500 ml	16828
6-branch stainless steel manifold, 100 ml	6 f 100 ml	16832
6-branch stainless steel manifold, 500 ml	6 f 500 ml	16831

Glass Filter Holders

Description	Capacity	Membrane Filter Diameter	Order No.
Glass filter holder, complete with filter support, funnel and metal clamp	30 ml	25 mm	16306
Glass filter holder, complete with filter support, funnel and metal clamp	250 ml	47 50 mm	16307

Polycarbonate Filter Holder

Description	Capacity	Membrane Filter Diameter	Order No.
Polycarbonate filter holder, with 250 ml top part and receiver flask, for vacuum or pressure filtration	250 ml	47 mm	16510
Polycarbonate filter holder, with 250 ml top part, for vacuum filtration only	250 ml	47 mm	16511

Accessories for Vacuum Filter Holders and Manifold Systems

Suction Flasks and Stoppers

Suction Flask, 2 Liter Capacity

Vacuum-resistant flask made of duran 50 glass with plastic safety hose nipple according to the – German Industrial Standard No. 12476. Outer diameter of the hose nipple, 9 mm. Inner diameter of the opening, 60 mm. Stoppers are not enclosed.

A 1-liter capacity flask is available for countries which do not have safety restrictions on glass hose nipples.



Order Numbers for Suction Flasks

Description	Order No.
Suction flask, 5 liters acc. to DIN 12476, incl. stopper 75 D and glass tube	166721
Suction flask, 2 liters acc. to DIN 12476, without stopper	16672
Tube connector for connecting a Combisart® stainless steel manifold to a suction flask 1 or 2 liters (not necessary when a Vacusart® is connected directly to the bored stopper)	17204
Suction flask, 1 liter (not available in countries which have safety restrictions on glass hose nipples)	16606

Replacement Parts for Suction Flasks

Description	Order No.
Glass tube for silicon stopper 75 D for suction flask 5 liters 166721	1EAQ0017
Bored stopper 75 D for suction flask 5 liters 166721	1EAS0019
Assembling kit for hose barb for suction flask 5 liters 166721	1EA0018
Hose barb, complete, Polypropylene, for suction flask 2 liters 16672	6983003

Order Numbers for Bored Stoppers for Suction Flask 2 Liters 16672

Description	Adaptation	Order No.
Silicone stopper	Combisart [®] individual base 16841 or other individual stainless steel filter holders (16201, 16219, 16220) onto the suction flask 16672	17173
Silicone stopper	16306 15 (glass funnels, 30 ml) onto the suction flask 16672	17174
Silicone stopper	16307 (glass funnel, 250 ml) onto the suction flask 16672	17175

Order Numbers for Bored Stoppers for Suction Flask 1 Liter 16606

Description	Adaptation	Order No.
Silicone stopper	Combisart [®] individual base 16841 or other individual stainless steel filter holders (16201, 16219, 16220) onto the suction flask 16606	17004
Silicone stopper	16306 15 (glass funnels, 30 ml) onto the suction flask 16606	17005
Silicone stopper	16307 16 (glass funnel, 250 ml) onto the suction flask 16606	17006

Water Traps

Used between suction flask and vacuum source, in order to prevent overflow of filtrate into an electric vacuum pump



Vacusart®

Vacusart® is a ready-to-connect filtration unit, consisting of a polypropylene housing and a hydrophobic, but air-permeable PTFE membrane with a pore size of 0.45 µm. Vacusart® is perfectly suitable for the protection of vacuum pumps. It could be put directly into the hole of the bored stopper and connected with the rubber hose to the vacuum pump.

Description	Order No
-------------	----------

Vacusart® water trap, pack of 3

17804-----M



Woulff's Bottle, 500 ml

Used between suction flask and vacuum source. Allows simple control of the vacuum with glass units without a separate tap and prevents furthermore the filtrate from overflowing from the suction flask.

Description	Order No.
Woulff's bottle, 500 ml	16610



Rubber Vacuum Hose (1 Meter)

Thick-walled rubber hose for connecting the system components, e. g. suction flasks, vacuum pumps, etc. When ordering, please state length required in meters.

Description	Order No.
Rubber vacuum hose (1 meter)	16623

Electric Vacuum Pumps

Microsart® mini.vac Microsart® maxi.vac

Neoprene membrane pumps with low noise level, oil- and maintenance-free; reliable sources of vacuum.

The new vacuum pump series provides up to date technology for daily use in the Microbiology laboratory environment.

The vacuum produced by the new pumps is controlled and can be easily adjusted to your specifications. Thus damageable cells (e.g. bacteria) are concentrated on the surface or a membrane filter under better conditions, which results in decreased sub lethals, higher recovery rates and shorter incubation times.



Specifications of Electric Vacuum Pumps

	Microsart® maxi.vac 16694-2-50-22 16694-1-60-22	Microsart® mini.vac 16694-2-50-06 16694-1-60-06
Delivery [I/min]	22	6
Ultimate Vacuum [mbar]	100	100
Noise level [100 mbar]	57.5-59.0 dBA	53.5 dBA
Operating Pressure [bar]	1	2.5
Materials (contact with filtrate possible)	Aluminum, CR (Neoprene), NBR (Perbunan)	PPS, EPDM, FPM (Viton)
Connectors for Tube [mm]	ID 9	ID 4
Ambient Temperature	540 °C	540 °C
Mains	16694-2-50-22: 230 V 50 Hz 16694-1-60-22: 115 V 60 Hz	16694-2-50-06: 230 V 50 Hz 16694-1-60-06: 115 V 60 Hz
Motor Protection	IP 44	IP 20
Power P1 [W]	130	65
Operating Current [A]	0.9	0.63
Weight [kg]	7.1	1.9
Dimensions W f H f D [mm]	261 f 204 f 110	164 f 141 f 90
Recommended application	All multi-branch manifolds individual filter station	Single filtration run up to 3-branch manifolds



Order Numbers

Description	Order No.
Microsart® maxi.vac for multiple filtration runs, 230 V, 50 Hz	16694-2-50-22
Microsart® maxi.vac for multiple filtration runs, 115 V, 60 Hz	16694-1-60-22
Microsart® mini.vac up to 3 filter stations in parallel, 230 V, 50 Hz	16694-2-50-06
Microsart® mini.vac up to 3 filter stations in parallel, 115 V, 60 Hz	16694-1-60-06

Replacement Parts	Order No.
Replacement kit for 16694-2-50-22 and -1-60-22, set of one membrane, two valve springs and two head seals	1ED0055
Replacement kit for 16694-2-50-06 and -1-60-06, set of one membrane, two valve springs and two head seals	1ED0054
Sound absorber for 16694-2-50-22 and -1-60-22	1EH0002
Sound absorber for 16694-2-50-06 and -1-60-06	1EH0001
Fine adjustment head for 16694-2-50-22 and -1-60-22	1EV0002
Fine adjustment head for 16694-2-50-06 and -1-60-06	1EV0001
Fine adjustment head for 16694-2-50-06 and -1-60-06, for pressure filtration	1EV0003







Microsart® e.jet Transfer Pump with Quick Connection

The Microsart® e.jet is a new vacuum laboratory pump able to create sufficient vacuum for vacuum filtration and concomitantly transferring the filtered liquid directly to waste. The second generation of Microsart® e.jet is ideal for sample preparation in Microbiology achieving a trans membrane pressure of 600 mbar and a higher flow rate of > 4.0 NI/min (4.0 Normliters water displacement by air in one minute). Constant flow rates and a defined maximum vacuum quarantee smooth and reliable filtration.

Reducing Operating Complexity

Until now vacuum equipment for the Membrane Filtration Method consists of numerous parts including connectors, tubes, vacuum containers, protection filter, Woulff's bottle and a vacuum pump. After several samples the vacuum must be broken to empty the filtrate collection container. The complete traditional equipment requires far more laboratory space and is time consuming to operate and maintain. Microsart® e.jet will eliminate the need for side-arm flasks or Woulff's bottles from the laboratory filtration bench.

The Microsart® e.jet pump is an ideal accessory for manifolds up to 3 filter stations. Compared to traditional equipment Microsart® e.jet and a stainless steel manifold require only 30% of the average space meaning in particular less congestion working in Laminar Flow Cabinets.

Traditional vacuum pumps often loose their efficiency and capability to generate sufficient vacuum, when liquid is drawn into the pump head. The Microsart® e.jet is designed to pump both gas and liquids, meaning no loss of efficiency or malfunctions from water drawn into the pump head.

Quick Connection

Building-up the vacuum filtration system is easy and fast thanks to the innovative Quick Connections. The Microsart® e.jet Transfer Pump is equipped with Quick Connection Nipples assembled to Quick Connection Couplings on hose nipples for DN 10 tubings. Simply push-to-connect for assembling and pull-to-disassembling the whole system within seconds. The Quick Connections are non-shut-off.

Some of the advantages you will benefit from when using the Microsart® e.jet

- Ideal for microbiology applications
- No need of suction flasks and water traps
- Saving 70% of work space while saving money – that's economic efficiency



Specifications

Technical Specifications

recilinear opecimeations	
Flow rate	> 4.0 NI/min
Max. vacuum	0.4 bar
Max. pressure	1.0 bar
Mains	100-240 V 50-60 Hz
Materials (in contact with filtrate)	PTFE, ETFE, Polypropylene, EPDM, POM, PSU
Weight [g]	Pump: 1425.3; Power supply: 202.8
Dimensions W f L f H [mm]	120 f 170 f 190
Max. ambient Temp.	+ 5+ 40 ° C
Max. temp of liquid	+5+80 °C
Max. viscosity	<150 cSt
Protection type	IP 64
Protection class	III
Inlet outlet	Quick Connection on hose nipples for DN 10 tubings

Order Information

Description	Order Number	No. in Picture
Microsart® e.jet Transfer Pump with Quick Connection,	166MP-4	1
without tubings, inlet and outlet hose nipples for DN 10 tubings		

Accessories

Tubing with Quick Connection Coupling (PSU), silicone, 20 cm, for vacuum-sided connection, inner diameter DN 10, outer diameter DN 20, wall thickness 5 mm (when ordering, please state length required in meters)	1ZA0006	2
Silicone tubing, 1 m, for pressure-sided connection, inner	1ZAS0007	3
diameter DN 10 outer diameter DN 14 wall thickness 2 mm		

Replacement Parts

Description

Description	
Pump head complete for 166MP-3 and 166MP-4	1EP0001
Power supply complete for 166MP-3 and 166MP-4	1EE0007
Threaded Fittings	
Quick Connection set, 2 Nipples (POM) on R ³ / ₈ " male thread and 2 Couplings (PSU) on DN 10 hose nipple	1EAS0027 4
Quick Connection Nipple, stainless steel	1EAS0026 5
DN 10 hose nipple on R ³ / ₈ " male thread	1EAF0020



Order Numbers Traditional Pumps

Description	Order No.
Multiple filtration runs: 13 mbar final vacuum, 26 I/min max., 220 V, 50 Hz	16612
Multiple filtration runs: 13 mbar final vacuum, 26 l/min max., 110 V, 60 Hz	16615
Individual filtration run: 100 mbar final vacuum, 20 l/min max., 220 V, 50 Hz	16692
Individual filtration run:	16695



Replacement Parts	Order No.
Set of two neoprene membranes, four valve springs and two neoprene head seals for 16612 16615	6986017
Set of one neoprene membrane, two valve springs	6986105



Water Jet Pump

Simple vacuum source. For connection to a water tap with G 3/4 male thread.

Description	Order No.
Water jet pump, with G 3/4 female thread	16611



Hand-operated Vacuum Pump

Practical vacuum source, also outside of a laboratory. Up to 80% vacuum can be obtained. The body is of PVC. Supplied completely with gauge, vacuum release lever and a 60-cm length of clear plastic tubing.

Description	Order No.
Hand-operated vacuum pump with gauge	16673



Dosing Syringe

The most convenient way to moisten the NPS with water is to use a dosing syringe with an adapted Minisart® syringe filter. Simultaneous sterilization and dispensing of demineralized water in 3.5 ml steps is easily done by dropping the sinker at the end of the suction tubing into the water, then filling the dosing syringe and dispensing sterile water by operating the twigger automatically.



Description	Order No.
Dosing syringe, 0.5–5 ml	16685-2
Minisart®, 0.2 μm, individually, sterile-packaged	17597K
Replacement part: tubing with sinker for 16685–2 and 16685	6986125
Service Kit for Dosing Syringe 166852	1EP0002



Colony Counter

Compact, handy battery-operated colony counter, it is as simple to use as a ball-point pen, and has a 4-digit LCD-display. The counter is supplied with an additional marker refill.

Description	Order No.
Colony counter	17649
Replacement part: Black marker refill	6981540



Incubator

Compact, space-saving incubator for the incubation of membrane filters on nutrient pads or other nutrient media. The incubator has a capacity of 15 liters and is designed to hold the following numbers and sizes of petri dishes: 200 *f* 47 mm or 160 *f* 56 mm | 60 mm or 72 *f* 90 mm.

The swing-up cover and removable insertion plate simplify loading and unloading. The cover is opaque, avoiding light penetration into the chamber.

Specifications

Incubator	18113
Voltage [V]	230
Frequency [Hz]	50 60
Rated power [kW]	0.2
Weight [kg]	5.5 12
Max. load for insertion plate [kg lbs]	5 12
Dimensions W f H f D [mm]	Inner 270 f 205 f 288 Outer 340 f 270 f 431
Temperature range	20 °C (or 5 °C above room temperature) to 50 °C
Temperature deviation	Less than ±0.2 °C (at 37 °C and RT 20 °C)
Spacial temperature deviation	Less than ±0.8 °C
Capacity	Approx. 15 liters

Description	Order No.
Incubator	18113

Stainless Steel Tweezers

Membrane filters should only be handled with suitable tweezers to avoid contamination which can result from hand contact. Sartorius Stedim Biotech stainless steel tweezers can be flamed and they are autoclavable. They have blunt-edged tips for a careful, firm hold of the membrane filter.



Description Order No.

Stainless steel tweezers 16625

Stainless Steel Prefilter Attachment

The stainless steel prefilter holder allows the removal of coarse, solid particles from samples for microbiological analysis before and during the actual bacteria retentive filtration. The device is clipped between funnel and base of the stainless steel vacuum filter holders. It can be autoclaved and flamed. 11301, a white cellulose nitrate (cellulose ester) membrane filter with a pore size of 8 µm is used as the prefilter and it retains the coarse suspended particles from the sample, whereas it allows microorganisms to pass through. These microbes are trapped on the surface of the underlying bacteriaretentive membrane filter (e. g. 0.45 µm). After filtration is complete, the test filter is incubated, and the colonies can grow on the filter surface without disturbance from. or being hidden by, an excess of particles.



Description	Order No.
Stainless steel prefilter attachment	16807
Cellulose nitrate membranes with 50 mm diameter and 8 µm pore size for the prefilter holder, pack of 100, individually, sterile packaged	1130150ACN
Replacement part: support plate, autoclavable, flammable	6981139

Container for Anaerobic Incubation

Stainless steel container with 11.8 cm inner diameter, 10.7 cm depth and a with metal insert for convenient insertion and removal of petri dishes. The plastic lid holds two taps for the vacuum exhaust and for cleaning with inert gas, with 6 mm hose nipples (for 16623), vacuum gauge and sealing ring. For up to fourteen 60 mm, or up to six 90 mm petri dishes.



Description	Order No.
Anaerobic container	16671

School Kit for Microbiological Experiments



Complete Kit

For specific applications in microbiological testing, we recommend our practical, complete kit.

The school kit for microbiological experiments is an ideal teaching aid for instruction in microbiology and environmental protection in schools and other educational institutes. The rugged aluminum case contains all the equipment necessary for microbiological testing.

The handbook included in the case provides general instructions and detailed descriptions of methods for 7 experiments: detection of microorganisms in water, air, and soil; the effects of antibiotics; detection of yeasts on substrates in nature; production of gas through alcoholic fermentation; and bacterial growth at different temperatures.

The vacuum, which is necessary for the filtration, is created with help of a syringe and a 3-way valve.

Contents

Parts Supplied

Aluminum case	
Stainless steel tweezers	16625
Filtration system for samples	Device 16510. 3-way valve 16639. Adapter 17108D. Syringe 16647. Glass fiber filter 13400-013S.
Filtration system for sterile water	Filter holder 16517E. Syringe 16647. Membrane filter 11307-025N.
Inoculation loop	17109
Culture media (nutrient broth)	14132K
Wort nutrient pad sets	14058
Standard nutrient pad sets	14055
Endo nutrient pad sets	14053

Order number

24002

School kit for microbiological experiments, in a lockable aluminum case



Sterility Testing Systems Sterisart® Universal Pump

International pharmacopeias require the complete sterility of pharmaceutical products that are injected into the blood stream or that otherwise enter the body below the skin surface. As a manufacturer of such products, you are required to supply proof of sterility of the final product batch.

The new Sterisart® Universal Pump is available in two versions: as a basic version, 16419, and as an upgraded version, 16420, with display and user software. The pump can be used in clean rooms, integrated into clean benches, or installed countersunk in the working surface of isolators. Its low, compact design has a space-saving footprint – a great benefit for most clean room benchtops and isolators.

Additional Features and Benefits

- Closed system no ventilation for enhanced safety
- Rugged and maintenance-free
- Compact and ergonomic construction
- Modular design
- Pump available with special software (menu-driven prompts for operator guidance; all process sequences can be logged; barcode recognition)

Special brochures available on request. Order no. SLD1003-e, SLD2010



Technical Specifications for Sterisart® Universal Pump

70-650
100-240
50-60
100
Approx. 336 f 260 f 210 (with lever) Approx. 440 f 365 f 485
Approx. 336 f 260 f 210 (with lever)

Ordering Information

Order No.	Description	
16419	Sterisart® Universal pump, basic version	
16420	Sterisart® Universal pump, upgraded version with display user software	

Accessories

Order Number	Description
1ZE0033	Footswitch
1ZG0014	Adapter for Sterisart® NF units, fitting into container for draining of Millipore Equinox pump
1ZG0025	Adapter for Sterisart® NF units, fitting into container for draining (with two slightly different diameters of the fixation-slots) of new Millipore Equinox pump
1ZE0039	Transport trolley
1ZE0040	Communication kit
1ZE0050	Installation kit for isolators

Further accessories are available on request.

Sterility Testing Systems Sterisart® NF





Sterisart® NF is a completely closed system for the sterility testing of pharmaceutical products. It is based on the membrane filter method, however it eliminates the procedure of manipulating the filters. By this the main risk of a secondary contamination and false positive results is eliminated. A peristaltic pump transfers the sample into the filtration units, and after rinsing, the filtration units are filled with media and used for incubation of the filters without any contact to the environment.

Special brochures available on request. Order no. SLD1002-e, SL-2019-e, SLD2006-e, SLD2005-e, SLD2007-e, S--2019-e, SLD2009-e, SLD2011-e

Sterisart® NF Offers the Following Features and Benefits

- Reliable, Sartochem® membrane:
 - High retention of microbes
 - Low adsorption
 - High mechanical stability
- Easy to use:
 - Pre-installed color-coded tube clamps
 - Easy-to-read graduated marks
 - Several user-friendly, practical adapters available
 - Product-|lot number identification
- Safe and protected:
 - Gas-impermeable packaging for protection against sterilants

Specifications

Technical Specifications for Sterisart® NF

Pore size of the Sartochem® membrane filter	0.45 μm, tested with Serratia marcescens	
Filter area	15.7 cm ² in each Sterisart® container	
Flow rate (for water)	500 ml/min at 1 bar approx. 15 psi	
Pore size of the air filters	0.2 μm PTFE, validated acc. to HIMA for the retention of B. diminuta	
Sample container capacity	120 ml (graduation marks at 50, 75 and 100 ml)	
Max. operating pressure	3 bar approx. 44 psi at 20 °C	
Max. operating temperature	50 °C	
Sterilization	ETO (ethylene oxid gas) or gamma irradiation	

Ordering Information

Sterisart® NF alpha Disposable Units for Sterility Testing in Clean Rooms, Individually, Sterile Packaged, ETO-sterilized, Needles Made of Flame-sterilizable Stainless Steel, 10 Units

Type of Sample	Type of Sample Container	Description	Order No.
LVPs	Closed glass bottles with septum	Sterisart® NF alpha with long dual-needle metal spike, sterile-vented	16466ACD
LVPs SVPs	Open containers, i.e. glass ampoules, glass bottles collapsible bags	Sterisart® NF alpha with long needle and protective plate, inclusive sterile venting needle	16467ACD
LVPs SVPs	Open containers, i.e. glass ampoules, glass bottles, collapsible bags	Sterisart® NF alpha with long needle, inclusive sterile venting needle	16467TCD
Medical devices	Tubing systems and bags with Luer or Luer Lock connectors	Sterisart® NF alpha with Luer or Luer Lock connector, inclusive long needle and sterile venting needle	16468ACD

Sterisart® NF gamma Disposable Units for Sterility Testing in Isolators, Individually Sterile, Double-packaged, Gamma Irradiated, Needles Made of Flame-sterilizable Stainless Steel, 10 Units

Type of Sample	Type of Sample Container	Description	Order No.
LVPs	Closed glass bottles with septum	Sterisart® NF gamma with long dual-needle metal spike, sterile-vented	16466GBD
SVPs	Closed glass vials with septum	Sterisart® NF gamma with short dual-needle metal spike, sterile-vented	16476GBD
LVPs, SVPs, eye drops	Closed plastic containers vials ampoules, plastic containers of Blow- Fill-Seal fillings	Sterisart® NF gamma with long needle, (side opening, with solid pointed tip, non-coring), protective plate, inclusive sterile venting need	
LVPs SVPs	Open containers, (i.e. glass ampoules, glass bottles), collapsible bags	Sterisart® NF gamma with long needle and protective plate, inclusive sterile venting needle	16467GBD
Lyophillisates, soluble powders, liquid antibiotics	Closed glass vials with septum	Sterisart® NF gamma with two dual-needle metal spikes of different length, one is sterile-vented	16475GBD
Pre-filled syringes	Syringes with and without needles	Sterisart® NF gamma with syringe-adapter and long dual-needle metal spike, sterile-vented	16469GBD
Medical devices	Tubing systems and bags with Luer or Luer Lock connectors	Sterisart® NF gamma with Luer or Luer Lock connection, inclusive long needle and sterile venting need	16468GBD
New Medical devices	Containers bags with Luer Lock male connectors	Sterisart® NF gamma with female Luer Lock connector	16478GBD

Sterisart® NF gamma Septum, Disposable Units for Sterility Testing in Isolators, Sterisart® NF Containers with Integrated Septum for Reliable Sample Taking during Incubation, Individually Sterile, Double-Packaged, Gamma Irradiated, Needles Made of Flame-sterilizable Stainless Steel, 10 Units

LVPs	Closed glass bottles with septum	Sterisart® NF gamma Septum with long dual-needle metal spike, sterile-vented	16466GSD
LVPs SVPs	Open containers, (i.e. glass ampoules, glass bottles), collapsible bags	Sterisart® NF gamma Septum with long needle and protective plate, inclusive sterile venting needle	16467GSD
Lyophillisates, Soluble powders, Liquid antibiotics	Closed glass vials with septum	Sterisart® NF gamma Septum with two dual-needle spikes of different length, one is sterile-vented	16475GSD
Pre-filled syringes	Syringes with and without needles	Sterisart® NF gamma Septum with syringe-adapter and long dual-needle metal spike, sterile-ven	16469GSD

Accessories

Application	Description	Order No.
Difficult-to-dissolve powders in closed glass vials with septum, non-vacuo	Sterisart® NF gamma tubing system with two dual-needle metal spikes of different length, needles made of flamable stainless steel	
Sterile venting of containers with rinsing solution and nutrient media, additional sterile venting needles, equal to the inclusive needles of the Sterisart® NF units i.e. type 16467, 16468, and 16477	Needle with venting filter, 4 cm, stainless steel, individually sterile packaged, gamma-irradiated, pack size 50	16596HNK

Further units (16464-----ACD GBD) on request.



Re-usable Sterility Test System

Re-usable sterility test system for the sterility testing of injection and infusion solutions. The filter holders are easy to clean, dishwatersafe and autoclavable. The system can be designed according to the needs of the user, and the membrane filter can be chosen according to requirements.



Specifications of the Filter Holders

Material	Glass cylinder; polypropylene base and sealing plug; anodized aluminum closing cap.
Sealing	Silicone gasket, 36/47 mm (6980573) Silicone O-ring, 40.5 f 3.5 mm (6980574)
Filter diameter	47 mm
Filtration area	12.5 cm ²
Capacity	16523: 130 ml (56 ml up to the mark for aerobic incubation at a level of 60 mm, 110 ml up to the mark at the 115-mm level).
Operating pressure	Vacuum only
Sterilization Autoclaving at 121 °C	

General Accessories for the Re-usable Sterility Test System

Description	Order Numbers
Filter holder with 130 ml capacity	16523
Stainless steel manifold	16826
Stainless-steel adapter	17756
T-distributor for 2 filter holders	16966
Filling cap with filling needle	16967
Silicone adapter	16968
Peristaltic pump	16696
Silicone tubing, 4 f 1.5 mm	16699
Holding rod for inlet tube needle	16974
Incubation rack	16975
Tube clamps (tubing clips)	16978
Venting filters, pack size 50	17574K

Additional Accessories for Re-usable Sterility Test System (for Ampoule Testing)

Description	Order Numbers
Inlet tube	16963
Holding tongs	16973
Ampoule breaker	16969
Clamp holder	16976
Support stand	16970

Additional Accessories for Re-usable Sterility Testing System (for Testing Infusion Solutions in Bottles)

Description	Order Numbers
Inlet needle (long)	16964
Inlet needle (short)	169643

Consumables (Membrane Filters, 47 mm, 100 Pieces/Pack) for the Re-usable Sterility Test System

Order Numbers	Pore Size	Description	Application
1130647N	0.45 μm	Cellulose nitrate membrane filter	pH 4-8, most hydrocarbons
1310647HCN	0.45 μm	Cellulose nitrate membrane filter with hydrophobic edge	pH 4-8, most hydrocarbons
1110647N	0.45 μm	Cellulose acetate membrane filter	pH 4-8, most alcohols, hydrocarbons and oils
1350647HCN	0.45 μm	Cellulose acetate membrane filter with hydrophobic edge	pH 4-8, most alcohols, hydrocarbons and oils
1840647N	0.45 μm	Regenerated cellulose membrane filter	pH 3-12, solvent-resistant
1140747N	0.2 μm	Cellulose nitrate membrane filter	pH 4-8, most hydrocarbons
1310747HCN	0.2 μm	Cellulose nitrate membrane filter with hydrophobic edge	pH 4-8, most hydrocarbons
1110747N	0.2 μm	Cellulose acetate membrane filter	pH 4-8, most alcohols, hydrocarbons and oils
1350747HCN	0.2 μm	Cellulose acetate membrane filter with hydrophobic edge	pH 4-8, most alcohols, hydrocarbons and oils
1840747N	0.2 μm	Regenerated cellulose membrane filter	pH 3-12, solvent-resistant

Peristaltic Pump




Specifications

Rotor speed	1.5-220 rpm
Operating voltages and frequencies	110-240 V 50/60 Hz
Speed control ratio	147:1
Power rating	100 VA
Operating temperature	4 °C to 40 °C
Storage temperature range	-40 °C to 70 °C
Weight	5.5 kg 12.1 lbs
Noise	<70 dBA at 1 m
Standards	IEC 335-1, EN 60529 (IP31)
Machinery Directive	98/37/EG EN 60204-1
Low Voltage Directive	73/23/EG EN 61010-1
EMC Directive	89/336/EG EN 50081-1/EN 50082-1

Order Number

16696



Bags for Fluid

Standard Flexboy® Bags

Description

Standard Flexboy® Bags are designed for the preparation, storage and transport of biopharmaceutical solutions, intermediates and final bulk products. They provide a Single-use alternative to traditional glass and rigid plastic carboys in a large variety of applications.

Applications

The broad chemical compatibility of Flexboy® Bags assures the safe processing of a wide range of biopharmaceutical fluids in a variety of applications:

- Fraction collection
- Sample collection
- Buffers and Media sterile filtration & storage
- Bulk Harvest
- Product pooling
- Bulk intermediate hold
- Final Product transport

Cost Reduction and Risk Reduction

Single-use Systems improve process safety as they reduce the risk of cross contamination from batch-to-batch and product-to-product. Cost and time consuming CIP & SIP operations are minimized. This results not only in significant cost savings within the entire process, but also in the optimization of capacity utilization.

Flexibility

Standard Flexboy® bags are available in a variety of bag sizes allowing easy adaptation to process volume and media.

Female and male Luer Lock fittings allow easy and convenient filling, emptying and sampling.

Easy Implementation

Standard Flexboy® Bags with Luer Lock connections are available in bag chamber volumes between 5 ml and 20 l. They are supplied sterilized and ready to use. This allows an easy and convenient process implementation. A series of associated systems such as Flexboy® Trays and Racks facilitate an easy bag handling. Sartorius Stedim Biotech supports users already at the design & implementation phase of a new research and development with the most comprehensive support program that ensures successful design implementation of Singleuse Manufacturing.

Features	Benefits
Multiple manufacturing sites	High security of supply
100% integrity testing of bag and immediate connection	Process safety and integrity
All connections extensively qualified	Safe and robust
Full compliance with ISO11137	Highest sterility assurance level
Standard design	Most designs available from stock

Specifications

Bag Chamber	Multiple Film Construction, EVA Fluid Contact Layer
Tubing	EVA, Silicone
Fittings	Female Luer Lock, Needle free sampling port
Number of Ports	3 (except for 5 ml: 1 Port)
Volumes	5 ml –20 l
Sterilization	By Gamma Irradiation

Security of Supply

Sartorius Stedim Biotech has established multiple manufacturing sites with consistent industrial processes. The expertise of designing Single-use solutions based on collaborative supplier management and customer demand planning ensure a state of the art and robust supply chain that can cope with strong market growth.

Validation

Flexboy® Bags have been qualified applying the most complex and innovative test regimes. Biological, chemical and physical tests combined with extensive extractable testing provide users of Flexboy® with data representing the widest range of process fluids in a variety of processing conditions.

Full compliance with ISO11137 allows sterility assurance level validation of 10⁻⁶ for each Single-use System over its entire shelf life.

Quality Assurance

Sartorius Stedim Biotech Quality Systems for Single-use Products follow applicable ISO and FDA regulations for Medical Devices. Design, Manufacture and Sterilization processes are conducted under conditions that mirror biopharmaceutical operations and meet cGMP requirements.

Flexboy® bags are tested for compliance to:

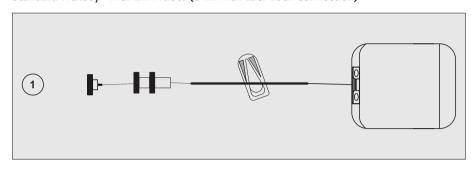
- USP <87>: Biological reactivity tests, in Vitro
- USP <88>: Biological reactivity tests, in Vivo
- USP <661>: Tests for plastic
- USP <788> and E.P. 2.9.19 : Particulate
- ISO 11737: Bioburden
- ISO 11137: Sterilization of Medical Devices

Rapid Supply

The majority of Standard Flexboy® storage systems are available from stock.

Ordering Information

Standard Flexboy® with EVA Tubes (5 ml with Luer Lock Connection)



Part Number	Description	Tubing	Bag Port 1	Bag Port 2	Bag Port 3	Oty/ Box
FB115270	Flexboy® 5 ml	EVA	³ / ₁₆ " <i>f</i> ¹ / ₄ " <i>f</i> 5 cm (2") Female LL + plug, slide clamp	NA	NA	100

Dimensions

5 ml - 31

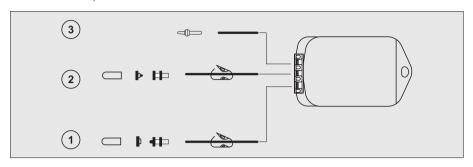
Volume	5 ml	50 ml	150 ml	250 ml	500 ml	1 I	3 I
Length (L) [mm "]	70 2.76	134 5.28	205 8.07	230 9.06	241 9.49	299 11.77	381 15.00
Width (W) [mm "]	59 2.32	95 3.74	85 3.35	94 3.70	130 5.12	155 6.10	223 8.78
Length inc. Tubing (T) [mm "]	110 4.33	231 9.09	302 11.89	327 12.88	338 13.31	396 15.59	478 18.82
Film Surface Area [cm ² in ²]	21 3.3	143 22.2	275 42.6	329 51.0	452 70.0	707 109.6	1346 208.7

5 I - 50 I

Volume	5 l	10 l	20 l
Length (L) [mm "]	376 14.80	621 24.45	654 25.75
Width (W) [mm "]	332 13.07	300 11.81	431 16.97
Length inc. Tubing (T) [mm "]	473 18.62	718 28.27	749 29.57
Film Surface Area [cm² in²]	1929 299.0	3528 546.9	4826 748.0

Ordering Information

Standard Flexboy® with EVA Tubes (50 ml to 3 l with Luer Lock Connection)



Part Number	Description	Tubing	Bag Port 1	Bag Port 2	Bag Port 3	Oty/ Box
FFB102603	Flexboy® 50 ml	EVA	¹ / ₄ " <i>f</i> ⁵ / ₁₆ " <i>f</i> 10 cm (4") LL male + Cap, pinch clamp	$^{1}/_{4}$ " $f^{5}/_{16}$ " f 10 cm (4") LL female + Cap, pinch clamp	³ / ₁₆ " <i>f</i> ¹ / ₄ " <i>f</i> 5 cm (1.97 in.) + septum	20
FFB102643	Flexboy® 150 ml	EVA	¹ / ₄ " <i>f</i> ⁵ / ₁₆ " <i>f</i> 10 cm (4") LL male + Cap, pinch clamp	$^{1}/_{4}$ " f $^{5}/_{16}$ " f 10 cm (4") LL female + Cap, pinch clamp	³ / ₁₆ " <i>f</i> ¹ / ₄ " <i>f</i> 5 cm (1.97 in.) + septum	20
FFB102670	Flexboy® 500 ml	EVA	¹ / ₄ " <i>f</i> ⁵ / ₁₆ " <i>f</i> 10 cm (4") LL male + Cap, pinch clamp	1/4" f 5/16" f 10 cm (4") LL female + Cap, pinch clamp	³ / ₁₆ " <i>f</i> ¹ / ₄ " <i>f</i> 5 cm (1.97 in.) + septum	20
FFB103547	Flexboy® 1000 ml	EVA	¹ / ₄ " f ⁵ / ₁₆ " f 10 cm (4") LL male + Cap, pinch clamp	1/4" f 5/16" f 10 cm (4") LL female + Cap, pinch clamp	³ / ₁₆ " <i>f</i> ¹ / ₄ " <i>f</i> 5 cm (1.97 in.) + septum	20
FFB102812	Flexboy® 3000 ml	EVA	¹ / ₄ " <i>f</i> ⁵ / ₁₆ " <i>f</i> 10 cm (4") LL male + Cap, pinch clamp	1/4" f 5/16" f 10 cm (4") LL female + Cap, pinch clamp	³ / ₁₆ " <i>f</i> ¹ / ₄ " <i>f</i> 5 cm (1.97 in.) + septum	20
FFB103551	Flexboy® 5 I	EVA, Silicone	³ / ₈ " f ¹⁵ / ₃₂ " f 10 cm (4") LL male + Hose barb ³ / ₈ " f ¹ / ₄ " + ³ / ₁₆ " f ⁵ / ₁₆ " f 50 cm (20") + male Luer Lock + female screw + cap + dust cap + pinch clamp	3/8" f 15/32" f 10 cm (4") LL male + Hose barb 3/8" f 1/4" + 3/16" f 5/16" f 50 cm (20") + female luer + male luer plug + dust cap + pinch clamp	³ / ₁₆ " <i>f</i> ¹ / ₄ " <i>f</i> 5 cm (1.97 in.) + septum	20
FFB102470	Flexboy® 10 I	EVA, Silicone	³ / ₈ " f ¹⁵ / ₃₂ " f 10 cm (4") LL male + Hose barb ³ / ₈ " f ¹ / ₄ " + ³ / ₁₆ " f ⁵ / ₁₆ " f 50 cm (20") + male Luer Lock + female screw cap + dust cap + pinch clamp	³ / ₈ " f ¹⁵ / ₃₂ " f 10 cm (4") LL male + Hose barb ³ / ₈ " f ¹ / ₄ " + ³ / ₁₆ " f ⁵ / ₁₆ " f 50 cm (20") + female luer + male luer plug + dust cap + pinch clamp	³ / ₁₆ " <i>f</i> ¹ / ₄ " <i>f</i> 5 cm (1.97 in.) + septum	20
FFB102326	Flexboy® 20 I	EVA, Silicone	3 /s" f 15 /32" f 10 cm (4") LL male + Hose barb 3 /s" f 1 /4" $+$ 3 /16" f 5 /16" f 50 cm (20") + male Luer Lock + female screw cap + dust cap + pinch clamp	³ / ₈ " f ¹⁵ / ₃₂ " f 10 cm (4") LL male + Hose barb ³ / ₈ " f ¹ / ₄ " + ³ / ₁₆ " f ⁵ / ₁₆ " f 50 cm (20") + female luer + male luer plug + dust cap + pinch clamp	³ / ₁₆ " <i>f</i> ¹ / ₄ " <i>f</i> 5 cm (1.97 in.) + septum	20





Laboratory Water Systems

arium® 615S Softener Systems Water Pretreatment Systems	268
arium® 615DI Deionization Cartridges Water Pretreatment Systems	269
arium® 613L Reverse Osmosis Systems	270
arium® 613AOV Open Gravity Tanks for Reverse Osmosis Water Produced by arium® 613L Systems	272
arium® RO 61316 Reverse Osmosis Systems	273
arium® EDI 61215 ASTM Type 2 Pure Water System	276
arium® 613CPF05V Pretreatment Cartridge	279
arium® 613CPM4V Reverse Osmosis Modules	280
arium® Pressure Tanks – for Reverse Osmosis Systems arium® 61215 and Type 2 Water Systems arium® 61316	281
arium® basic Ultrapure Water System	282
Water System	284
arium® Cartridge Kits Disposables for Ultrapure Water Systems	287
arium® Water Guard	288

arium® 615S Softener Systems Water Pretreatment Systems



Description

arium[®] 615S systems are designed to produce highly softened water, free of magnesium and calcium.

Compact and mounted on 4 rollers, the softener systems can be ordered in 3 different types, variable in production capacity (400, 600 or 1,200 liters*).

All systems can be readily regenerated with sodium chloride brine. Regeneration is timercontrolled allowing the user to preadjust regeneration intervals.

Applications

Pretreatment for:

- Reverse osmosis system
- ASTM type 2 water system
- Glassware machine
- Boiler etc.

Features

- Low water and salt consumption
- Compact design mounted on rollers
- Automatic regeneration
- Easy to install

Specifications

Materials of Construction

System	Fiber-glass and PE			
Plumbing	PE	PE		
Capacity	615 S 004	615S006	615S012	
At 1 °dH [I]	8,000	12,000	24,000	
At 20 °dH [I]	400	600	1,200	
Dimensions				
Height [cm]	57.2	71.4	71.4	
Width [cm]	23	23	23	
Depth [cm]	40	40	40	
Connection				
Inlet (male) ["]	3/4	3/4	3/4	
Outlet (male) ["]	3/4	3/4	3/4	
Regeneration				
Salt consumption [kg]	0.5	0.75	1.5	
Time [min]	30	30	30	
Water consumption [I]	55	55	55	
Operating Pressure				
Max. [kg/cm ²]	6	6	6	
Min. [kg/cm²]	2	2	2	
Order No.				
Softener	615S004	615S006	615S012	
25 kg salt	615SC001			

^{*} At 20° dH

arium® 615DI Deionization Cartridges Water Pretreatment Systems

Description

The arium® 615DI deionization cartridges are designed to produce highly deionized water.

These cartridges contain highly effective ion exchange resins to remove cations and anions from water by exchanging H $^+$ and OH $^-$. Their uniform and compact mixed bed ensures reliable desalination and optimal utilization of the resin material, reducing conductivity by up to < 0.1 μ S/cm.

The arium® lines also includes conductivity meters for checking the quality of product water. These convenient options are available in a choice of LED controlled display or digitally controlled display.

The LED controlled conductivity meter enables the user to monitor the conductivity of the product water with a red (> 20 μ S/cm) or green (< 20 μ S/cm) light. If the water does not meet the user's quality requirements, the LED will light up in red to alert the user.

The digitally controlled conductivity meter lets the user monitor the conductivity by individually defined setpoint limits (0.1–200 μ S/cm). The conductivity measurement range is between 0.056 and 200 μ S/cm.

Features

- Low water consumption
- Compact design, easy to install
- Reliable procedure
- Conductivity typically < 0.1 µS/cm
- High efficiency

Applications

Pretreatment for

- Ultrapure water systems
- Autoclaves
- Glassware machinery, etc.

Post-treatment for

■ RO permeate



Specifications

Description of the DI Car	tridges	615DI004	615DI007	615DI010	615Dl014
Material of construction		Plastic (white)	Plastic (white)	Stainless steel	Stainless steel
Capacity [I]	at 10 °dh	840	1,300	2,100	2,800
	at 20 °dh	420	650	1,050	1,400
Flow [I/h]		40	300	300	600
Dimensions [cm]	Height	40	140	44.5	60
	Diameter	23	23	23.7	23.7
Connectors ["]	Inlet (male)	3/ ₄	3/ ₄	3/ ₄	3/ ₄
	Outlet (male)	3/ ₄	3/ ₄	3/ ₄	3/ ₄
Operating pressure [bar]	Max.	6	6	6	6
	Min.	0.5	0.5	0.5	0.5
Operating temperature [°C]	Max.	35	35	35	35

Order No.	Description
615Dl004	arium® deionization cartridge including set of tube connectors, capacity of up to 420 l at 20 °dh
615Dl007	arium® deionization cartridge including set of tube connectors, capacity of up to 650 l at 20 °dh
615Dl010	arium® deionization cartridge including set of tube connectors, capacity of up to 1,050 l at 20 °dh
615Dl014	arium® deionization cartridge including set of tube connectors, capacity of up to 1,400 l at 20 °dh
615ADC1	arium® conductivity meter for deionization cartridges, with digital conductivity display; conductivity measurement range 0.056–200 µS/cm
615ALC1	arium® conductivity meter for deionization cartridges, with LED display (red > 20 μS/cm & green < 20 μS/cm)
615DIC1	arium® replacement package for deionization cartridges, ion exchange resin mixture in 25 I PE bag

arium® 613L Reverse Osmosis Systems



Description

arium[®] 613L reverse osmosis (RO) systems have been developped fo applications requiring large volumes of RO water on a daily basis. Capable of delivering up to 300 l/h of purified water per hour, the arium[®] 613L is an efficient, reliable, low-maintenance RO system that is affordable as well.

The high-performance RO membranes reduce water wastage and provide excellent product water quality, whilst ensuring high retention rates of water constituents.

Product water storage is simplified by the use of an integrated 100-liter tank. The built-in distribution pump readily distributes the product water at a speed of 2 m³/h and 3.7 bar to the point of use.

Applications

- Feed water for glassware machines, autoclaves and air humidifiers
- General laboratory applications
- Feed water for ultrapure water purification systems (ASTM type 1)

Features

- High performance, low-energy, thin-film composite (TFC) RO membranes
- Feed pump which ensures stable pressure and water flow
- Permeate distribution pump
- 5-µm particle filter
- Integrated 100-I permeate tank
- Compact design
- High-quality integrated components (Grundfos pump, Danfoss valves)
- Fully assembled control panel (no additional electrical installations required)
- CE-certified
- Flow meter and manometer for control of permeate flow and pressure
- Integrated pressure sensor with alarm function
- Optional UV lamp and conductivity meter

Specifications

Footprint W f H f D [cm] 58 f 81 f 58

Product Water Quality

Rejection rates*		
Monovalent ions	Up to 98%	
Polyvalent ions	Up to 99%	
■ Particles	> 99%	
Microorganisms	> 99%	
■ Dissolved organics (> 300 MW)	> 99%	
Max. recovery rate %*	40-80	
Conductivity [µS/cm]*	< 20	

^{*} Depends on feed water quality

Specifications RO 613L

Systems	613L050	613L100	613L150	613L200	613L250	613L300
Capacity [I/h]**	50	100	150	200	250	300
Tank [I]	100	100	100	100	100	100
Electrical connection [V]	230	230	230	230	230	230
Power consumption [kW/h]	1.3	1.3	1.3	1.3	1.3	1.3
Power frequency [Hz]	50	50	50	50	50	50
Max. water temperature [°C]	25	25	25	25	25	25
Max. water pressure [bar]	7	7	7	7	7	7
Min. water pressure [bar]	2	2	2	2	2	2
Weight (full) [kg]	150	151	152	153	154	155
Number of membranes	1	2	3	4	5	6

^{**} Drinking water quality at 10 °C, 3 bar, max. 500 mg/l total salt content ± 5% flow rate

^{***} Drinking water quality at 500 μS/cm 40% without pretreatment softening (standard), 80% with pretreatment softening (option)

Order No.	Description
613L050	Complete arium® RO system with distribution pump, 50 l/h, 230 Volt, 50 Hz, including 5 µm prefilter, RO membrane and 100-l tank
613L050D	Complete arium® RO system without distribution pump (in conjunction with an external tank system) 50 l/h, 230 Volt, 50 Hz, including 5 µm prefilter, RO membrane
613L100	Complete arium® RO system with distribution pump, 100 l/h, 230 Volt, 50 Hz, including 5 µm prefilter, RO membrane and 100-l tank
613L100D	Complete arium® RO system without distribution pump (in conjunction with an external tank system), 100 l/h, 230 Volt, 50 Hz, including 5 µm prefilter, & 2 RO membranes
613L150	Complete arium® RO system with distribution pump, 150 l/h, 230 Volt, 50 Hz, including 5 µm prefilter, 3 RO membranes and 100-l tank
613L150D	Complete arium® RO system without distribution pump (in conjunction with an external tank system), 150 l/h, 230 Volt, 50 Hz, including 5 µm prefilter, & 3 RO membranes
613L200	Complete arium® RO system with distribution pump, 200 l/h, 230 Volt, 50 Hz, including 5 µm prefilter, 4 RO membranes and 100-l tank
613L200D	Complete arium® RO system without distribution pump (in conjunction with an external tank system), 200 l/h, 230 Volt, 50 Hz, including 5 µm prefilter, & 4 RO membranes
613L250	Complete arium® RO system with distribution pump, 250 l/h, 230 Volt, 50 Hz, including 5 µm prefilter, 5 RO membranes and 100-l tank
613L250D	Complete arium® RO system without distribution pump (in conjunction with an external tank system), 250 l/h, 230 Volt, 50 Hz, including 5 µm prefilter, & 5 RO membranes
613L300	Complete arium® RO system with distribution pump, 300 l/h, 230 Volt, 50 Hz, including 5 µm prefilter, 6 RO membranes and 100-l tank
613L300D	Complete arium® RO system without distribution pump (in conjunction with an external tank system), 300 l/h, 230 Volt, 50 Hz, including 5 µm prefilter, & 6 RO membranes
613A0V200	Standard 200-I tank with system-controlled distribution pump (for RO 613L050D, 613L100D, 613L150D, 613L200D, 613L250D & 613L300D systems)
613A0V600	Standard 600-l tank with system-controlled distribution pump (for RO 613L050D, 613L100D, 613L150D, 613L200D, 613L250D & 613L300D systems)
613A0V1000	Standard 1000-I tank with system-controlled distribution pump (for RO 613L050D, 613L100D, 613L150D, 613L200D, 613L250D & 613L300D systems)
613L-AE002	Conductivity meter
613L-AE002	UV lamp with housing
613L-CH001	5 μm prefilter
613L-CH002	RO membrane

arium® 613AOV Open Gravity Tanks Product Water Storage Tanks for Reverse Osmosis Water Produced by arium® 613L Systems



Description

The arium® open gravity tanks are designed to store water produced by the arium® 613L reverse osmosis systems.

The polyethylene tanks are equipped with Grundfos reservoir distribution pump (2 m³/h at 3.7 bar) and can be ordered in 3 different storage capacities from 200 l, 600 l up to 1,000 l.

Applications

- Storage reservoir for reverse osmosis water produced by 613L water systems
- Feed reservoir for ultra pure water systems, autoclaves and general laboratory equipment, etc.

Features

- Integrated filtrate distribution pump
- Compact design
- High-quality components (Grundfos pump, Danfoss valves)
- Fully assembled control panel

Specifications

Material of Construction

Reservoir: Rotation-molded P.E.

Reservoir

Volume [I]	200	600	1,000
Pump capacity [bar m³/h]	3.7 2	3.7 2	3.7 2

Dimensions

Height [m]	1.55	1.92	1.93
Diameter [cm]	51	76	1

Connection

Inlet height [m]	1.02	1.4	1.4
Outlet height [m]	1.37	1.75	1.75
Outlet dimensions (Male) ["]	3/4	3/4	3/4

Order No.

Open gravity	613A0V	613A0V	613A0V
Tank	200	600	1000

arium® RO 61316 Reverse Osmosis Systems

Description

The compact arium® RO 61316 laboratory water purification system is designed to produce RO-Water for general laboratory applications.

With production volumes up to 16 l/h and up to 99% rejection rate of ions, bacteria, organics and viruses, automated RO-membrane back-flushing, and a constant flow rate, the arium® 61316 is the ideal choice for daily laboratory applications.

The efficient RO-membranes reduce loss of water, ensuring excellent quality of the purified water and a high retention rate of the constituents in the raw water.

By the use of an optional closed pressurized tank (30, 70, 100 liter) the RO product water will be distributed with up to 2.5 bar to the point of use. This unique feature provides a pressurized product-water flow for all your lab applications. There is no need for an additional distribution pump.

Applications

- Feed water for ultrapure water systems
- Rinsing glassware and laboratory vessels
- Feed water for humidifiers, autoclaves and dish washer

Features

- Four line alphanumerical display
- Simple menu navigation
- Displaying conductivity, rejection rate, tank-level, temperature etc.
- Typical conductivity < 20 μS/cm
- Production capacity up to 380 liter per day
- Easy to change pretreatment cartridge and RO-modules
- Automatic RO-membrane-back-flush with RO-permeat
- Constant flow rate
- Several alarm functions
- Product water storage in open gravity or closed pressurized tank
- Serial interface RS-232
- PLC interface for external communication



Specifications

Unit dimensions W f H f D [cm "]	43 16.85 <i>f</i> 48 19 <i>f</i> 33.4 13.15
System weight [kg lbs]	14 31
Operation weight [kg lbs]	20 44
Electrical power requirements	100-240 V AC, 50-60 Hz single phase

Inlet Feed Water Requirements

Potable tap water feed only

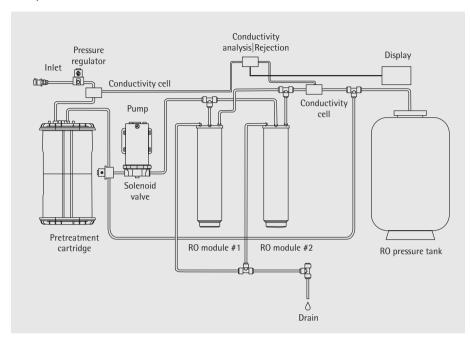
(feed water to meet drinking water standards of the U.S., European Union or Japan)

Minimum inlet pressure [bar psi]	1.2 17.4
Maximum inlet pressure [bar psi]	6.9 100
Maximum conductivity [μS/cm]	< 1500
Temperature [°C °F]	2-35 41-15
Max. Hardness (max CaCO ₃) [ppm]	360
Silt density index	< 5
Free chlorine [ppm]	0.1
Turbidity	< 1 NTU
Iron (total as Fe) [ppm]	< 0.1

Ambient Temperature & Humidity

Operation	2 °C-35 °C (41 °F-95 °F) max. 80% relative humidity
Storage	5 °C-45 °C (41 °F-113 °F) max. 80% relative humidity

RO System Schematic



Product Water Quality

Typical conductivity	< 20 μS/cm
Bacteria"	< 1 CFU/1000 ml
Particle**	< 1/ml
Specifications RO modules Monovalent ions Polyvalent ions Particles Microorganisms Dissolved organics (>300 MW)	Up to 98% Up to 99% > 99% > 99% > 99%
Product flow rate [I/h]* (± 20% at 25 °C)	16

61316	arium® RO system
613CPF05V	2 f pretreatment cartridges
613CPM4V	2 f RO modules
611CDS2	Sanitization kit for the tank (2 syringes)
612CDS2	Sanitization kit for the RO modules (2 syringes)
613-AMDG1	Dispense gun with height-adjustable tripod for 613APV pressure tanks
613-AMDG2	Dispense gun with wall mounting kit for 613APV pressure tanks
613APV31	30-liter tank***
613APV50	50-liter tank***
613APV70	70-liter tank***
613APV100	100-liter tank***

Depends on feed water quality and temperature
 With Sartopore® 2 150 ml final filter
 At 2.5 bar tank pressure

Benchtop System	Built-in System	Description
61316030F05M1A	61316030F05M1D	Complete Reverse Osmosis System with a tank capacity of 30 liter*** (includes arium® 61316, tank, 2 f RO modules, 2 pretreatment cartridges + sanitizing syringes for RO modules & tank).
61316050F05M1A	61316050F05M1D	Complete Reverse Osmosis System with a tank capacity of 50 liter*** (includes arium® 61316, tank, 2 f RO modules, 2 pretreatment cartridges + sanitizing syringes for RO modules & tank).
61316070F05M1A	61316070F05M1D	Complete Reverse Osmosis System with a tank capacity of 70 liter*** (includes arium® 61316, tank, 2 f RO modules, 2 pretreatment cartridges + sanitizing syringes for RO modules & tank).
61316100F05M1A	61316100F05M1D	Complete Reverse Osmosis System with a tank capacity of 100 liter*** (includes arium® 61316, tank, 2 f RO modules, 2 pretreatment cartridges + sanitizing syringes for RO modules & tank).

^{***} At 2.5 bar tank pressure

arium[®] EDI 61215 ASTM Type 2 Pure Water System



Description

The compact arium® EDI 61215 laboratory water purification system is designed to produce ASTM type 2^{1,3} water for general laboratory applications.

The arium® EDI 61215 guarantees constant water quality and high economy for daily lab use, delivering purified water at a rate of at least 15 I/hr and retaining ⊠ 99% of singleand multiple-charged ions as well as bacteria and viruses.

These powerful RO membranes reduce loss of water, ensuring excellent quality of the purified water and a high retention rate of the constituents in the raw water.

The use of proven lonpure® EDI technology guarantees the highest quality of reagent grade water (ASTM type 2)^{1,3}. The combined arium® EDI 61215 purification procedure including reverse osmosis, softening and electronic chemical desalting as well as the continuous, automatic regeneration of the EDI module enables nearly maintenance-free and inexpensive supply of pure water.

The proven lonpure® EDI technology offers convincing advantages:

- High retention rating of up to 95%
- Chemical-free deionization process
- Resistance to the build-up of biological deposits
- Maintenance-free performance

By the use of an optional closed pressurized tank (30, 50, 70, 100 liter) the product water will be distributed with up to 2.5 bar to the point of use. This unique feature provides a pressurized product-water flow for all your lab applications. There is no need for an additional distribution pump.

Applications

- Reagent preparation
- Electrophoresis
- Pharmaceutical applications
- Microbiological media and buffer preparation
- General biotechnology applications
- Rinsing glass ware
- Feed water for ultrapure water systems
- Feed water for humidifiers autoclaves and dish washer

Features

- Four line alphanumerical display
- Simple menu navigation
- Displaying product and feed water quality, rejection rate of RO modules, tank-level, temperature etc.
- Production capacity up to 360 liter per day
- Automatic RO-membrane-back-flush with RO-permeate
- Constant flow rate
- Several alarm and service functions
- Automatic regeneration of the EDI stack
- Product water storage in open gravity or closed pressurized tank
- Serial interface RS-232
- PLC interface for external communication
- Flexible display unit can be mounted at the top, at the bottom or in a remote location up to 2.8 m from the system
- Depends on feed water quality, temperature and storage tank
- ² In absence of CO,
- ³ With Sartopore[®] 2 150 final filter

Specifications

Unit dimensions W f H f D [cm "]	43 16.85 f 48 19 f 33.4 13.15
System weight [kg lbs]	20 44
Operation weight [kg lbs]	25 55
Electrical power requirements	100-240 V AC, 50-60 Hz single phase

Inlet Feed Water RequirementsPotable tap water feed only

(feed water to meet drinking water standards of the U.S., European Union or Japan)

(icea water to inect armking water standards of the 0.5., European officir of Japan)	
Minimum inlet pressure [bar psi]	1.2 17.4
Maximum inlet pressure [bar psi]	6.9 100
Maximum conductivity ²	< 1000 μS/cm
Temperature [°C °F]	5–35 41–95
Max. Hardness (max CaCO ₃) [ppm]	360
Silt density index	< 5
Free chlorine [ppm]	0.1
Turbidity	< 1 NTU
Iron (total as Fe) [ppm]	< 0.1

Ambient Temperature & Humidity

Operation [°C °F]	2–35 41–95 max. 80% relative humidity
Storage [°C °F]	5–45 41–113 max. 80% relative humidity

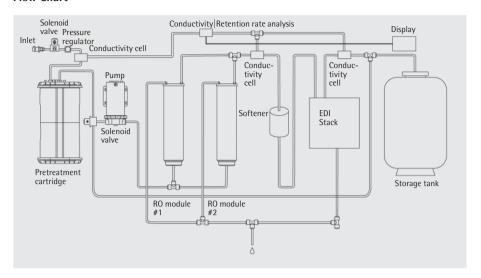
- Depends on feed water quality, temperature and storage tank
- In absence of CO₂
 With Sartopore® 2 150 final filter

Product Water Quality

Typical resistivity ¹	5–15 M ¥ <i>f</i> cm
Typical conductivity ¹	0.2-0.07 μS/cm
Typical TOC level ¹	< 30 ppb
Rejection rates RO modules Bacteria ² Particle ²	< 1 CFU/1000 ml < 1/ml
Product flow rate [I/h]* (± 20% at 25 °C)	15

 $^{^{\}rm 1}$ Depends on feed water quality, temperature and storage tank $^{\rm 2}$ With Sartopore $^{\rm 9}$ 2 150 final filter

Flow Chart



61215	arium® ASTM type 2 water system with built in EDI stack
613CPF05V	2 f pretreatment cartridges
612CPS1A	4 f softener cartridges
613CPM4V	2 f RO modules
611CDS2	Sanitization kit for the tank (2 syringes)
612CDS2	Sanitization kit for the system (2 syringes)
613-AMDG1	Dispense gun with height-adjustable tripod for 613APV pressure tanks
613-AMDG2	Dispense gun with wall mounting kit for 613APV pressure tanks
613APV31	30-liter tank**
613APV50	50-liter tank**
613APV70	70-liter tank**
613APV100	100-liter tank**

Benchtop System	Built-in System	Description
61215030F05M1A	61215030F05M1D	Complete arium® EDI 61215 type 2 water system with a tank capacity of 30 liter** (includes arium® EDI 61215, tank, 2 f RO modules, 4 f softener cartridges, 2 pretreatment cartridges + sanitizing syringes for RO modules & tank).
61215050F05M1A	61215050F05M1D	Complete arium® EDI 61215 type 2 water system with a tank capacity of 50 liter** (includes arium® EDI 61215, tank, 2 f RO modules, 4 f softener cartridges, 2 pretreatment cartridges + sanitizing syringes for RO modules & tank).
61215070F05M1A	61215070F05M1D	Complete arium® EDI 61215 type 2 water system with a tank capacity of 70 liter** (includes arium® EDI 61215, tank, 2 f RO modules, 4 f softener cartridges, 2 pretreatment cartridges + sanitizing syringes for RO modules & tank).
61215100F05M1A	61215100F05M1D	Complete arium® EDI 61215 type 2 water system with a tank capacity of 100 liter** (includes arium® EDI 61215, tank, 2 f RO modules, 4 f softener cartridges, 2 pretreatment cartridges + sanitizing syringes for RO modules & tank).

^{**} Depends on tank pressure 2.5 bar

arium® 613CPF05-----V Pretreatment Cartridge

Description

The Sartorius arium® 613CPF05------V is an encapsulated cartridge, containing pretreatment media and a 5 µm depth filter as a convenient, one-piece disposable. Designed for installation within the arium® 61316 and 61215, the pretreatment cartridge removes free chlorine and particulate matter from the system's feed water to protect the RO membranes located downstream.

Features and Benefits

Pretreatment packs utilize a patented design to encapsulate the treatment media and filter. This design simplifies installation and removal, reducing downtime to a minimum.

Water entering the pretreatment pack flows through the purification media bed before passing to a 5 μ m depth filter. Down-flow operation over the media bed helps to remove larger particles and thus increase the service life of the particle-removing filter.

Special high-quality 20 f 50 mesh activated carbons are used to remove oxidizing agents. The small, particle-size carbons permit fast diffusion of contaminants and efficient adsorption or surface reaction. The small carbon particle size also allows more activated carbon mass, which results in longer service life.

A combination of proprietary catalytic media is an integral part of the pretreatment mix. The catalytic media are extremely efficient at removing free chlorine and less susceptible to the temperature and pH limits associated with activated carbon. The catalyst ensures optimum chlorine removal from low temperature and or high pH feed waters. Added benefits of the catalyst include limited fouling, scale prevention and bacterial control. The catalytic action reduces hardness scale (calcium and magnesium) buildup on the membrane.



Specifications

Materials of construction	Housing Purification media	Virgin unfilled polypropylene ■ 20 f 50 mesh granular activated carbon ■ Chlorine hardness catalyst ■ 5 µm [nominal] PP filter cartridge
Unit dimensions W f H f D	[cm "]	18 7 f 26 10.2 f 11 4.3
Operation weight [kg]		3.5

Inlet Feed Water Requirements

Potable tap water feed only

•	
Minimum inlet pressure [bar psi]	1 15
Maximum inlet pressure [bar psi]	6.8 100
Hardness (max CaCO ₃) [ppm]	360
Silt density index	< 5%
Turbidity	< 1 NTU
Iron (total as Fe) [ppm]	< 0.1

Ambient Temperature and Humidity

Operation [°C °F]	5–28 41–82.4 80% relative humidity
Storage [°C °F]	5–28 41–82.4 80% relative humidity

Order Number	Quantity
613CPF05V	2 cartridges

arium® 613CPM4-----V Reverse Osmosis Modules



Description

The arium® 613CPM4------V reverse osmosis modules are designed for installation within the arium® 61316 RO and the arium® EDI 61215 systems. The arium® RO modules consist of two self-contained membrane-housings engineered for easy installation and reliable service. Each module contains a low energy thin film composite RO membrane (TFC) enclosed in a polypropylene housing. Each housing contains feed, permeate and concentrate water connections with internal flow control for membrane rinsing.

Features and Benefits

The arium® RO modules are designed to produce up to 380 liters* per day of RO permeate water. The low-energy TFC membranes require less energy (pressure) to produce a higher quantity of water/hour than comparable membranes of the same size. This reduces running cost by consuming less electric power.

The RO modules typically produce greater than 50% permeate recovery, which conserves water while still providing 99% or greater salt rejection.

Each time the RO system shuts down with a full tank, the RO membranes are back-flushed with permeate water. Back-flushing with RO permeate water removes particles and potential scale forming salts from the membrane surface, promoting longer service life and reducing system maintenance. This back-flushing operation allows the RO membranes to be stored in RO permeate water instead of feed or mains water between service operations, which extends the service life of the membrane. At startup, the system will produce higher quality permeate water as compared to conventional systems that store membranes in feed water.

The product water is ideally suited for use as feed water to a Type 1 lab water system (e.g. arium® 611) or other device requiring pretreated water.

Specifications

•		
RO membranes	Low-energy polyamide thin-film composite	
Housing	Polypropylene	
Unit dimensions [cm "]	Height 30.8 12.13 Diameter 7.8 3.07	
Operation weight [g lbs]	468 1.03 each	
Feed pressure [bar psi]	Min 1.2 15 Max 6.8 100	
Temperature [°C °F]	5–35 41–99	
Silt density index	< 3	
Iron (total as Fe) [ppm]	< 0.1	
Hardness (max CaCO ₃) [ppm]	360 or softened water	
Output	Up to 380 liters per day* (16 liters per hour) at 25 °C \pm 20%	

^{*} Depends on feed water quality and temperature

Order Number	Quantity
613CPM4V	2 modules

arium® Pressure Tanks – Product Water Storage Tanks for Reverse Osmosis Systems arium® 61215 and Type 2 Water Systems arium® 61316

Description

The arium® pressure tanks are designed to store water produced by the arium® 61316 reverse osmosis system and the 61215 Type 2 water system.

Each of these vessels is a completely enclosed pressure tank incorporating an internal diaphragm, which expands and contracts relative to the preset tank pressure and the volume of water in storage. An FDA-approved double butyl diaphragm isolates the product water within the pressure tank, ensuring water purity is maintained during storage.

Several benefits are gained by the use of a closed pressure tank:

- Contamination by airborne bacteria and gases is reduced.
- Tanks can be mounted in any position for delivery of water to optimize space and storage location.
- The pressurized reservoir is capable of delivering RO water directly to ultrapure water systems and other laboratory equipment without the need of an additional pump.



Specifications

Materials of construction	Exterior Reservoir Plumbing	Two part polyurethane epoxy primed paint Patended double butyl diaphragm PE and PP
Operating pressure	Tank [bar psi] Standard precharge [bar psi]	0-10 0-146 max. $0-2.6 0-38 \pm 0.3 5$
Operating temperature	5 °C–90 °C (41 °F–200 °F) Not to exceed 60 °C (140 °F) ambient	
Connectors [mm "]	Inlet 6 1/4 John Guest Outlet 9 3/8 quick connect, 6 1/4 NPT for optional pressure switch or o	
Pressure gauge [kPa psi]	0-700 0-100	
Shutoff valves	Manual ball valve and quick-disconnect shutoff valve included	
Certification	The arium® tanks meet CE and NSF [58] standards	

Order Number

	Capacity @ 2.5 bar	Height	Diameter	Weight Empty	Weight Full
	[litres gallons]	[cm "]	[cm "]	[kg lbs]	[kg lbs]
613APV31	30 8	57 23	41 16	11 24	41 90
613APV50	50 11	74.9 29	41 16	12 26	62 136
613APV70	70 19	111 44	41 16	21 46	91 201
613APV100	100 26	94 37	53 21	26 57	126 278



arium® basic Ultrapure Water System



The arium® basic system supplies ASTM type 1 ultrapure water and is used for both critical applications and routine analyses. Streamlined to incorporate only the most important functions for the production of high-quality ultrapure water, the arium® basic is a costeffective alternative for the discerning user that is also very easy to use.

Areas of Application

- Atomic absorption (AA)
- Ion exchange chromatography (IC)
- Inductively coupled plasma mass spectrometry (ICP-MS)
- Rinsing glass vessels
- Preparing buffers and media
- Manufacturing reagents

Features

- Innovative glass operator interface with touch function
- Time-controlled dispensing
- Freely adjustable flow rates up to 2 l/min**
- Conductivity measurement for product water
- Data logging on printer or PC
- Activatable PIN code for basic configurations
- Service and alarm functions supported by graphic displays
- Intelligent alarm system
- Compact design

Specifications

Product Water Quality

Specific resistivity [M¥ f cm]	18.2
TOC at 50 ppb* inlet water	≤ 5
Particulate matter (at 0.2 µm)	< 1/ml
Bacteria (CFU/1,000 ml)	< 1
Flow rate [I/min]**	Up to 2

Inlet Water Requirements

•	
Specific conductance RO water Distilled water Deionized water	100 μS/cm 4 μS/cm 20 μS/cm
TOC [ppb]	< 50
Turbidity	< 1 NTU
Silica [ppb]	< 1000
Minimum inlet pressure	Depressurized
Maximum inlet pressure [bar]	6.9
Dimensions W f H f D [mm]	350 f 492 f 451
Empty weight [kg]	Approx. 17
Operating weight [kg]	Approx. 27
PC Printer connections	RS-232

Electrical Requirements

100-240 Vac (± 10%), 50-60 Hz, 80 W (max.), 130 VA (max.)

Environmental Conditions

Operation	5–30 °C***; 80% relative humidity, non condensing
Storage	5–45 °C; 80% relative humidity, non condensing

Values may vary depending on the quality of the feed water, the amount of contamination contained in the feed water, and or the type of cartridge in use.

water, and or the type of cartridge in use.

** At a pressure of 2 bar without a final filter

^{*** 5–40} $^{\circ}$ C optional

Systems

Order No.	Description
H2O basic-B	arium® basic wall-mounted unit for producing ultrapure water for standard applications with front bottom-mounted display dispenser unit and integrated wall-mounting bracket for the system
H2O basic-T	arium® basic bench-top system for producing ultrapure water for standard applications with front top-mounted display dispenser unit

Cartridge Kits

Order No.	Description
611CKDI	1 pretreatment cartridge and 1 polishing cartridge for DI or electrically deionized feed water for applications requiring a low level of inorganic substances
611CKD0	1 pretreatment cartridge and 1 polishing cartridge for DI or electrically deionized feed water for low TOC level applications
611CKRI	1 pretreatment cartridge and 1 polishing cartridge for RO or distilled feed water for applications requiring a low level of inorganic substances
611CKRO	1 pretreatment cartridge and 1 polishing cartridge for RO or distilled feed water for low TOC level applications
611CKHI	1 pretreatment cartridge and 1 polishing cartridge for RO, distilled, DI, or electrically deionized feed water for applications requiring a low level of inorganic substances
611CKTI*	1 pretreatment cartridge and 1 polishing car- tridge for potable feed water for applications requiring a low level of inorganic substances
611CKTO*	1 pretreatment cartridge and 1 polishing cartridge for potable feed water for low TOC level applications

Consumables

Order No.	Description
5441307H4CEB	Sartopore® 2 150 sterile final filters, pore size: 0.2 µm (pack with 5 pcs.)

General Accessories

Order No.	Description
611APR1	Dot matrix printer for data logging

^{*} Tap water cartridges should be used only after the feed water specifications have been checked and following consultation with the responsible Sartorius application specialist.

arium® pro Ultrapure Water System



arium® pro, ASTM Typ1 water purification system for the high end user. Whether for routine analysis or critical applications where reagent-grade water is required, the system consistently supplies high quality that is perfect for your applications.

arium® pro features a convincing innovative design, quality and ease of use. From the intuitive menu navigation to the operatorfriendly setup, all units in the arium® pro series feature ultra easy operation and ultra high flexibility for producing laboratory-grade purified water.

arium® pro UV and pro VF water purification systems are also optionally available with an integrated TOC monitor for regularly checking the organic water constituents in product water.

The TOC can be measured manually or automatically as required.

Areas of Application

- Atomic absorption (AA)
- Ion exchange chromatography (IC)
- High performance liquid chromatography (HPLC)
- Polymerase chain reaction (PCR)
- Inductively coupled plasma mass spectrometry (ICP-MS)
- Preparing cell culture media
- Proteinpurification
- Manufacturing reagents
- Preparing buffers and media
- Rinsing glass vessels

Features

- Innovative glass operator interface with touch function
- Integrated TOC measurement (optional)
- Volume- and time-controlled dispensing
- Freely adjustable flow rates up to 2 l/min**
- Conductivity measurement for feed and product water
- Integrated monitoring of water consumption
- Data logging on SD card and printer or PC
- Activatable PIN code for basic configurations
- Service and alarm functions supported by graphic displays
- Intelligent alarm system
- Compact design

Specifications

Product Water Quality	pro DI	pro UV	pro UF	pro VF
Resistivity [M¥ f cm]	18.2	18.2	18.2	18.2
TOC at 50 ppb* feed water [ppb]	≤ 5	1-2	≤ 5	1–2
Endotoxin [EU/ml]	n.a.	n.a.	< 0.001	< 0.001
Particules (at 0.2 μm)	< 1/ml	< 1/ml	< 1/ml	< 1/ml
Bacteria (CFU/1000 ml)	< 1	< 1	< 1	< 1
Flow rate [I/min]**	up to 2	up to 2	up to 1.7	up to 1.7

Inlet Water Requirements

Specific conductance	
■ RO water	100 μS/cm
■ Distilled water	4 μS/cm
Deionized water	20 μS/cm
TOC [ppb]	< 50
Turbidity	< 1 NTU
Silica [ppb]	< 1,000
Minimum inlet pressure	Depressurized
Maximum inlet pressure [bar]	6.9
Dimensions W f H f D [mm]	350 f 492 f 451
Empty weight [kg]	17–19 (depends on the type of system)
Operating weight [kg]	27–29 (depends on the type of system)
PC Printer connections	SD Card
	RS-232

^{*} Values may vary depending on the quality of the feed water, the amount of contamination contained in the feed water, and or the type of cartridge in use.

^{**} At a pressure of 2 bar, without final filter

Electrical Requirements

100–240 Vac (± 10%), 50–60 Hz, 80 W (max.), 130 VA (max.)

Environmental Conditions

Operation	5–30 °C* 80% relative humidity, non condensing
Storage	5–45 °C; 80% relative humidity, non condensing

^{* 5-40 °}C optional

Systems

Order No.	Order No. arium® pro System with Integrated TOC-Monitor	Description
H2Opro-DI-B	-	arium® pro DI wall-mounted unit for producing ultrapure water for standard applications with front bottom mounted display dispenser unit and integrated wall bracket for the system
H2Opro-DI-T	-	arium® pro DI bench-top system for producing ultrapure water for standard applications with front top-mounted display dispenser unit
H2Opro-DI-D	-	arium® pro DI built-in system for producing ultrapure water for standard applications, including wall mounting kit for the display dispenser unit with 2.8 meter extended cable, tubing and wall bracket
H2Opro-UF-B	-	arium® pro UF wall-mounted unit for producing ultrapure water for cell culture applications with front bottom mounted display dispenser unit and integrated wall bracket for the system
H2Opro-UF-T	-	arium® pro UF bench-top system for producing ultrapure water for cell culture applications with front top-mounted display dispenser unit
H2Opro-UF-D	-	arium® pro UF built-in system for producing ultrapure water for cell culture applications, including wall mounting kit for the display dispenser unit with 2.8 meter extended cable, tubing and wall bracket
H2Opro-UV-B	H2Opro-UV-B-TOC	arium® pro UV wall-mounted unit for producing ultrapure water for chromatographic applications with front bottom-mounted display dispenser unit and integrated wall bracket for the system
H2Opro-UV-T	H2Opro-UV-T-TOC	arium® pro UV bench-top system for producing ultrapure water for chromatographic applications with front top-mounted display dispenser unit
H2Opro-UV-D	H2Opro-UV-D-TOC	arium® pro UV built-in system for producing ultrapure water for chromatographic applications, including wall mounting kit for the display dispenser unit with 2.8 meter extended cable, tubing and wall bracket
H2Opro-VF-B	H2Opro-VF-B-TOC	arium® pro VF wall-mounted unit for producing ultrapure water for standard, cell culture and chromatographic applications with front bottom mounted display dispenser unit and integrated wall bracket for the system
H2Opro-VF-T	H2Opro-VF-T-TOC	arium® pro VF bench-top system for producing ultrapure water for standard, cell culture and chromatographic applications with front top-mounted display dispenser unit
H2Opro-VF-D	H2Opro-VF-D-TOC	arium® pro VF built-in system for producing ultrapure water for standard, cell culture and chromatographic applications, including wall mounting kit for the display dispenser unit with 2.8 meter extended cable, tubing and wall bracket

Cartridge Kits for pro DI and pro UF Systems

Order No.	Description
611CKDI	1 pretreatment cartridge and 1 polishing cartridge for DI or electrically deionized feed water for applications requiring a low level of inorganic substances
611CKDO	1 pretreatment cartridge and 1 polishing cartridge for DI or electrically deionized feed water for low TOC level applications
611CKRI	1 pretreatment cartridge and 1 polishing cartridge for RO or distilled feed water for applications requiring a low level of inorganic substances
611CKRO	1 pretreatment cartridge and 1 polishing cartridge for RO or distilled feed water and low TOC level applications
611CKHI	1 pretreatment cartridge and 1 polishing cartridge for RO, distilled or electrically deionized feed water for applications requiring a low level of inorganic substances
611CKTI*	1 pretreatment cartridge and 1 polishing cartridge for potable tap water feed for applications requiring a low level of inorganic substances
611CKTO*	1 pretreatment cartridge and 1 polishing cartridge for potable tap water feed and for low TOC level applications

Cartridge Kits for pro UV and pro VF Systems

Order No.	Description
611CKDU	1 pretreatment cartridge and 1 polishing cartridge for DI or electrically deionized feed water and low TOC level applications
611CKRU	1 pretreatment cartridge and 1 polishing cartridge for RO or distilled feed water and low TOC level applications
611CKTU*	1 pretreatment cartridge and 1 polishing cartridge for potable tap water feed and low TOC level applications
Consumables	
Order No.	Description
611CDU5	UF cartridge
611CEL1	UV lamp

Sanitization kit with 6 syringes

Sartopore® 2 150 final filter, pore size: 0.2 µm (pack with 5 pcs.)

Accessories

5441307H4--CE--B

611CDS6

Order No.	Description
H2Opro-AMDG1	Dispense gun including height-adjustable stand
H2Opro-AMDG2	Dispense gun including wall mounting kit
H2Opro-ADM1	Display mounting kit including height-adjustable stand
611APR1	Dot matrix printer for data logging
H2O-AFS1	Foot switch for water dispensing
H20-ALS1	2 Level Sensors for connection to an open tank system

^{*} Tap water cartridges should be used only after the feed water specifications have been checked and following consultation with the responsible Sartorius application specialist.

arium® Cartridge Kits Disposables for Ultrapure Water Systems

Description

The Sartorius arium® cartridge kits are designed to be installed in the arium® 611, basic and H₂O pro laboratory water purification systems. Each cartridge kit utilizes Sartorius patented technologies to provide ultrapure water that exceeds the ASTM Type 1 Reagent Grade Water Standards. Kits are designed to produce 18.2 M¥ f cm ultrapure water with a low TOC content. All cartridge kits contain 1 pretreatment pack, 1 polishing pack and 2 final filters.

Features and Benefits

The cartridge packs are designed for down-flow operation to promote efficient purification kinetics and to prevent media separation. Inner tube diameters and volumes are engineered to cross-sectional fluid velocity and media bed contact standards.

The packs contain the highest quality granular and catalytic activated carbons. Only new semiconductor (electronics) grade, mixed-bed ion exchange resin is utilized in the cartridge kits. These kits have some of the highest ion exchange capacities in the industry, resulting in low operating costs.

Application Specific Media Design

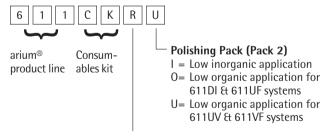
Each unique cartridge kit is designed for a specific feed water source and arium® model to provide the highest product water quality available. Special kits are engineered for the different and variable feed water characteristics expected from deionized, reverse osmosis or tap (mains) feed water sources. Purification media recipes are also specifically designed for arium® systems, utilizing ultraviolet (UV) radiation technology for the lowest total organic carbon (TOC) content. Ultraviolet systems can produce peroxides and ozone that can damage ion exchange resins. A special catalytic material is used to remove peroxide and ozone downstream from the UV chamber. Kits for low TOC without the UV chamber and high capacity ion exchange are also available.



Specifications for arium® Cartridge Kits

Materials of construction	Housing Connecting screws	Virgin unfilled polypropylene Stainless steel
Purification media	20 f 50 mesh granular activated and catalytic activated carbons. Semiconductor-grade ultrapure mixed bed ion exchange resin.	

Cartridge Kit Order Number Description



Pretreatment Pack (Pack 1)

R = RO and distilled feed water

D= Deionized EDI feed water

H= RO, distilled, deionized EDI feed water, high capacity ion exchange

T = Tap feed water

arium® Water Guard



Description

arium[®] Water Guard detects water leaks early. That means your lab gets optimal protection against water damage.

Thanks to its high-grade materials and its finely-tuned sensors, arium® Water Guard is the ideal partner for laboratory-grade and ultrapure water systems.

Leaks are registered by an optical sensor. This automatically closes the inlet line and triggers an acoustic warning signal. In addition, the user can also constantly monitor the system's status on the built-in LED display.

Areas of Application

For pure and ultrapure water systems

Features

- Reliably protects against leaks
- Highly sensitive optical sensor, also suitable for detecting ultrapure water leaks
- High-grade material, non-corrosive
- Optic and acoustic alarm
- Easy to install
- Integrated wall holder for solenoid valve
- Automatically blocks the feed water line when a leak is detected
- Electrically powered
- Versatile

Specifications

Foot	nrın	1
UUL	инн	u

Height [cm]	2.5	
Diameter [cm]	5	
Sensor cable	Length 2 m	
Tubing connector	Inlet diameter 3/8" Outlet diameter 3/8"	
Power supply	100-240 V AC 50-60 Hz	

Feed Water Requirements

Minimum inlet pressure [bar]	0
Maximum inlet pressure [bar]	7
Temperature	5 °C−30 °C

Room Temperature and Humidity

Operation	5 °C-30 °C at 80% relative humidity
Storage	5 °C – 45 °C at 80% relative humidity

Order No.	Description
610AWG1	arium® Water Guard



Cell Cultivation Systems

CERTOMAT® Benchtop Shakers	290
CERTOMAT® Incubation Shakers	291
Accessories	292
CultiFlask® 50 Disposable Bioreactor	294
CELLine Disposable Two-compartement-Bioreactor	295
SENSOLUX® Stand-alone Version	296
SuperSpinner D 1000	297
VoluPAC™ Tubes	298
UniVessel® SU Single-use Stirred Tank Bioreactor	299
Biostat® Aplus – The Compact, Autoclavable Fermentor Bioreactor	304
BIOSTAT® Bplus Integrated System Design for Convenience Research	305
Single-use Bioreactors	308

CERTOMAT® Benchtop Shakers





CERTOMAT® benchtop shakers have proven their value for long-term use in microbiology, cell biology, pharmacology and chemistry laboratories world-wide.

Instruments available range from the economical CERTOMAT® MO II with simple speed and time control, over the CERTOMAT® S II with analogue output for data documentation and memory function, to the CERTOMAT® RM with variable mass compensation allowing maximum speed with maximum load. The CERTOMAT® R and CERTOMAT® U models, in addition, are extremely silent runners due to their strong magnetic drive.

All benchtop shakers can be combined with our incubation hoods **CERTOMAT® H** or **HK** in order to provide a temperature-controlled environment.

CERTOMAT® benchtop shakers are available with shaking amplitudes of 12.5 mm, 25 mm or 50 mm and can be run at up to 400 rpm, which makes them very efficient tools for cell cultivation and general mixing applications.

For more details, see our special brochures available on request from your local Sartorius office.

Accessories for CERTOMAT® Benchtop Shakers

CERTOMAT® benchtop shakers are compatible with the full range of accessories:

- Aluminium trays (type EU, 420 f 420 mm or type FU, 420 f 800 mm)
- Stainless steel or reinforced plastic clamps for Erlenmeyer or Fernbach flasks from 25 ml up to 5 l volume
- Hinged racks for test tubes or centrifuge tubes up to 30 mm diameter
- Universal mounting system with clamping rods for odd-shaped vessels
- Sticky tape or anti-skid layer for easy exchange of flasks or flat-bottomed containers such as microplates
- Holders for microtiter plates

Accessories are not part of the instruments and have to be ordered separately.

Order Numbers for CERTOMAT® Benchtop Shakers

		230 V/50 Hz	115 V/60 Hz	
CERTOMAT® MO II	12.5 mm 25 mm	BBI-8860858 BBI-8860866	convertible convertible	
CERTOMAT® S II	25 mm 50 mm	BBI-8862524 BBI-8862621	BBI-8862532 BBI-8862631	
CERTOMAT® RM	25 mm 50 mm	BBI-8862320 BBI-8862427	BBI-8862338 BBI-8862435	
CERTOMAT® R	25 mm	BBI-8863024	BBI-8860130	
CERTOMAT® U	25 mm	BBI-8863121	BBI-8860238	
CERTOMAT® H	heating	BBI-8863202	convertible	
CERTOMAT® HK	heat cool	BBI-8863245	convertible	_

Literature for CERTOMAT® benchtop shakers

Overview Shakers and Homogenizers SL-0013-e

CERTOMAT® Incubation Shakers

CERTOMAT® incubation shakers, originally engineered by Sartorius BBI Systems, provide a temperature-controlled environment for cell cultivation in microbiology, cell biology and other application fields.

Temperature ranges from 8 °C above ambient up to +70 °C, with the optional integrated cooling between 10 °C below ambient and +70 °C can be achieved. All units have shaking orbits of 25 or 50 mm and can be run up to 400 rpm.

Cultivation of Microorganisms and **Plant Cells**

These CERTOMAT® incubation shakers are fully programmable for all parameters. Up to 5 programs with 4 steps each and a pre-step can be stored and protected with a password. Safety features include the memory function that stores the last set points and re-installs them after power failure, and a stainless steel spill tray. Continuous recording of all parameters is possible by analogue output.

The **CERTOMAT® IS** is a benchtop model with a small footprint of 540 *f* 680 mm and can be used for flasks up to 3 I volume.

The CERTOMAT® BS-1 is a large capacity unit for up to six 5 l flasks. Illumination units for photosynthetic applications are optional. Three CERTOMAT® BS-1 units can be stacked without additional equipment and be run independently, at full speed.

The CERTOMAT® BS-T is a top-loading incubator-shaker with the same features as described above for the BS-1, including an interior made of polished stainless steel (1.4301) for easy cleaning and sanitizing.

Based on the construction of the CERTOMAT® BS-1 the model CERTOMAT® Tplus provides a sophisticated controller for extensive data communication with process control software, such as our MFCS/win process control software.

Cultivation of Mammalian Cells

Mammalian cells require very precise temperature control, CO₂ gassing and humidity control for successful cultivation. The CERTOMAT® CTplus incubation shaker has been especially designed to fulfil these needs. The encapsulated drive unit is protected from corrosion. The controller is based on the wellknown DCU-controller of our BIOSTAT® fermentors. The patented variable mass compensation allows operation of up to 3 stacked CERTOMAT® CTplus units.

The validatable CERTOMAT® CTplus can be combined with the SENSOLUX® intelligent tray and with MFCS/win process control software.

Accessories for CERTOMAT® Incubation Shakers

CERTOMAT® benchtop shakers are compatible with the full range of accessories (see following pages).

They are not part of the instruments and must be ordered separately.







Order Numbers for CERTOMAT® Incubation Shakers

			230 V/50 Hz	115 V/60 Hz
CERTOMAT® IS	25 mm	Heating Heat cool	BBI-8864829 BBI-8864845	BBI-8864837 BBI-8864853
	50 mm	Heating Heat cool	BBI-8864926 BBI-8864942	BBI-8864934 BBI-8864953
CERTOMAT® BS-1	25 mm	Heating	BBI-8865027	BBI-8865035
		Heat cool	BBI-8865221	BBI-8865230
	50 mm	Heating	BBI-8865124	BBI-8865132
		Heat cool	BBI-8865329	BBI-8865337
CERTOMAT® BS-T	25 mm	Heating	BBI-8865426	BBI-8865434
		Heat cool	BBI-8865620	BBI-8865639
	50 mm	Heating	BBI-8865523	BBI-8865531
		Heat cool	BBI-8865728	BBI-8865736
CERTOMAT® Tplus	25 mm	Heat cool	BBI-8865906	not available
•	50 mm	Heat cool	BBI-8865922	not available
CERTOMAT® CTplus	25 mm	Heating	CTMCTPA2H	CERTOMAT CTplus
•	50 mm	Heating	CTMCTPA5H	CERTOMAT CTplus

Overview Shakers and Homogenizers SL-0013-e Data sheet CERTOMAT® CTplus SL-2059-e

Accessories













Reference	Description
BBI-886 1455	Illumination unit for CERTOMAT® BS-1, 5 f 18 W, individually activated,
	programmable, only in combination with cooling
BBI-886 1463	Illumination unit for CERTOMAT® BS-T, 5 f 18 W, individually activated,
DDI 00C 4400	programmable, only in combination with cooling Support frame for CERTOMAT® BS-T or two CERTOMAT® BS-1,
BBI-886 4489	welded sectional frame construction, height-adjustable feet
BBI-886 1471	Grid for Petri dishes, stainless steel, adjustable height,
551 000 1171	including mounting rails, for use in CERTOMAT® BS-1
BBI-885 4416	Installation set for reference thermometer (Pt100),
	for CERTOMAT® BS-1 and CERTOMAT® BS-T
BBI-8864403	Support frame, 220 mm high, for up to 2 units CERTOMAT® Tplus or CTplus
BBI-8864446	Support frame, 780 mm high, with 2 shelves, for one unit CERTOMAT®
DDI 0050000	plus or CTplus
BBI-8850062	Connection kit for second Pt1000 temperature sensor,
	for CERTOMAT CTplus
DDI OOF OOO	Universal Trays
BBI-885 3002 BBI-885 3037	Type EU, 420 \dot{f} 420 mm, for all CERTOMAT® shakers Type FU, 800 f 420 mm, for CERTOMAT® S II, RM, R, U, and
001-000 3037	CERTOMAT® BS-1 and BS-T
	Type E Trays (420 f 420 mm) Equipped with Stainless Steel Clamps
	for Erlenmeyer Flasks
BBI-885 3533	39 clamps for 100 ml flasks
BBI-885 3568	20 clamps for 250 ml flasks
BBI-885 3584 BBI-885 3606	14 clamps for 500 ml flasks 9 clamps for 1000 ml flasks
DDI-003 3000	<u> </u>
	Type E Trays (420 f 420 mm) Equipped with Plastic Clamps
BBI-885 3688	for Erlenmeyer Flasks 39 clamps for 100 ml flasks
BBI-885 3666	19 clamps for 250 ml flasks
BBI-885 3677	14 clamps for 500 ml flasks
	Type F Trays (800 f 420 mm) Equipped with Stainless Steel Clamps
	for Erlenmeyer Flasks
BBI-885 3738	74 clamps for 100 ml flasks
BBI-885 3762	40 clamps for 250 ml flasks
BBI-885 3789	26 clamps for 500 ml flasks
BBI-885 3800	15 clamps for 1000 ml flasks
	Stainless Steel Clamps for Erlenmeyer Flasks,


	Stainless Steel Clamps for Erlenmeyer Flasks,
	Capacity for Universal Trays
BBI-885 4505	for 25 ml flasks, type EU max. 49 clamps, type FU max. 98 clamps
BBI-885 4513	for 50 ml flasks, type EU max. 48 clamps, type FU max. 96 clamps
BBI-885 4521	for 100 ml flasks, type EU max. 24 clamps, type FU max. 48 clamps
BBI-885 4556	for 250 ml flasks, type EU max. 17 clamps, type FU max. 39 clamps
BBI-885 4572	for 500 ml flasks, type EU max. 12 clamps, type FU max. 26 clamps
BBI-885 4599	for 1000 ml flasks, type EU max. 8 clamps, type FU max. 17 clamps
BBI-885 4610	for 2000 ml flasks, type EU max. 4 clamps, type FU max. 12 clamps
BBI-885 4629	for 3000 ml flasks, type EU max. 4 clamps, type FU max. 8 clamps
BBI-885 4637	for 5000 ml flasks, type EU max. 2 clamps, type FU max. 6 clamps
	Painforced Plactic Clamps for Erlanmover Flacks

BBI-885 4629 BBI-885 4637	for 3000 ml flasks, type EU max. 4 clamps, type FU max. 8 clamps for 5000 ml flasks, type EU max. 2 clamps, type FU max. 6 clamps
BBI-885 4700	Reinforced Plastic Clamps for Erlenmeyer Flasks, Capacity for Universal Trays for 100 ml flasks, type EU max. 20 clamps, type FU max. 58 clamps
BBI-885 4711 BBI-885 4722 BBI-885 4733	for 250 ml flasks, type EU max. 20 clamps, type FU max. 36 clamps for 500 ml flasks, type EU max. 16 clamps, type FU max. 26 clamps for 1000 ml flasks, type EU max. 9 clamps, type FU max. 15 clamps
BBI-885 4564 BBI-885 4600 BBI-885 4640	Stainless Steel Clamps for Fernbach Flasks, Capacity for Universal Tray for 450 ml flasks, type EU max. 6 clamps, type FU max. 15 clamps for 1800 ml flasks, type EU max. 1 clamp, type FU max. 6 clamps for 2800 ml flasks, type EU max. 1 clamp, type FU max. 6 clamps

Reference	Description
BBI-885 3134 BBI-885 3142 BBI-885 3150 BBI-885 3169 BBI-885 3185 BBI-885 3177	Hinged racks for test tubes, stainless steel, max. 4 racks on EU tray, 8 racks on FU tray for 64 test tubes 14 mm † for 42 test tubes 16 mm † for 36 test tubes 18 mm † for 33 test tubes 20 mm † for 18 test tubes 30 mm †
BBI-885 3088 BBI-885 3096 BBI-885 3193 BBI-885 3240	Hinged racks, low built version for centrifuge tubes, max. 4 racks on EU tray, 8 racks on FU tray for 42 centrifuge tubes 16 mm ‡ for 36 centrifuge tubes 18 mm ‡ for 33 centrifuge tubes 20 mm ‡ for 16 centrifuge tubes 30 mm ‡
BBI-885 0321	Holders for microtiter plates, stainless steel for 1 standard 96-well plate or deepwell plate standard plates: max. 12 holders on EU tray, 21 holders on FU tray deepwell plates: max. 9 holders on EU tray, 18 holders on FU tray
BBI-886 4497 BBI-886 0416 BBI-886 4470	Sticky tape for universal trays Standard, roll of 50 m, 30 f1 mm Premium, roll of 10 m, 30 f 1 mm, repeated use Anti-skid layer, 380 f 450 mm, for individual cut
BBI-885 4238 BBI-885 4246 BBI-885 4254	Universal mounting system Basic element type B-2 for EU tray Basic element type B-3 for FU tray Clamping rod type U max. 4 rods on basic element B-2, 7 rods on basic element B-3
BBI-886 1005 BBI-886 1013 BBI-886 1021 BBI-886 1022	Shaking flasks, DURAN glass, Erlenmeyer type, straight rim for metal caps, with 3 baffles 300 ml flasks, max. diameter 87 mm, height 161 mm, pack of 10 500 ml flasks, max. diameter 105 mm, height 183 mm, pack of 10 1000 ml flasks, max. diameter 131 mm, height 232 mm, pack of 10 2000 ml flasks, max. diameter 166 mm, height 305 mm, pack of 10
BBI-886 1099 BBI-886 1102	Metal caps for shaking flasks Aluminium caps, pack of 10 Stainless steel caps, pack of 10
BBI-886 0998	Shaking flasks, DURAN glass, Erlenmeyer type, narrow neck for plugs, with 3 baffles 500 ml flasks, max. diameter 131 mm, height 232 mm, pack of 10















CultiFlask® 50 Disposable Bioreactor



The production of recombinant proteins in suspension cell culture nowadays is a major issue in the biopharmaceutical industry. Each of the mammalian cell lines used for this purpose has individual characteristics, furthermore the different stages during the production process have different requirements. Process development and particularly media optimisation are of utmost importance to provide maximum cell numbers and highest protein yield.

The CultiFlask® 50 disposable bioreactor is a versatile tool to perform media optimization process development experiments with many samples in parallel. It resembles the classic 50 ml centrifuge tubes design, thus making handling steps, such as media exchange, very convenient. Each bioreactor is equipped with a vented screw cap with five holes of different size for optimal gas exchange with the surrounding atmosphere; a PTFE membrane serves as a sterile barrier and minimizes liquid loss caused by evaporation. There is no stirrer or any other mixing mechanism extending into the bioreactor's interior; mass transfer is achieved by shaking in an appropriate incubation shaker (temperature, CO, and humidity controlled; regulation of shaking frequency). Due to its unsophisticated design the CultiFlask® 50 disposable bioreactor provides an ideal tool to perform hundreds of parallel cell cultivations for media optimization process development experiments.

Features and Benefits

- Centrifuge Tube Design Flexible working volume; easy handling, minimal expenses
- Each Tube Represents an Individual
 Bioreactor Allows for parallel experiments in high numbers
- Passive Mixing with no Stirring Mechanism Inside – Low risk of contamination, less shear stress to the cells, negligible foaming
- Vented Cap with PTFE Membrane –
 Optimal gas exchange, reduced liquid loss by evaporation
- Completely Disposable No need for elaborate cleaning or validation procedures, tubes are sacrificed after the run

Ordering Information

Article No.	Description	Pack Size
DF-050MB-SSH4	CultiFlask® 50 disposable bioreactor for high throughput applications in process development and media optimization	1 box of 180 pieces

CELLine Disposable Two-compartement-Bioreactor

The CELLine bioreactor is a disposable, two-compartment cultivation device suitable for many cell culture applications, e.g. the production of monoclonal antibodies on a laboratory scale. Two different sizes of the CELLine are available: CELLine CL 350 and CL 1000.

Efficient cell cultivation is dependent on an optimal supply of oxygen and nutrients, as well as an efficient removal of inhibiting metabolic waste products. In static cell culture the optimal balance of these factors is not given. These limitations lead to a reduced cell growth and are unfavorable for achieving high levels of protein expression.

The two-compartment bioreactor CELLine is designed to overcome these limitations by dividing the bioreactor into a medium compartment and a cell compartment. A semi-permeable membrane (10 kDa MWCO) between the compartment allows small molecules to diffuse from one compartment to the other. Higher molecular weight molecules secreted by the proliferating cells are retained within the cell compartment. This results in a continuous flow of nutrients into the cell compartment and a concurrent removal of any inhibitory waste products.

The CELLine is perfectly suited for a wide range of applications involving suspension cell culture, like monoclonal antibody production or long-term continuous culture maintenance. The unit is optimised for cultivation of hybridoma, CHO (Chinese hamster ovary) cells, NSO (mouse myeloma) cells and Spodoptera frugiperda.

Features

- High cell density & High product concentration
- Disposable & Ready-to-use
- Cost efficient & Space saving



Ordering Informationen

Order-No.	Product Name	Description	Pack Size
DC-90010	CELLine CL 350	Disposable two-compartment Bioreactor for suspension cell cultures, 350 ml medium, 5 ml culture volume	5
DC-90005	CELLine CL 1000	Disposable two-compartment Bioreactor for suspension cell cultures, 1000 ml medium, 15 ml culture volume	3

Manufactured and invented by Wilson Wolf Manufacturing, Patent Number: US 5 693 537, EP 0 769 048. Made in U.S.A.

SENSOLUX® Stand-alone Version





The SENSOLUX® stand-alone version is an intelligent shaker tray with an integrated sensor system. It is applied for monitoring the pH value and the dissolved oxygen (DO) saturation during the cultivation of animal and human cells.

Used in combination with the new Single-use SENSOLUX® Erlenmeyer flasks, it facilitates easy, safe and highly informative online measurement of these crucial process parameters in incubation shakers.

The first member of the SENSOLUX® family is an attractive tool for significant results in the early process development phase, e.g. for the advanced clone screening & media optimization.

Nine measurement points for both pH and DO are integrated in the shaker tray. The tray has a size of 420 mm f 420 mm and is compatible with a broad range of standard incubation shakers including the CERTOMAT® shaker family of Sartorius Stedim Biotech.

The Single-use SENSOLUX® EF Erlenmeyer flasks are equipped with two pre-calibrated sensor patches – sensitive to pH and DO, respectively. The flasks are delivered sterile, single-packed and ready-to-use. The SENSOLUX® EF are available in four different sizes: 125 ml, 250 ml, 500 ml and 1000 ml. Special clamps ensure the exact positioning of each flask on the shaker tray and thus precise measurement.

The SENSOLUX® tray comes with a dedicated software which enables the monitoring and visualization of the measured parameters in each flask. It guides the operator through the whole experiment.

Features and Benefits

- Non-invasive & optical measurement
- Online detection
- Fast
- Reproducible
- Ready-to-use

Ordering Informationen

Order No).	Product Description	Pack Size
DCS09	SENSOLUX® stand-alone version	SENSOLUX® stand-alone version – shaker tray with a sensor system (9 measurement points) for optical pH- and DO determination in shake flasks. Cables, data collector unit & the software SENSOLUX® control are included.	1
DCSF1	SENSOLUX® EF 125	SENSOLUX® EF 125 – Single-use 125 ml Erlenmeyer flasks with a vented cap. The SENSOLUX® EF 125 are patched with the Single-use and pre-calibrated pH and DO sensors, sterile packed and ready-to-use.	9
DCSF2	SENSOLUX® EF 250	SENSOLUX® EF 250 – Single-use 250 ml Erlenmeyer flasks with a vented cap. The SENSOLUX® EF 250 are patched with the Single-use and pre-calibrated pH and DO sensors, sterile packed and ready-to-use.	9
DCSF3	SENSOLUX® EF 500	SENSOLUX® EF 500 – Single-use 500 ml Erlenmeyer flasks with a vented cap. The SENSOLUX® EF 500 are patched with the Single-use and pre-calibrated pH and DO sensors, sterile packed and ready-to-use.	9
DCSF4	SENSOLUX® EF 1000	SENSOLUX® EF 1000 – Single-use 1000 ml Erlenmeyer flasks with a vented cap. The SENSOLUX® EF 1000 are patched with the Single-use and pre-calibrated pH and DO sensors, sterile packed and ready-to-use.	9
DCSC1	SENSOLUX® C 125	SENSOLUX® C 125 – stainless steel clamps for SENSOLUX® Erlenmeyer flasks 125 ml.	9
DCSC2	SENSOLUX® C 250	SENSOLUX® C 250 – stainless steel clamps for SENSOLUX® Erlenmeyer flasks 250 ml.	9
DCSC3	SENSOLUX® C 500	SENSOLUX® C 500 – stainless steel clamps for SENSOLUX® Erlenmeyer flasks 500 ml.	9
DCSC4	SENSOLUX® C 1000	SENSOLUX® C 1000 – stainless steel clamps for SENSOLUX® Erlenmeyer flasks 1000 ml.	9
DCSB1	SENSOLUX® BCS	SENSOLUX® BCS – Barcode scanner for the easy and safe transfer of the sensor calibration data of the different SENSOLUX® Erlenmeyer flasks.	1

Patent No.: US 6 673 532 B2; US 7 041 493 B2; CA 2 419 474 A; EP 1 309 719 A1; AU 2001/282908 A8.

SuperSpinner D 1000

The SuperSpinner D 1000 is a fully disposable, pre-assembled and ready-to-use bioreactor for efficient lab scale cultivation of animal cells. Main feature is a membrane stirrer which allows controlled and gentle mixing and bubble-free aeration, which avoids foam generation.

The gassing membrane ensures higher oxygen transfer and thus optimal growth conditions and higher cell densities compared to standard spinner flasks.

The SuperSpinner D 1000 consists of a cultivation flask and a membrane aeration system that also functions as a stirrer.

A hollow-fiber membrane is wound around the stirrer bar which contains a magnetic core driven by a magnetic drive unit. A membrane gas pump feeds ambient air through a sterile filter into the flask.

The entire set-up is placed in an incubator.

The SuperSpinner D 1000 allows easy and safe sampling, feeding and direct transfer of cell suspension to a larger bioreactor. Additionally the cultivation flask is compatible with standard centrifugation rotors.

The SuperSpinner D 1000 is an easy, costeffective and efficient cultivation system compared to traditional cell cultivation techniques which provides fast and economic lab-scale production of recombinant proteins monoclonal antibodies and biomass.

Features and Benefits

- Fully disposable
- Ready-to-use
- Efficient gassing
- High cell density
- Easy sampling in place & feeding



Components & Material

Components	Material	Comments
1000 ml cultivation flask	Polycarbonate	Working volume 200 ml-800 ml
Membrane system	Polypropylene	Pore size 0.2 μm
Midisart®	Polypropylene with PTFE	Pore size 0.2 μm
Luer Lock connector, clamp	Polypropylene	Fixed to sample port and spare port
Tubings	Silicone C-Flex®	3.2 mm ID <i>f</i> 1.6 mm wall ¹ / ₈ " ID <i>f</i> 1/ ₄ " OD

Ordering Information

Order No.	Comments
DF-001LS-SSBV	SuperSpinner D 1000, a fully disposable, membrane aerated spinner flask for efficient cultivation of animal cells. Main feature is a membrane stirrer which allows controlled mixing and aeration without foaming. A pack unit contains 2 SuperSpinner 1000 D.
DZAMP2-2	Membrane pump as gassing unit. For use in the incubator cabinet (100 % humidity at 37 °C). 230 V.
DZAMP3-2	115 V version
DZ2	Magnetic drive suitable for use in the incubator cabinet (100% humidity at -10 °C to 56 °C). The magnetic drive offers a speed range from 5–120 1/min. 230 V.
DZ3	115 V version

VoluPACTM Tubes



Disposable spin tubes for the determination of biomass in cell culture suspensions, expressed as packed cell volume (PCV).

The VoluPAC™ tubes provide a fast, easy to use, reproducible and reliable alternative to manual cell counting. They are 15 times faster and 5 times more accurate (margin of error less than 5%) compared to the hemacytometer.

The VoluPAC[™] tubes enables the determination of the packed cell volume (PCV) in a cell suspension, resulting in absolute data correlating with parameters like protein content, cell count, metabolic activity and others.

Features and Benefits

- Fast
 - 1 min centrifugation compared to 5–15 min counting under the microscope
- Reliable
- Less prone to statistical errors due to the high number of cells in the pellet
- Reproducible
 - No user to user variations; no dilution, manipulations, or calibrations are neccessary
- Convenient and Easy to Use Even for inexperienced users, no elaborate training necessary

- Works for All Cell Lines
 - No problems with cells forming microclusters
- Allows Parallel Determination of Many Samples
 - Manual counting has to be performed sequentially
- Compatible with Standard Rotors No additional equipment required except a bench top centrifuge
- Disposable
 - Does not afford preliminary cleaning steps
- Cost Effective
- Compared to highly sophisticated techniques, in particular no initial investment costs and maintenance
- Provides Absolute Data Irrespective of the actual volume of the cell culture

With these features biomass determination with VoluPAC™ tubes is one of the simplest and most rapid methods for obtaining precise information about a cell culture. The overall accuracy competes with the best currently available techniques.

Ordering Informationen

Article No.	Description	Pack Size
DCC0304WK	VoluPAC™ tubes for reproducible determination of packed cell volume (PCV) as an alternative to manual cell count	50
DCC0304WS	VoluPAC™ tubes for reproducible determination of packed cell volume (PCV) as an alternative to manual cell count	200

UniVessel® SU Single-use Stirred Tank Bioreactor

Introduction

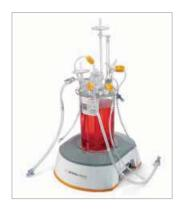
The UniVessel® SU is the latest development in Sartorius Stedim Biotech's broad portfolio of single-use bioreactor and cell culture devices. Featuring a similar design as the glass version, the UniVessel® SU can easily be interchanged with or replace a classical autoclavable vessel. Dedicated motor adaptors enable connection to many BIOSTAT® as well as other systems. As the complete vessel gets discarded after one use, cleaning time, autoclaving and re-installation hassle are eliminated. The UniVessel® SU is currently available in 2L working volume and its flexibility allows for connection to most existing BIOSTAT® systems as well as other controllers for autoclavable bioreactors.

Features

- Completely single-use from vessel to sensor
- Designed for GMP and non-GMP environments
- USP class VI
- Connection to standard controllers of autoclavable bioreactors
- Possible to switch back and forth between single-use and multi-use vessels
- For cell culture applications

Design

UniVessel® SU cell culture vessels are made of polycarbonate and come pre-assembled and sterile. The stirrer assembly featuring two shaft bearings for optimal stirrer shaft support and a lip seal ensure sterile vessel operation. Two 3-blade segment impellers for efficient and low shear mixing are also included. The vessel lid has 3 addition ports, 3 ports with dip tubes for harvesting or submers media addition, 3 ports with blind plugs for insertion of classical sensors e.g. pH and Dissolved Oxygen (DO) or other assemblies and a luer septum port with dip tube for sterile sampling. All inlet and outlet ports for fluids come with thermo-weldable tubing and feature common MPC or Luer connectors for easy connection to addition harvest peripherals. All tubings can be secured at the vessel lid for an orderly working space.



Product Specification UniVessel® SU

Material (Product Contact)

Vessel & components, O-Rings	Polycarbonate
Tubings	Silicone, CFlex®
O-Ring	EPDM
Seal	EPDM

Volume

Total [I]	2.6
Max. Working [I]	2
Minimum [I]	0.6

Impeller

Туре	3-blade segment impeller 30° angled
Number of impellers	2
Flow characteristics	Down flow
Diameter [mm]	54
Lower impeller distance to bottom [mm]	47.3
Impeller distance [mm]	70.2

Sparger

Hole diameter	L-Sparger 0.5 mm
Number of Holes	14

Dimensions

Vessel inner diameter (top) [mm]	130 (1.5° slope)
Vessel inner height [mm]	242
Vessel weight [kg]	1
Diameter thermowell [mm]	8
Gas Filters (Sparger, Overlay and Exhaust)	Midisart®, 0.20 μm PTFE (hydrophobic)
Maximum operating pressure	0.5 barg
Maximum operating temperature [°C]	50
Vessel bottom design	Torospherical
Sterilization	Irradiated to dose exceeding 25 kGy

Vessel Holder

UniVessel® SU culture vessels are designed to fit into a special vessel holder for safe support. The vessel feet have different sizes to ensure correct positioning of the culture vessel in the holder. The holder itself is made of two parts, a base module and a vessel ring. The vessel ring is available in different sizes to fit culture vessels of various volumes. Currently the UniVessel® SU is only available in 2 I working volume.

Motor Adaptor

The UniVessel® SU can be used with most bioreactor controllers for autoclavable bioreactors. Stainless steel adaptors for several existing motors are available and can be mounted on the UniVessel® SU stirrer shaft coupling. The motor adaptor features a bayonet lock for secure motor vessel connection.

Aeration

Aeration is performed via a L-sparger located underneath the impeller as well as via a top plate port for headspace aeration. The two gas inlets as well as the gas outlet include pre-installed Midisart® aeration filters. The air outlet filter can be connected to a filter holder including a filter heater. The UniVessel® SU works with most existing gassing systems for autoclavable bioreactors.

pH, DO and Temperature Control

Each UniVessel® SU has three top plate ports for insertion of sensors and other devices. Classical sensors (e.g. for pH and DO measurement) are normally autoclaved separately and get inserted into the UniVessel® SU through the top plate ports under a laminar flow cabinet.

Standard temperature sensors can be inserted into a thermowell which is already installed in the vessel. Due to the use of standard existing sensors automatic control is executed by the controller just like with a standard glass vessel.

Non-invasive pH and DO Measurement with SENSOLUX®

(For BIOSTAT® B-DCU II systems only)
Furthermore, single-use sensor patches for optical non-invasive measurement of pH and DO are included in every UniVessel® SU. The determination of pH and dissolved oxygen (DO) with the SENSOLUX® technology is based upon the principle of fluorescence. This measurement method eliminates the risk of contamination.

Sensor patches come pre-calibrated. Calibration data are printed on the vessel label. These can be entered manually into the calibration menu of the control tower or may be transferred via a 2D barcode also located on the label. A barcode scanner can be connected via the BIOSTAT® controller.

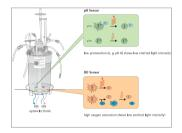
Single-use sensors can be used with all BIOSTAT® B-DCU II. All other controllers for autoclavable bioreactors can be interfaced via classical pH and DO probes.



Vessel holder



Motor adaptor (e.g. BIOSTAT®-family)





Barcode Scanner

Product Specification UniVessel® SU Holder

UniVessel® SU Holder

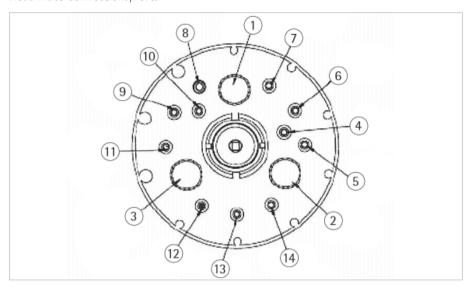
Dimensions WfHfD [mm]	265 f 110 f 350
Weight (incl. adaptor ring) [kg]	13.7
Interface to BIOSTAT® B-DCU II	RS485
Ambient temperature relative humidity (non-condensating)	+5 °C - 45 °C 95 %

Product Specification SENSOLUX® Sensor Patches

	DO	рН
Measurement range	0 – 220 μmol /l*	6.0-8.5
Response time	30 sec	3 min
Resolution	± 0.05% @ 1% air saturation ± 0.2% @ 100% air saturation	± 0.01 @ pH 7
Accuracy	± 0.2 % @ 1 % air saturation ± 1.0 % @ 100 % air saturation	± 0.1 with one point calibration
Drift	< 0.2 % @ 100 % air saturation/day (1 min. sampling interval @ 50% air saturation	< 0.01 pH/day (1 min. sampling interval, pH 7)
Temperature range	+5 °C-45 °C	+5 °C-45 °C
Cross-sensitivity	CL ₂ , SO ₂	Slightly to ionic strength, severe to small fluorescent molecules

^{*} Max. 110 % air saturation at 37 °C in water

Head Plate Connections Ports



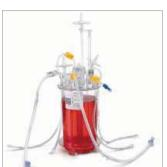
- 1 12 mm port with blind plug, PG 13.5 thread, for standard 12 mm sensor, length max. 225 mm
- 2 12 mm port with blind plug, PG 13.5 thread, for standard 12 mm sensor, length max. 225 mm
- 3 12 mm port with blind plug, PG 13.5 thread, for standard 12 mm sensor, length max. 225 mm
- 4 Gas Inlet Overlay, Midisart®, silicone tubing 1/8" f 1/4" f 200 mm
- 5 Gas Inlet Sparger, Midisart®, silicone tubing 1/8" f 1/4" f 200 mm
- Addition 1, C-Flex® tubing 1/8" f 1/4" 500 mm, Male Luer 1/8"
- 7 Dip tube 1, C-Flex® tubing 1/8" f 1/4", Male Luer 1/8", Dip Tube to min. working volume
- 8 Thermowell
- Gas Outlet, Midisart®, silicone tubing 1/4" f 7/16" f 200 mm
- 10 Addition 2, C-Flex tubing 1/4" f 7/16" f 500 mm, Female MPC 4"
- 11 Dip tube 2, C-Flex® tubing ¹/₄" f ²/₁ҕ", Male MPC ¹/₄", Dip Tube (bended) to vessel bottom
- 12 Sample port, silicone tubing $\frac{1}{8}$ " $f \frac{1}{4}$ ", Luer with needle free septum port
- 13 Addition 3, C-Flex® tubing 1/8" f 1/4" 500 mm, Female Luer 1/8"
- 14 Dip tube 3, C-Flex® tubing 1/8" f 1/4" f 500 mm, Male Luer 1/8", Dip Tube below min. working volume

Ordering Information

Order Number	Description
DU0002LL-SSV	UniVessel® SU 2 I, 2f 3-blade segment impeller, (pack of two)
DZMB	Motor adaptor – Bplus B-DCU I B-DCU II
DZMAP	Motor adaptor – Aplus
DZMAA	Motor adaptor – Applikon
DZVHB	UniVessel® SU holder, basic (Aplus, Bplus, B-DCU I & II, Applikon)
DZVHO	UniVessel® SU holder, SENSOLUX® (B-DCU II)
DCS-B1	Barcode Scanner
DZ002LVHI	UniVessel® SU holder adaptor ring 2 l
DZFH1	Filter heater UniVessel® SU, Size 1
DZVE1	Safety Valve Air Inlet UniVessel® SU, BIOSTAT® systems
DZVE2	Safety Valve Air Inlet UniVessel® SU, other controllers

Biostat® Aplus The Compact, Autoclavable Fermentor Bioreactor







Biostat® Aplus... plug in and grow
The BIOSTAT® Aplus is a compact,
fermentor|bioreactor system specially
designed for educational use and preliminary
or investigational R&D applications.
The single-housing design concept with
integrated measurement and control hardware, pumps, temperature, gassing and motor
systems, saves valuable laboratory bench
space.

The application-driven, configured packages for microbial and cell culture include everything needed to get started immediately. The BIOSTAT® Aplus is available with interchangeable 1 l, 2 l, or 5 l working volume single-wall boroslicate glass culture vessels. Alternatively a single-use 2 l polycarbonate culture vessel can be connected for cell culture applications. All of our vessels, glass or single-use are interchangeable, so select the size and type that meet your needs today! Each system also includes a powerful Notebook PC with local control software, as well as our BioPAT® MFCS/DA software package for simultaneous control and data collection.

The BIOSTAT® Aplus is ideal for:

- Microbial culture growth of bacteria, yeast and fungi
- Cell culture growth of animal, insect and plant cells
- Transition from shake or tissue culture flasks
- Small-scale protein expression
- Education and research

Features

- Ready-to-use packages for microbial or cell culture applications
- Notebook PC for operation included
- Control of temperature, pH, DO, stirrer speed, gas mixing, Foam Level and substrate
- 2-stage DO controller configurable via stirrer speed, gas mixing or substrate
- In-line pH calibration
- Trend display
- Flexible 4-gas mixing system with individual gas flow path for cell culture packages
- Oxygen enrichment capability for microbial packages
- Interchangeable borosilicate glass culture vessels with 1 l, 2 l or 5 l working volume
- Single-use culture vessel with 2 I working volume for cell culture applications
- Industry proven hardware
- Powerful PC operating software capable of handling up to four units
- BioPAT® MFCS/DA data storage and plotting software package
- Easy-to-follow step-by-step installation and user guide





BIOSTAT® Bplus Integrated System Design for Convenience Research

BIOSTAT® Bplus Integrated System Solution ...

The BIOSTAT® Bplus has been designed to fulfill the widest range of R&D, process development and small-scale production demands.

A comprehensive range of pre-configured packages are available to satisfy the demands of both microbial & cell culture applications.

Designed as a compact-system solution, the space saving components require a bench space of less than one meter for a Twin version.

The BIOSTAT® Bplus is delivered with a completely-configured software package, including various options. Culture vessels on all systems are interchangeable without any expensive software extensions.

BioPAT® MFCS/DA

For further enhancement of system performance our powerful supervisory process control software BioPAT® MFCS/DA for extended visualization, data acquisition and trend display is included.

The BIOSTAT® Bplus is ideal for:

- Industrial and academic research
- Process development
- Process optimization
- Up- and Down-scale experiments
- Quality control
- Production process control

Application

- Growth and production studies of microbial, mammalian, insect and plant cells
- Culture media composition and optimization
- Downscale of production process for process optimization
- Upscale of shaking flasks
- Small-scale protein and mAB production
- High-cell density cultivation

Features

- Sanitary stainless steel housing for easy cleaning
- Space saving integrated system design
- Single or Twin configuration available
- User-friendly graphical user interface with color display and touch screen
- Trend display with up to 6 process values
- Fully-equipped 1 I–10 I UniVessel® culture vessels with storage bottle tray, lifting handles and sampling system
- Fully-equipped 2 I single-use culture vessel for cell culture applications
- High-performance agitation motor for all applications and UniVessel® sizes
- Application driven integrated gassing systems:
 - Microbial Culture
 - 0₂ Enrichment
 - Gas Flow Ratio Control
 - Cell culture dual use
 - Exclusive Flow
 - Additive flow
- Integrated thermostat or dry heating system
- Control of Agitation Speed, pH, DO, Temperature, Foam, Level, Substrate Addition, Gas Mixing and Gas Flow Rate
- Scaleable vessel design
- Easy upgrade of cell culture packages for multipurpose use
- Optional Redox and Turbidity measurement
- Inclusive Supervisory Process control software















Reliable System Performance ...

Basic Unit

The Basic unit incorporates all necessary supply devices for independent control of up to two culture vessels. All basic unit culture vessel connections are designed for easy handling. Quick couplings for vessel jacket and exhaust cooler connections, direct probes and agitation motor connections.

Gassing Systems

Four different gassing systems are available. All provide individual flow rates and gas blending for each culture vessel. The flow rates are adjustable via precision flow meters (rotameters). Optional Thermal Mass Flow Controllers (MFC) are available for each flow path. A safety valve is installed in each flow path to the culture vessel for vessel protection. Microbial packages come with an integrated oxygen addition system. Cell-culture packages are supplied with an integrated 4-gas mixing system for Air, O_2 , N_2 and CO_2 , O_2 , N_2 and CO_2 are routed to the Sparger outlet. Air is routed to Sparger and Overlay.

Temperature Control

The integrated thermostat system (multiuse vessel only) or dry heating system with heating blanket provide precise temperature control.

Dosing Pumps

Up to four industrial proven, easy-to-use peristaltic pumps for each culture vessel are included. Infinitely controlled, they can be configured to add corrective agents and feeding, as well as culture volume control. Two additional external pumps for feeding can easily be connected.

Agitation

The high-performance agitation motor combines low-shear agitation for cell cultures with high speed mixing for microbial high cell density cultivation. The motor is gear- and maintenance-free for quiet operation (even at high speed ranges) and provides convenient handling due to its small size and easy connection.

Multi-use Culture Vessel

UniVessel® culture vessels, developed with over 40 years of experience in up-scale and sterile design, are part of every BIOSTAT® Bplus. They are available in 1 l, 2 l, 5 l or 10 I working volume. All vessels are made of borosilicate glass with a stainless steel headplate. They have a round bottom design for optimal mixing results at low and high speed agitation. The polished stainless steel headplate has been specifically designed for easy cleaning and a maximized number of ports for probes and culturing accessories. Available as single and double-wall vessels UniVessel® have been designed for all types of application demands. Each vessel is supplied with a separate stand and 3-fold bottle holder. Fitting both single and double-wall vessels, they may be used in more than one application.

Single-use Culture Vessel

The UniVessel® SU is the latest development in our broad portfolio of single-use cell culture devices. Featuring a similar design as the glass version, the UniVessel® SU can easily be interchanged with or replace a classical vessel.

Composed of polycarbonate, the vessel comes completely equipped. A sparger, impellers, stirrer shaft and addition|harvest pipes are already installed inside the vessel. A Pt100 sensor can be inserted via a sleeve, supporting temperature control by a heating blanket. Multiple top plate ports are available for use with classical pH and DO sensors or other devices. All inlet and outlet ports for fluids come with thermo-weldable CFlex® tubing and feature common MPC or Luer connectors.

As the complete vessel gets discarded after one use, cleaning time, autoclaving and reinstallation hassle is eliminated.

The UniVessel® SU is currently available in 2 I working volume and its flexibility allows for connection to most existing BIOSTAT® as well as other controllers for autoclavable bioreactors.

Control Performance ...

Utilizing proven technology and expert engineering, we have developed our existing in-house systems to bring powerful control capabilities to the sophisticated biotechnology market. Using a local controller for process control in combination with a high-level SCADA system ensures a high safety level right from the start.

Local Control

The control system presents an "intuitive to-use" touch screen for excellent local operation and process control for each culture vessel. Clearly designed screens provide excellent process value overview and operation. Proven industrial control hardware ensures reliable system performance.

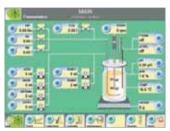
Data Storage and Visualization BioPAT® MFCS/DA

For further enhancement of your system performance our powerful supervisory process control software BioPAT® MFCS/DA for extended visualization, data acquisition, data storage and trend display is included. Batch-oriented bioprocessing is essential for data management. Therefore, all batchrelated data is stored under a unique batch name. BioPAT® MFCS/DA even has the ability to incorporate other laboratory data, such as off-line process analysers. A plotting module provides comprehensive features for further evaluation of measured bioprocess data. The export function gives added flexibility to analyze data using other off-line programs. More advanced control strategies can be developed using the Programmer's Interface.

A typical application of this module could include calculation of Oxygen Uptake Rates (OUR), Carbon Dioxide Evolution Rate (CER) and Respiration Coefficient (RQ). These values can be used to establish new controller setpoints for individual process optimization.







Single-use Bioreactors



BIOSTAT® CultiBag RM 20 Basic

The BIOSTAT® CultiBag RM basic is a rocking motion single-use bioreactor for single-use cultivation bags (CultiBag RM). The rocker unit moves back and forth, generating a fluid movement in the cell culture and medium with low shear. Easy to use, it is applicable to all cell types, including mammalian cells, plant cells, insect cells and microorganisms. The system can be placed on a bench-top or in an incubator for stand-alone use.

The BIOSTAT® CultiBag RM 20 basic is a flexible medium-scale platform for various bag sizes with working volumes from 100 ml to 10 l. It can also be combined with the BIOSTAT® CultiBag RM controller to optimize the process by using intuitive touch-screen operation and feedback control of all relevant process parameters by cutting edge Single-use sensors (see BIOSTAT® CultiBag RM optical and perfusion).

BIOSTAT® CultiBag RM Ordering Information

Cat. No.	Hardware Packages – BIOSTAT® CultiBag RM
DH-020LBRM-1	BIOSTAT® CultiBag RM 20 basic, 120 VAC
DH-020LBRM-2	BIOSTAT® CultiBag RM 20 basic, 230 VAC
DH-020LBRMC1	BIOSTAT® CultiBag RM 20 basic, clear lid, 120 VAC
DH-020LBRMC2	BIOSTAT® CultiBag RM 20 basic, clear lid, 230 VAC



BIOSTAT® CultiBag RM 20 Optical and Perfusion

The BIOSTAT® CultiBag RM 20 optical is a medium-scale Single-use bioreactor consisting of rocker unit ("basic" system), BIOSTAT® RM control tower, CultiBag RM and superior BioPAT® MFCS/DA data logging software.

The perfusion system consists of an optical system, harvest and feed pumps, two balances and an automated perfusion control system (to be ordered as Perfusion Configuration 1). Gravimetric flow controllers ensure precise perfusion rates. These systems can be used for R&D purposes, small scale production and inoculum production under GMP and non-GMP. The control tower is connected to the rocking units for monitoring and controlling the culture, including pO₂ (cascade control), pH, agitation, and temperature in batch and fed batch mode of operation. Single-use optical sensors for measurement of pH and pO_a are pre installed in the CultiBag RM bags. These bags are gamma irradiated as a closed system.

BIOSTAT® CultiBag RM reduces the risk of cross-contamination. It reduces set-up time, the time between the batches and investment costs. Single-use CultiBag RMs eliminate the need for cleaning (CIP) and sterilizing (SIP). Validation requirements for single-use bioreactors are low.

BIOSTAT® CultiBag RM 20 Ordering Information

Cat. No.	Description
DH-020LORM-1	BIOSTAT® CultiBag RM 20 optical, 120 VAC
DH-020LORM-2	BIOSTAT® CultiBag RM 20 optical, 230 VAC
DH-020LPRM-1	BIOSTAT® CultiBag RM 20 perfusion, 120 VAC
DH-020LPRM-2	BIOSTAT® CultiBag RM 20 perfusion, 230 VAC
DHPRM11	Perfusion Configuration 1, 120 VAC
DHPRM12	Perfusion Configuration 1, 230 VAC



BIOSTAT® CultiBag RM 20 Optical and Perfusion TWIN-Rocker

The BIOSTAT® CultiBag RM 20 optical and perfusion TWIN-Rocker consists of two rocker units, one TWIN control tower and superior BioPAT® MFCS/DA data logging software. This system has two identical independent control systems installed in one housing to simultaneously control two CultiBag RMs mounted on two Bag Holders and Rockers, respectively.

BIOSTAT® CultiBag RM 20 Optical and Perfusion TWIN-Rocker Ordering Information

Cat. No.	Description
DH-020LOR2-1	BIOSTAT® CultiBag RM 20 optical TWIN- Rocker, 120 VAC
DH-020LOR2-2	BIOSTAT® CultiBag RM 20 optical TWIN- Rocker, 230 VAC
DH-020LPR2-1	BIOSTAT® CultiBag RM 20 perfusion TWIN- Rocker, 120 VAC
DH-020LPR2-2	BIOSTAT® CultiBag RM 20 perfusion TWIN- Rocker, 230 VAC
DH-020LRR2-1	BIOSTAT® CultiBag RM 20 optical and perfusion TWIN-Rocker, 120 VAC
DH-020LRR2-2	BIOSTAT® CultiBag RM 20 optical and perfusion TWIN-Rocker, 230 VAC



CultiBag RM

Single-use CultiBag RM bioreactor chambers are USP class VI tested. Bags are available in basic, optical (with pH/DO sensors) and perfusion pro (with pH/DO sensors and internal perfusion membrane) configurations. Sterile-tube connections allow addition of media to the cultivation chamber. Bags are equipped with C-Flex tubing which allows the use of a BioWelder to make sterile connections. For more information about single-use bioreactor chambers, please refer to our datasheet or CultiBag RM. CultiBag RMs are not part of the packages and need to be ordered separately.



CultiBag RM Ordering Information

Cat. No.	Description
DBB001L	CultiBag RM 1 l basic
DBB002L	CultiBag RM 2 I basic
DBB010L	CultiBag RM 10 l basic
DBB020L	CultiBag RM 20 I basic
DB0002L	CultiBag RM 2 I optical
DB0010L	CultiBag RM 10 l optical
DB0020L	CultiBag RM 20 I optical
DBP002LSM	Cultibag RM 2 l perfusion pro 1.2 μm
DBP010LSM	CultiBag RM 10 l perfusion pro 1.2 μm
DBP020LSM	Cultibag RM 20 I perfusion pro 1.2 μm





Homogenizers & Centrifuges

Homogenizers 314

Laboratory Centrifuges 316

Homogenizers









Laboratory work often requires that a sample is prepared for subsequent analysis by homogenization. This may simply mean mixing liquids, but more often it means destroying the structure of biological materials so that substances become accessible for isolation and analysis. Depending on the sample material, the required volume and the intended analysis of the homogenates, samples must be treated with different homogenizers. For this reason, Sartorius offers a wide range of homogenizers for different applications.

The laboratory ball mills, **Mikro-Dismembrator U** and **S**, are widely used for disruption of brittle materials such as hair or bone, but also of frozen tissue samples e.g. from biopsies. The Mikro-Dismembrator S is particularly suited for rapid and complete sample homogenization with a maximum shaking frequency of 3,000 min⁻¹. For operation, a shaking flask and grinding balls or glass beads are required.

The **Potter S** is known world-wide as a tool for disruption of soft tissues and cells. Due to its gentle action it even can be applied for isolation of intact cell nuclei. It also can be used for disaggregation of bacterial colonies in the course of testing of surface disinfectants. Homogenization cylinders and pestles for sample volumes between 2 ml and 60 ml are available. An integrated cooling vessel allows to control sample temperature during homogenization.

The LABSONIC® homogenizers are applied for disintegration of all kinds of cells by ultrasound, but also for shearing of macromolecules such as DNA. The instruments combine all required components in one unit – a unique concept that saves valuable bench space. Sonication amplitude and duty cycles can be set continuously. The titanium sonotrodes are monitored automatically for their length, and the frequency is adjusted for optimum power output, which allows for longer service life of the probes.

The LABSONIC® M is a convenient, handheld instrument for fast sonication with up to 100 W output. Due to its innovative design, probes as small as 0.5 mm diameter can be used for sonication of very small volumes e.g. in microcaps. The maximum sample volume is about 750 ml, larger samples can be processed in a flow cell.

The LABSONIC® P with a maximum output of 400 W allows processing of samples up to 4 liters or even 50 l/hr using a flow cell. At the same time, organisms resistant to many other treatments, such as Pichia pastoris, can be reliably disintegrated.

A large variety of sonotrodes is available for both LABSONIC® instruments as well as autoclavable flow cells and a sonication cup for indirect sonication. Although the working frequency is well above hearing level, use of a sound dampening box should be considered for increased user comfort. Particularly the high output power of the LABSONIC® P requires users to protect the environment against high energy audible sound generated during sample treatment. Both LABSONIC® homogenizers can be connected to a PC via the PC control cards for recording of power output and temperature.

Hand Homogenizers are frequently used for simple sample preparation such as tissue disruption. A range of Dounce type models from 1 ml to 60 ml is available with wide or narrow gap.

Order Numbers for Homogenizers

	230 V, 50-60 Hz	115 V, 50-60 Hz
Mikro-Dismembrator U	BBI-8531722	BBI-8531730
Mikro-Dismembrator S	BBI-8531609	convertible
Homogenizer Potter S	BBI-8533024	BBI-8533032
LABSONIC® M, 100 W	BBI-8535027	BBI-8535035
LABSONIC® P, 400 W	BBI-8535108	BBI-8535116

Accessories for Homogenizers

Mikro-Dismembrator U S	Shaking flasks made of PTFE or stainless steel, 3 ml to 20 ml, with cap or screw plug, containers for disposable tubes. Grinding balls made of chromium steel or Tungsten carbide † 3 mm to 10 mm. Glass beads † 0.1 mm to 1 mm.
Potter S	Homogenizer vessels made of borosilicate glass, complete with glass plungers, 2 ml to 60 ml. Glass cylinders and PTFE plungers, 2 ml to 60 ml.
LABSONIC® M	Probes made of Titanium, # 0.5 mm to 10 mm. Flow-through cell with cooling connection. Sound-dampening chamber Timer PC-control for recording of output or output temperature
LABSONIC® P	Probes made of Titanium, # 3 mm to 40 mm Flow-through cell with cooling connection Sonicator cup for indirect sonication Sound-dampening chamber Timer PC-control for recording of output or output temperature









For further information, please contact your local sales representative.

Literature for Homogenizers

Overview Shakers and Homogenizers SL-0013-e



Laboratory Centrifuges







Sartorius offers a comprehensive line of centrifuges ranging from small centrifuges for reaction vials to floor-standing models with a capacity of up to 12 l. Of course, all our centrifuges comply with the relevant EC regulations and are CE marked. All centrifuges feature a brushless drive for reduced maintenance. Running speeds may be entered as rpm or q-force values. All refrigerated units are CFC-free.

The small centrifuges have a short spin function: the unit tracks and displays the time spent for this run. This makes it very easy to treat several samples the same way.

The centrifuge 2-16PK and all larger models have an automatic rotor recognition to prevent overspeeding. In addition, these centrifuges can calculate g-forces from rpm values and vice versa. As an option, free programming makes it possible to define and store individual centrifuge runs.

For models 3-30K, 6-16 6-16K and 8K, free programming is a standard feature.

Depending on your exact application, you can choose between refrigerated and nonrefrigerated versions. Of course, PCR tubes or strips may be spun in our centrifuges. For special applications, such as oil analysis, even heated centrifuges can be delivered. Please inquire with your local representative for details, and for our comprehensive catalogue. Instruments for 115 V/60 Hz are available on

To help you select the appropriate unit, please consult the guideline below. Upon request, we will provide you with a brochure giving details about the individual units and their accessories.



Guide on Selection of Centrifuge Models

Model	Refrig.	Max. Speed Angle Rotor	Max. Speed Swing out Rotor	Suitable Tubes [ml]
1-14	No	14,800	13,000	0.2 to 2.2, hematocrit
1-14K	Yes	14,800	13,000	0.2 to 2.2, hematocrit
1-15P	No	14,000	12,000	0.2 to 2.2, hematocrit, PCR
1-15PK	Yes	14,000	14,000	0.2 to 2.2, hematocrit, PCR
2-6E	No	3,900	3,900	0.2 to 100
2-6	No	4,000	4,000	0.2 to 100
2-16P	No	15,000	12,000	0.2, to 100, microtiter, PCR
2-16PK	Yes	15,300	14,000	0.2 to 100, PCR
3-16P	No	14,500	5,000	0.2 to 250, microtiter, cyto
3-16PK	Yes	15,300	5,500	0.2 to 250, microtiter, cyto
3-18	No	18,000	5,500	0.2 to 250, microtiter, cyto
3-18K	Yes	18,000	5,500	0.2 to 250, microtiter, cyto
3-30K	Yes	30,000	10,000	0.2 to 125
4-16	No	13,500	4,500	0.2 to 650, microtiter
4-16K	Yes	15,000	5,100	0.2 to 650, microtiter
6-16	No	12,500	4,500	0.2 to 800, microtiter, blood bags
6-16K	Yes	15,000	5,100	0.2 to 800, microtiter, blood bags
8K	Yes	10,500	5,100	0.2 to 1000, microtiter, blood bags

n.a. = not applicable

Special brochure available on request. Order no. SL-1512-a



Filter Integrity Testing Systems

Sartocheck® mini Filter Integrity Tester for	
Food & Beverage Applications	318
Sartocheck® 3 plus	31
Sartocheck® 4 plus	32
Sartocheck® 4 MultiUnit	32
WIT Trolley	320

Sartocheck® mini Filter Integrity Tester for Food & Beverage Applications



Description

The automatic filter integrity tester Sartocheck® mini can be used to verify the integrity of membrane filters which are used in the food & beverage environment.

Taken those specific needs into account, this unit offers the following main features:

- Automatic filter integrity tester
- Pressure Drop Test &
- Diffusion Test
- Small, portable unit
- 19 different test programs
- 100 test results to be stored
- LCD display
- Automatic venting after the test
- Thermo-printer (57 mm paper)
- Easy and reliable data transfer to PC
- High capacity batteries for up to 4 hrs work
- Protection rating IP50
- Incl. bag and case

Test Result Documentation

Test results are automatically printed using the built-in thermo printer. An additional port allows the connection of an external printer.

Data Storage

The unit stores up to 100 test results in the internal memory. To avoid the oldest data to be overwritten, electronic data can be stored on a connected PC with user-friendly software. The same software can be used for programming the device.

Equipment Supplied

- Sartocheck® mini integrity test unit
- Low volume adapter for net volumes < 5 l
- Printer paper (4 rolls)
- Pressure inlet tubing (18104)
- Pressure outlet tubing (18103)
- Carrier bag (soft case)
- Hard case

Order Information

26292---01

Specifications

Technical Specifications

Power Requirements 100–240 V AC, 50 60 Hz Max. Power Input 20 W Max. inlet pressure 4500 mbar Dimensions W f H f D [mm] 315 f 150 f 280 Weight [g] ca. 3,900 Languages German, English, French, Italian, Spanish, Portuguese		
Max. inlet pressure 4500 mbar Dimensions W f H f D [mm] 315 f 150 f 280 Weight [g] ca. 3,900 Languages German, English, French, Italian,	Power Requirements	100-240 V AC, 50 60 Hz
Dimensions W f H f D [mm] 315 f 150 f 280 Weight [g] ca. 3,900 Languages German, English, French, Italian,	Max. Power Input	20 W
Weight [g] ca. 3,900 Languages German, English, French, Italian,	Max. inlet pressure	4500 mbar
Languages German, English, French, Italian,	Dimensions W f H f D [mm]	315 f 150 f 280
	Weight [g]	ca. 3,900
	Languages	

Operating Conditions

Temperature	3-30 °C
Humidity	5–95% rel.

Measuring Ranges

Test pressure	0-3900 mbar
Max. inlet pressure	0-4500 mbar
Net volume	0.1-999 L

Measuring Accuracy

Rel. deviation pressure measurement	< 0.2%
Abs. deviation pressure measurement (@ 20 °C)	max. ± 4 mbar

Interfaces

External printer	Centronics 25 pol
Communication port	232,9 pole male

Sartocheck® 3 plus

Description

This unit supports all established integrity test methods and is characterized by its intuitive and easy handling. The Sartocheck® 3 plus is not encumbered by the 21 CFR part 11 code as it is a paper based system and does not store test results electronically.

Main Features

- Smart design
- Large colour TFT display
- User-friendly menu structure
- On-screen assistance
- Paper-based result documentation (21CFR part 11 not applicable)
- Up to 250 different test programs to be stored
- Password protected access
- Individual user profiles rights to be defined
- SD card reader for storing transferring test programs
- Reliable cleaning of the complete internal pneumatics

Sartocheck® 3 plus Performs the Following Tests:

- Bubble Point Test
- Diffusion Test
- Bubble Point and Diffusion Test (combined test)
- Pressure Drop Test
- Water Intrusion Test
- Water Flow Test
- Multipoint Diffusion Test

Data Storage

As a pure paper-based system the Sartocheck® 3 plus does not have an electronic result database. However, the system allows to store up to 250 test programs within its internal memory. Test programs can be stored archived on standard SD cards (Secure Digital memory Card).

Cleaning Function Guarantees Highest Process Security

The cleaning function of Sartocheck® 3 plus allows you to flush all internal pneumatic parts completely. On-screen instructions guide you through all necessary steps. The automatic drying function guarantees that no cleaning liquid remains inside.

Because only stainless steel and PTFE is used for the internal pneumatic parts, the unit can be cleaned even with aggressive cleaning fluids (e.g. 1 M NaOH). This guarantees highest cleaning efficacy and therefore enhances the safety of the integrity testing procedure.



Specifications

Power requirements	100-240 V AC, 50 60 Hz
Max. Power Input	74 watts
Max. operating pressure [mbar psi]	9999 145
Minimum inlet pressure [mbar psi]	4000 58
Dimensions W f D f H [mm]	460 f 390 f 212

Measuring Ranges

Test pressure [mbar psi]	100-8000 1.5-116
Pressure drop [mbar psi]	1-2000 0.01-29
System inlet volume With internal ref. vessel With external ref. vessel	9000 ml max. 100 l

Measuring Accuracy

Pressure	± 0.1% full scale ± 9.5 mbar
Pressure drop	± 1 mbar
Volume determination	± 4%
Diffusion	± 5%
Water-Intrusion	± 5%
Bubble Point [mbar psi]	± 50 ± 0.7

Operating Conditions

Ambient temperature	+15 °C to +35 °C
Rel. humidity	10-80%

Colour Display

Language Option	English, German, French, Spanish, Italian
Resolution	640 f 480 pixel
Size	8.4"

Equipment Supplied	Order No.
Sartocheck® 3 plus	16290
Tubing for compressed gas inlet	18104
Tubing for compressed gas outlet	18103
Ribbon cassette	6982141
Rolls of printer paper	6982142
Test certificate	
Calibration certificate	
Operating instructions	
Validation package	16290VP
Mains lead (country specific)	

Accessories

Cleaning kit	26288CK
Ext. reference vessel (10 l)	16288RV



- 1: External reference tank
- 2: Venting 1
- 3: Out
- 4: Venting 2
- 5: In



- 1: Main switch
- 2: Service TU
- 3: Service MU

Sartocheck® 4 plus Fully Automatic Integrity Testing Device

Description

The Sartocheck® 4 plus is the result of Sartorius' 30 years experience in developing automatic filter integrity testers. Valuable productivity enhancing features and robust build quality have been combined with incredible ease of use to make the Sartocheck® 4 plus the only logical choice for integrity testing.

The Sartocheck® 4 plus provides the following unique combination of benefits:

- Barcode Scanner for easy and reliable data entry (optional)
- Intelligent selection of test program after scanning the filter
- Combination of large, color touchscreen display with keypad
- External pressure sensor and external valves (optional)
- Automated cleaning function eliminates expensive service calls
- Sophisticated Cleaning Kit available (optional)
- Automatic detection of improper test setup (e.g. disconnected filters)
- Multitasking menu
- Electronic test reports in PDF format
- No thermo paper but dot matrix printer (longer print preservation)
- SD card reader for easy test program proliferation to other Sartocheck® testers
- Profibus communication (interface as accessory)
- Unparalleled accuracy and repeatability of results for all test types
- World class documentation, training, applications, and service support
- Allows concurrent filter testing by controlling up to four additional test units (optional MultiUnits)
- Fully compliant with 21 CFR Part 11
- Developed in accordance with GAMP

Integrity Test Methods

- Bubble Point Test (BPT)
- Diffusion Test (Diff)
- Combined Test (Diff + BPT)
- Pressure Drop Test
- Water Intrusion Test (WIT)
- Water Flow Test (WFT)
- Multipoint Diffusion Test
- Customer Specific Tests
- Automatic Test Time function for intelligent optimization of test times

Barcode Scanning

Using the optional barcode scanner allows easy and error-free entry of filter data into the unit. Sartocheck® 4 plus automatically locates the suitable test program that matches the scanned cartridge.

Cleaning Function

The patented cleaning function of Sartocheck® 4 plus allows the user to perform reliable cleaning of the complete internal pneumatics even with aggressive cleaning agents (up to 1 M NaOH). This unique feature provides highest security of the integrity testing procedure while eliminating the need for costly down time and service calls.

Network Concept

The network solution for the Sartocheck® 4 plus incorporates the TCP-IP and FTP protocol standards, with data being transmitted via the Ethernet standard. Via standard RJ45 connection, all data can be easily up-loaded on a FTP server. Profibus communication can be used to allow bidirectional communication with process control system as a basis for complete automation.

Multiunit Concept

In order to increase productivity through parallel filter testing, up to four additional MultiUnits can be easily connected to the Sartocheck® 4 plus. This provides the equivalent testing capacity of five Sartochecks® operating concurrently at a significant cost savings to the end user.

Qualification

Sartocheck® 4 plus ensures that all integrity tests are carried out with highest precision and accuracy. Our comprehensive Sartocheck® 4 plus validation documentation and world-class Service Team provide exemplary support for the user.





Specifications

Technical Specification

Power requirements	100–240 V AC, 50 60 Hz
Max. power input	74 watts
Max. operating pressure	9999 mbar 145 psi
Min. inlet pressure	4000 mbar 58 psi
Dimensions W f D f H1 f H2 [mm]	460 f 390 f 140 f 245

Measuring Ranges

Test pressure	100-8000 mbar 1.5-116 psi	
Pressure drop	1–2000 mbar 0.01–29 psi	
System inlet volume With int. reference vessel With ext. reference vessel	14 l 150 l	

Measuring Accuracy

Pressure	± 0.1 % full scale
Pressure drop	± 1 mbar 0.015 psi
Volume determination	± 4 %
Diffusion	± 5 %
Water intrusion	± 5 %
Rubble point	+ 50 mhar + 0.7 nsi

Operating Conditions


Ambient temperature	+15 °C to +35 °C
Rel. humidity	10-80%

Touch Screen

Size	10.4" TFT	
Features	256 colors	
Communication Ports	Serial Port TU Serial Port MU PLC Port Network	RS232 RS485 binary signals, 12 pins RJ45







Equipment Supplied	Order No.
Sartocheck® 4 plus	26288
Inlet tubing for compressed gas	18104
Outlet tubing	18103
Ribbon cassette	6982141
Rolls of printer paper	6982142
Test certificate	
Calibration certificate	
Installation and operating instructions	
Validation package	26288VP
Power cord	

Accessories

Barcode scanner	26288BS	
Multiunit	16288TU	
External pressure transducer	1ZE0018	
Set for external venting (1 valve)	1ZE0025	
Valve set for external filling (WIT)	1ZE0026	
Serial Port Interface cable TU TU	0.5 m 1ZE0008 2 m 1ZE0009 5 m 1ZE0010	
Network cable	2 m 1ZE0029 5 m 1ZE0030 10 m 1ZE0031 20 m 1ZE0032	
Cleaning kit Pressure tank for cleaning	26288CK 26288PV	
External reference vessel (10 l)	16288RV	
Profibus interface	16288Pl	
Validation package	26288VP	
Clean room venting adapter	1ZE0021	
Midisart® test manifold 10 f	1Z-LB-0002	



- 1: Ext. reference tank

- 2: Venting 1
 3: Out
 4: Venting 2
 5: Compressed Air In
- A: External sensor
- B: External valves



- 1: Main switch
- 2: SD card reader
- 3: Serial Port TU
- 4: PLC Port
- 5: RJ45 Network
- 6: Connection for optional barcode scanner

Sartocheck® 4 MultiUnit Next Generation of Filter Integrity Testing





Description

The Sartocheck® 4 MultiUnit has been developed to enable parallel integrity testing of multiple filters in the biopharmaceutical industry. The MultiUnit is an identical copy of the Sartocheck® 4, without the user interface and the data management system. Each MultiUnit connected to a Sartocheck® 4 or Sartocheck® 4 plus is operated and controlled by this Sartocheck® 4 (plus) via a RS485 connection.

Efficiency

Up to 4 MultiUnits can be connected to one Sartocheck® 4 (plus) allowing to integrity test up to 5 different filter systems in parallel including the testing capabilities of the Sartocheck® 4 (plus) itself. Testing up to 5 filters in parallel allows to reduce the time required for filter integrity testing in biopharmaceutical production significantly and increases the efficiency of your production process.

Flexibility

There is no relevant distance limitation between the Sartocheck® 4 (plus) and the connected MultiUnits. The MulitUnits can be placed all over your production facility and are centrally controlled and operated by the Sartocheck® 4 (plus). A printout of the test results of the MultiUnit is made by the printer of the Sartocheck® 4 (plus) and the test data can be transferred to a network for review and achiving.

Data Transfer Security

The Sartocheck® 4 MultiUnit is an independent test unit with its own power supply, electronics and pneumatics. It will maintain the test results even if switched off or if the connection is lost until the handshake communication with the Sartocheck® 4 (plus) confirms that the test results have been transferred successfully. If the MultiUnit is switched off during the test it will transfer a corresponding error message as soon as the communication has been automatically reestablished.

Traceability

The Sartocheck® 4 (plus) test res ult printout contains the serial number of the MultiUnit, the user name (log-on identity), a unique file name and all the information that has been entered in the batch protocol.

Patent Pending Thermal Insulation

The Sartocheck® 4 (plus) and its MultiUnit feature a unique, patent pending separation of the electronic components and the temperature sensitive pneumatics in addition to the efficient vent fan. This superior solution avoids any thermal influence on the integrity test measurement from the unit itself.

Clean Room Venting Adapter

The Sartocheck® 4 (plus) and its MultiUnit can be equipped with an optional venting fan adapter that allows to contain the out coming air in order to avoid any dispersion of particles in a clean room.

Sartorius Stedim Biotech Validation Package

The MultiUnit is delivered with a comprehensive validation package including an IQ & OQ protocol that can be accomplished by qualified Sartorius Stedim Biotech personnel. Assistance for PQ can also be provided from the Sartorius Stedim Biotech Technical Support team.

Specifications

Technical Specifications

Power requirements	100–240 V AC , 50 60 Hz
Maximum operating pressure	9999 mbar 145 psi
Minimum inlet pressure	4000 mbar 58 psi

Measuring Ranges

Test pressure	100-8000 mbar 1.5-116 psi
Pressure drop	1–2000 mbar 0.01–29 psi
System net volume	
With int. reference vessel	14
With ext. reference vessel	150 l

Measuring Accuracy

Pressure	± 0.1% full scale, ± 9.5 mbar
Pressure drop	± 1 mbar
Volume determination	± 4%
Diffusion	± 5%
Water intrusion	± 5%
Bubble point	± 50 mbar ± 0.7 psi

Operating Conditions

Ambient temperature	+15 °C to +35 °C
Rel. humidity	10-80%
Max distance between SC4 and multiunit (RS485)	100 m

Order Information.

Order number

Equipment Supplied	Order No
MultiUnit	16288TU
Tubing for compressed gas inlet	18104
Tubing for test gas	18103
Test certificate	
Calibration certificate	
Installation and operating instructions	
Validation package	16288VPTU
Mains lead (country specific)	


16288---TU

Accessories	Order No
External pressure transducer	1ZE0018
Valve kit for ext. venting (1 valve)	1ZE0025
Valve kit for WIT and or external pressure sensor (3 valves)	1ZE0026
Cleaning kit	26288CK
Clean room venting adapter	1ZE0021



- 1. MultiUnit RS485 in out 2. MultiUnit RS485 in out 3. MultiUnit PLC in out

- 4. Sartocheck® 4 PLC in|out 5. Sartocheck® 4 RS485 in|out



- A. Ext. sensor
- E. Outlet (test gas)
- F. Venting 2
- B. Ext. valve
 C. Ext. reference tank
- G. Inlet comp. gas

D. Venting 1

WIT Trolley



Description

The WIT Trolley has been developed to make integrity testing of hydrophobic sterilizing grade filters safe and easy in the pharmaceutical industry. Both Water Intrusion and Water Flow tests can be performed. The Sartocheck® 4 (plus) pilots all the pneumatic valves via the integrated SIEMENS PLC. A PT100 sensor measures the water temperature in the water tank and avoids testing with water out of the predefined temperature range.

Installation

Due to its unique design and its fully automatic two step filling procedure the WIT Trolley can test all HIMA correlated hydrophobic sterilizing grade membrane filters at a horizontal distance of more than 100 m and a vertical distance of more than 15 m. The external thermal compensated pressure sensor is installed on the top of the housing and measures the pressure drop exactly where the intrusion water flow take place. Moving the WIT Trolley during the measurement will have no incidence on the test value.

No Cross Contamination

The Trolley uses the principle of one way flow. Once the Sartocheck® 4 (plus) has pressurized the water tank and filled the housing to a stable pressure the filter housing is isolated by the filling valve. The gas overpressure in the water tank is vented directly at the water tank and does not go back via the Sartocheck® 4 (plus).

At the end of the integrity test the test water is drained via the draining valve directly at the housing and does not get in contact with neither the filling tubing nor the water tank.

In-line Steam Decontamination

The Trolley can be steamed at max temperature of 134 °C (266 °F). The SIEMENS PLC supervises the steaming temperature at the lowest point using a second PT100 sensor. If the steaming temperature increases too much the inlet valve is closed. If the steaming temperature decreases too much the steaming cycle is interrupted and an error message is given. An optional extended steaming version of the Trolley allows for steaming of the filling hose.

Test Flexibility

Although connected to the Trolley the Sartocheck® 4 (plus) can perform all types of standard integrity testing via the auxiliary output thus giving a total test flexibility. It can also be connected to up to four MultiUnits (please see separate data sheet) in order to perform an additional test in parallel.

PLC Connector and Integration

The Sartocheck® 4 (plus) may be triggered by a 24V dry signal from a PLC. The Sartocheck® 4 (plus) printout clearly shows the difference between an integrity test that has been started by an operator from the Sartocheck® 4 (plus) touch screen key-board and via the PLC contact.

The WIT Trolley can thus be integrated into an automated process and deliver a "GO" or a "NO GO" for the following process steps.

Sartorius Stedim Biotech Validation Package

The Sartocheck® 4 (plus) and its Trolley are both delivered with a comprehensive validation package including an IQ & OQ protocol that can be accomplished by qualified Sartorius Stedim Biotech personnel.

Assistance for PQ can also be provided from the Sartorius Stedim Biotech Technical Support team.

Specifications

Technical Specifications

Power requirements	110-230 V AC , 50 60 Hz
Maximum operating pressure	9999 mbar 145 psi
Minimum inlet pressure	4000 mbar 58 psi

Measuring Ranges

Test pressure	100-8000 mbar 1.5-116 psi	
Pressure drop	1–2000 mbar 0.01–29 psi	
System net volume ■ With int. reference vessel ■ With ext. reference vessel	9000 I 100 I	

Order Information

Order number 17005A---L--5301

Measuring Accuracy

Pressure	± 0.1% full scale, ± 9.5 mbar
Pressure drop	± 1 mbar
Volume determination	± 4%
Diffusion	± 5%
Water intrusion	± 5%
Bubble point	± 50 mbar 0.7 psi

Operating Conditions

Ambient temperature	+15 °C to +35 °C	
Rel. humidity	10-80%	
Max distance between SC4 and		
filter housing (horizontal)	100 m	
Max distance between SC4 and		
filter housing (SC4 below)	25 m	
Max distance between SC4 and		
filter housing (SC4 above)	15 m	

Equipment Supplied

- Trolley
- Hose with valve battery for filling
- Steam trap
- Installation and operating instructionsValidation package
- Mains lead (country specific)

Accessories

External pressure transducer*	1ZE0018
Sartocheck® 4 plus*	26288

Optional Version

Extended steaming	version	17005AL550

^{*}To be ordered separately; not part of 17005A---L--5301



- 1: Sartocheck® 4
- 2: Pneumatic & hydraulic compartment
- 3: Electrical compartment
- 4: OP7 screen





Weighing Technology for Laboratories

Definition of a New Class.	330
Premium Microbalance ME36S Highest Precision – Even for the Smallest Sample Quantities	336
Standard Micro-, Semimicro-, Analytical and Precision Balance The New Sartorius CPA: Unrivalled in Its Performance Class	s 337
Standard Analytical and Precision Balances Extend The New Achievers for Your Lab	340
Budget-class Analytical and Precision Balances Talent The Affordable Introduction to Sartorius Weighing Technology	342
Accessories	344
Safety Weighing Cabinet SWC Safe Weighing of Toxic and Powdery Substances	349
Sartorius Density Determination The Optimal Equipment for All Methods	351
Eliminate Static Electricity Quickly and Reliably	352
Sartorius Pipette Calibration Totally Accurate, Efficient and Independent	353
OEM Products	355

Cubis®. Definition of a New Class.











Cubis® was developed for users who expect the best possible performance from a lab balance across the board, but only want to invest in what is necessary. Cubis® is the first lab balance to have an entirely modular design, which means that display and control units, weighing modules, draft shield models, interfaces, etc. can be freely combined.

The technological innovations and features included in this lab balance for the first time ever put the Cubis® far ahead of the current standards for premium lab balances. The user then has the option of configuring their lab balance to suit their own individual requirements. Every Cubis® represents an uncompromising implementation of the individual requirement profile.

Safe and Easy to Use with Q-Guide

The Q-Guide user interface eliminates the need for the user to carry out time-consuming tasks. Q-Guide is also an interactive way of defining and storing a task. After the task has been created, Q-Guide runs smoothly through the application processing. With three control units, Cubis® meets the demands of different operating philosophies and is suitable for all laboratory applications.

MSU - Classic and Universal

- High-resolution, monochrome graphical display
- Keys that feature positive click action and precise activation of functions
- Classic key-operated control with the widest possible range of performance features

MSA - The Ultimate Solution

- Top-of-the-line technology and information design
- Touch screen featuring high-resolution color TFT for brilliant reproduction of text and graphics
- Outstanding ease of use in complex applications

MSE - Weighing Pure and Simple

- Large, high-contrast liquid crystal display
- Easy-to-understand menu guidance with short text prompts
- Clearly structured keys for precise activation of functions

Consistently Precise Leveling with the Automatic Q-Level Function

Cubis® is the first lab balance with the option of automatically checking, performing and documenting its exact leveling. There's no easier way to ensure that a lab balance is set up properly. All Cubis® already have a manual leveling function with user guidance as standard.

More Safety, More Applications

As the premium laboratory balance, the Cubis® with Q-Pan significantly counteracts the loading error caused by off-center loading of the weighing pan.

Practical accessories are also part of the Cubis® application range. For example, Q-Grid has a grid pan for precision balances with readabilities of 10 and 100 mg. This makes unrestricted weighing possible for the first time ever in the laminar flow of safety weighing cabinets, workbenches and laboratory hoods, or with the Q-Grip accessory, a one-size-fits-all holder for bottles, test tubes, reaction containers and filters to help you work ergonomically.

All Cubis® draft shield models offer the user practical and tangible benefits: high mechanical stability, flexibility, an excellent view of the weighing chamber and shielding against external impact factors, such as electrostatic charge through a conductive coating.

Maximum Precision for Even the Smallest of Sample Quantities

The new Cubis® ultramicro and microbalances offer the user the highest level of safety in terms of both result reliability and standard conformity. Short measurement times result in time gained – for every single measurement. In particular, the motorized 100% glass draft shield makes working with minimum sample sizes fast and effortless. An intelligent learning capability allows adaptation to every workflow.

Q-Com for Unlimited Communication

Three fixed (USB, RS-232C, Ethernet [not for MSE]) and three optional interface ports make almost all forms of bidirectional communication possible. Up to four interface ports can be used simultaneously. All data, such as the user's master data or tasks, can also be transferred easily and safely from one Cubis® to another using an SD card (not on the MSE).

Web services offer a new communication platform that allows external software systems to directly show and use information, entry fields, menus and complex operations on the touch screen of the MSA display and control unit. This eliminates the need to install PCs, laptops, or terminals in the area directly around the balance.

It is possible to connect Cubis® to external software systems. Using the balance's default standardized SICS communication protocol, it is also possible to communicate with software from other manufacturers.

Advanced Pharma Compliance for Use in Regulated Areas

Both test equipment monitoring as part of QM systems and the United States Pharmacopeia place very high demands on supervisors and laboratory devices. Cubis® Advanced pharma Compliance makes it possible to integrate Cubis® into processes and provides valuable support during the implementation of individually designed safety concepts.

Balance Monitoring:

- Automatic leveling "Q-Level"
- Fully automatic calibration adjustment with isoCAL
- Linearization
- Reproducibility test reproTEST

Process Monitoring:

- User Password Management
- Action Hierarchy warning and reminder functions for leveling, minimal initial weighing and calibration adjustment
- SQmin Function monitoring minimal weight compliance according to USP
- DKD Measurement Uncertainty display of the absolute or relative measurement uncertainty or process accuracy
- Task Management interactive guidance through the weighing process

Compatibility and Retraceability:

- Cleaning validation flat, untextured surfaces for fast deep cleaning
- Audit-Trail all changes on the device are logged
- Alibi memory for traceable transfer to a PC of weighing data subject to calibration requirements
- GLP certificate models with the MSA control unit have been thoroughly tested and assessed.
- Risk analysis available for certain models with the MSA control unit depending on the method set by the Failure Mode and Effect Analysis (FMEA).













Cubis® Display and Control Units

Select the display and contol unit and enter it in the field market with the icon.

Types	MSA	MSU	MSE
Operation	Touch screen, keys for central basic functions	Keys	Keys
Display	High-resolution color TFT, 5.7" graphic display	High-resolution black white, 5.7" graphic display	Liquid crystal display, black white
Adaptation of the display and control unit	Tiltable display, removable display and control unit	Tiltable display, removable display and control unit	Removable display and control unit
Standard data interfaces	 USB (integrated into weighing module) RS232C accessory interface, 25-pin (integrated into weighing module) Ethernet (integrated into display and control unit) Various data protocols available (can also be connected to software designed for external manufactures) 		 USB (integrated into weighing module) RS232C accessory interface, 25-pin (integrated into weighing module)
SD card reader	Integrated as standard into display and control it	Integrated as standard into display and control it	-
Operation of motorized draft shield (only applies to DA or DI draft shields)	Actuation by side keys or touch- free using IR switch (optional); learning capability	Actuation by side keys or touch- free using IR switch (optional); learning capability	Actuation by keys or touch- free using IR switch (optional); learning capability
Applications	Unit conversion, SQmin function for minimum initial weight according to USP, isoCAL automatic calibration adjustment function, individual identifiers, density determination, statistics, calculations, averaging, formulation, weighing in percent, time-controlled functions, totalizing, DKD measurement uncertainty, second tare memory, counting, checkweighing Alibi memory, audit trail	Unit conversion, SQmin function for minimum initial weight according to USP, isoCAL automatic calibration adjustment function, individual identifiers, density determination, statistics, calculations, averaging, formulation, weighing in percent, time-controlled functions, totalizing, DKD measurement uncertainty, second tare memory, counting, checkweighing Alibi memory, audit trail	Unit conversion, isoCAL automatic calibration adjustment function, density determination (buoyancy method only), calcula tions, averaging, net total formulation, weighing in percent, counting

Cubis® Weighing Modules
Please enter the model name, starting from the left, in the field identified by the icon.

	Readability [mg]	Weighing Capacity [g]	Weighing Pan (W × D) [mm]	Typical Stabilization Time [≤s]	Typical Measure- ment Time [s]		Lin– earity [≤±mg]	Corner Load [mg]* (Test Load [g])	Minimum Initial Weight [g]**
Ultramicro 0.0001 mg	balances								
2.75	0.0001	2.1	Ø20	7	10	0.00025	0.0009	0.0025 (1)	0.001
Microbala 0.001 mg	nces								
6.65	0.001	6.1	Ø30	5	8	0.001	0.004	0.004 (2)	0.002
3.6\$	0.0001 0.002 0.005	1.1 2.1 3.1	Ø30	5	8	0.003 0.004 0.005	0.004	0.005 (2)	0.004
Semimicro 0.01 mg	balances								
225S	0.01	220	85 × 85	2	6	060 g:0.015 60220 g:0.025	0.1	0.15 (100)	0.02
225P	0.01 0.02 0.05	60 120 220	85 × 85	2	6	060 g:0.015 60220 g:0.04	0.15	0.2 (100)	0.02
125P	0.01 0.1	60 120	85 × 85	2	6	060 g:0.015 60120 g:0.06	0.15	0.15 (50)	0.02
Analytical 0.1 mg	Balances								
524S	0.1	520	85 × 85	1	3	0.1	0.4	0.3 (200)	0.12
524P	0.1 0.2 0.5	120 240 520	85 × 85	1	3	0.15 0.2 0.4	0.5	0.4 (200)	0.12
324S	0.1	320	85 × 85	1	3	0.1	0.3	0.3 (200)	0.12
324P	0.1 0.2 0.5	80 160 320	85 × 85	1	3	0.1 0.2 0.4	0.5	0.4 (200)	0.12
224S	0.1	220	85 × 85	1	3	0.07	0.2	0.2 (100)	0.12
124S	0.1	120	85×85	1	3	0.1	0.2	0.2 (50)	0.12

^{*} Position according to OIML R76 ** Typical minimum initial weight according to USP (United States Pharmacopeia), USP31–NF26

Cubis® Weighing Modules

Please enter the model name, starting from the left, in the field identified by the icon.

	Readability [mg]	Weighing Capacity [g]	Weighing Pan (W × D) [mm]	Typical Stabilization Time [≤s]	Typical Measure- ment Time [s]		Lin- earity [≤±mg]	Corner Load [mg]* (Test Load [g])	Minimum Initial Weight [g]**
Precision	Balances								
5203S	1	5,200	140 × 140	1	2	1	5	2 (2,000)	1.5
5203P	1 2 5	1,200 2,400 5,200	140 × 140	1	2	1	5	2 (2,000)	1.5
3203S	1	3,200	140 × 140	1	2	1	5	2 (1,000)	1.5
2203S	1	2,200	140 × 140	1	1.5	1	3	2 (1,000)	1.5
2203P	1 10	1,010 2,200	140 × 140	1	1.5	1 6	5	3 (1,000)	1.5
1203S	1	1,200	140 × 140	1	1.5	0.7	2	2 (500)	1.5
623S	1	620	140 × 140	0.8	1	0.7	2	2 (200)	1.5
623P	1 2 5	150 300 620	140 × 140	0.8	1	1 2 4	5	4 (200)	1.5
323S	1	320	140 × 140	0.8	1	0.7	2	2 (200)	1.5
14202S	10	14,200	206 × 206	1	1.5	10	30	20 (5,000)	15
14202P	10 20 50	3,500 7,000 14,200	206 × 206	1	1.5	10 20 40	50	40 (5,000)	15
10202S	10	10,200	206 × 206	1	1.5	7	20	20 (5,000)	12
8202S	10	8,200	206 × 206	1	1.5	7	20	20 (5,000)	12
6202S	10	6,200	206 × 206	1	1.5	7	20	20 (2,000)	12
6202P	10 20 50	1,500 3,000 6,200	206 × 206	1	1.5	7 20 40	50	50 (2,000)	12
5202S	10	5,200	140 × 140	0.8	1	6	10	10 (2,000)	10
4202S	10	4,200	206 × 206	0.8	1	7	20	30 (2,000)	12
2202S	10	2,200	206 × 206	0.8	1	7	20	20 (1,000)	12
1202S	10	1,200	206 × 206	0.8	1	7	20	20 (500)	12
12201S	100	12,200	206 × 206	0.8	1	50	100	200 (5,000)	100
8201S	100	8,200	206 × 206	0.8	1	50	100	200 (5,000)	100
5201S	100	5,200	206 × 206	0.8	1	50	100	200 (2,000)	100

^{*} Position according to OIML R76 ** Typical minimum initial weight according to USP (United States Pharmacopeia), USP31-NF26

	Cubis ® Leveling Select the type of leveling and enter the identifier " \emptyset " or "1" in the field marked by the icon.
Ø	Cubis® shows the level indicator on the display and provides support for rapid leveling (a standard feature on MSA and MSU display and control units; for MSE units, only symbols are provided as an aid for manual leveling).
1	Fully automatic, motorized Q-Level leveling at the touch of a button (available for all Cubis® weighing modules with a weighing capacity > 6.1 g and $\le 6,200$ g).
Ö	Test Certificates and Permits Select a test certificate permit and enter the identifier in the field marked with the icon.
ØØ	Standard certificate of conformity to specifications
TR	Like $\varnothing\varnothing$, but with a detailed test protocol
CE	Factory-calibrated with European calibration permit (not for models with DF draft shield)
	Cubis® Draft Shields Select a draft shield and enter the corresponding identifier in the field marked with the icon.
DO	No draft shield. Please always enter this identifier for weighing modules with the weighing pan size 206 + 206 mm.
DR	Flat stainless-steel weighing pan draft shield (removable, without glass components) for all precision balances with a readability of 1 mg and weighing module 5202s.
DE	Manual glass draft shield for precision balances with a readability of 1 mg and weighing module 5202S.
DU	Manual analytical balance draft shield with smooth-running, wide-opening doors, unimpeded access to the weighing chamber without interfering braces. For all models with 0.01 mg, 0.1 mg and 1 mg readability and weighing module 5202S.
DA	Automatic, motorized draft shield with learning capability for ergonomic working and individual adaptation to different applications. For all models with 0.01 mg, 0.1 mg and 1 mg readability and weighing module 5202S.
DI	Like the DA draft shield, but with the addition of an integrated ionizer to eliminate the impact of electrostatic charges in samples and containers.
DM	Automatic, motorized, round 100% glass draft shield with learning capability for ultramicrobalances and microbalances with a readability of 0.0001 mg and 0.001 mg (2.7S, 6.6S and 3.6P weighing modules).
DF	Manual draft shield for weighing filters with diameters of up to 50 mm (75 mm and 90 mm optionally) made from stainless steel. Reduction of electrostatic effects to the minimum (not for weighing module 3.6P).
þ	Optional Interface Modules Depending on the balance, it may be possible to select an additional interface module.
IR	RS232 interface, 25-pin
IB	Bluetooth® interface
IP	RS232 interface, 9-pin, incl. PS/2 interface

Premium Microbalance ME36S Highest Precision – Even for the Smallest Sample Quantities



Design 3

The premium microbalances meet the most stringent requirements when it's necessary to achieve measurement results quickly and with exceptional accuracy

The balances also offer maximum support when used as testing equipment in the context of a QM system. This is ensured by performance features such as the

- SQmin function: Display of the permitted minimum initial weight according to the United States Pharmacopeia (can be activated by Sartorius Service)
- Fully automatic calibration and adjustment function (isoCAL)
- ISO GLP-compliant logging
- Input of alphanumeric sample identifiers

Featuring a readability of 1 μ g, the ME36S offers an exceptionally wide weighing range up to a capacity of 31 g and outstanding metrological specifications, making it ideal for highly accurate microweighing and for weighing microquantities into heavy tare containers.

Brilliant Readability

The backlit, high-contrast graphical display ensures excellent readability. Text-based user guidance allows the balance to be configured quickly and confidently "if you need to do more than just weighing".

Flexible

Every ultramicrobalance and microbalance has built-in application programs as standard features, such as air buoyancy correction, differential weighing program, and statistical evaluation.

All balance-generated data can be logged via the standard RS232Cdata interface.

Specifications

Modell	ME36S*
Weighing capacity [g]	31
Readability [µg]	1
Repeatability (±) [μg]	2
Linearity (≤ ±) [μg]	10
Response time (average) [s]	14–18
Weighing pan ∅ [mm]	30
Design	3

^{*} Models SE2, ME5 and ME36S are available in calibrated versions

Standard Micro-, Semimicro-, Analytical and Precision Balances The New Sartorius CPA: Unrivalled in Its Performance Class

As the successor to the Sartorius Competence series, which proves its reliability on a daily basis in practical use, the Sartorius CPA also sets standards for engineering, quality and features. If you want to avoid taking risks when you make the investment in a new balance, the new CPA is the best choice you can make.

Whether your samples are in the microgram range or up to 34 kg, the Sartorius CPA series offers the right instrument for practically every weighing task in the laboratory.

Engineering

All balances in the Sartorius CPA series are equipped with a monolithic weighing system available only from Sartorius. This system is not only extremely precise, but also exceptionally reliable and durable.

And the new Sartorius CPA scores winning points with further technical advantages that ensure continuous operation of the balance with the greatest possible accuracy:

Take the built-in, motorized adjustment weight: Just touch the CAL key, and the balance will automatically perform internal calibration and adjustment – whenever required in your process.

And there's the isoCAL function. When the ambient temperature changes by a specific value or once a defined time interval has elapsed, isoCAL performs internal calibration and adjustment fully automatically. Therefore, the balance ensures that calibration is carried out at regular intervals, and delivers consistently high accuracy.

On top of this, the high-contrast, backlit display is exceptionally easy to read under any room lighting conditions (non-backlit microand semi-microbalances available).

Quality

Not just the housing, but also the entire construction of the new Sartorius CPA with its powerful core, the monolithic weighing system, stand up to the abuse of tough daily use. The same goes for the control keys, the components on a balance that are most frequently used. Even after they have been pressed tens of thousands of times, they will continue to work precisely, just like they did from day one, with positive click action for reliable activation of their respective functions.

Features

The Sartorius CPA has precisely the features you need for fast and professional processing of weighing tasks in everyday laboratory routines. This includes ISO|GLP-compliant documentation. Connected to a Sartorius YDP20-OCE data printer or a computer, the new Sartorius CPA enables you to comply with documentation requirements for use in a quality management system.

The draft shield designs of the balance models featuring readabilities of 2 µg, 0.01 mg, 0.1 mg or 1 mg are also impressive. Both the construction and size are specially adapted to the particular readability, offering tangible assets in actual use:


- Excellent shielding from drafts
- Draft shield doors that glide open smoothly for optimal access to the weighing chamber
- Outstandingly easy-to-clean design.

A bidirectional RS232C data interface provides the ideal basis for communication, for example with a PC.

For advanced applications, such as weighing in percent, net-total formulation, dynamic weighing or animal weighing, mass unit conversion and counting, the CPA offers easy-to-run programs as standard features.











Design 1



Design 2



Design 3



Design 4



Design 5

Specifications

Model	Read- ability [mg]	Weighing Capacity [g]	•	Linearity [≤±mg]	Response Time average [≤ s]	Weighing Pan [mm]	Design
Microbalance	S						
CPA2P	0.001 0.002 0.005	0.5 1 2	0.001 0.002 0.003	0.002 0.004 0.005	10	Ø 20	1
CPA26P	0.002 0.01	5 21	0.004	0.008	10	Ø 50	3
CPA2P-F Filter Balance	0.001 0.002 0.005	0.5 1	0.002 0.003 0.004	0.002 0.004 0.005	10	Ø 20 Ø 125 Filter weigh	2 ning pan
Semimicrobala	ance						
CPA225D	0.01 0.01	40 100 220	0,02 0,05 0.1	0.03 0,1 0.2	6 3	Ø 80*	4
Analycal Balar	nces						
CPA324S	0.1	320	0.2	0.3	3	Ø 80*	5
CPA224S	0.1	220	0.1	0.2	2	Ø 80*	5
CPA124S	0.1	120	0.1	0.2	2	Ø 80*	5
CPA64	0.1	64	0.1	0.2	2	Ø 80*	5

^{*} Triangular weighing pan shape. \emptyset = Diameter of the inner circle.

Specifications

Model	Read- ability [mg]	Weighing Capacity [g]	Repeat- ability [≤ ± mg]	Linearity [≤±mg]	Response Time average [≤ s]	Weighing Pan [mm]	Design
Precision Balan	ices						
CPA1003S**	0.001	1,000	0.001	0.002	2	Ø 110*	6
CPA623S	0.001	620	0.001	0.002	1.5	Ø 110*	7
CPA1003P**	0.001 0.01	500 1,000	0.001 0.01	0.002 0.02	2	Ø 110*	6
CPA423S	0.001	420	0.001	0.002	1.5	Ø 110*	7
CPA323S	0.001	320	0.001	0.002	1.5	Ø 110*	7
CPA223S	0.001	220	0.001	0.002	1.5	Ø 110*	7
CPA6202S	0.01	6,200	0.01	0.02	1.5	190 × 204	8
CPA5202S-DS**	0.01	5,200	0.01	0.02	1.5	Ø 130	9
CPA4202S	0.01	4,200	0.01	0.02	1.5	190 × 204	8
CPA3202S	0.01	3,200	0.01	0.02	1.5	190 × 204	8
CPA2202S	0.01	2,200	0.01	0.02	1.5	190 × 204	8
CPA2202S-DS**	0.01	2,200	0.01	0.02	1.5	Ø 130	9
CPA6202P	0.01 0.02 0.05	1,500 3,000 6,200	0.01 0.01 0.03	0.02 0.02 0.05	1.5	190 × 204	8
CPA34001S	0.1	34,000	0.1	0.2	2	400 × 300	10
CPA16001S	0.1	16,000	0.1	0.2	2	400 × 300	10
CPA12001S	0.1	12,000	0.1	0.2	2	400 × 300	10
CPA10001	0.1	10,000	0.1	0.2	1	190 × 204	8
CPA8201	0.1	8,200	0.1	0.2	1	190 × 204	8
CPA34001P	0.1 0.2 0.5	8,000 16,000 34,000	0.1 0.2 0.5	0.3 0.3 0.3	2	400 × 300	10
CPA5201	0.1	5,200	0.1	0.2	1	190 × 204	8
CPA34000	1	34,000	0.5	1	1.5	400 × 300	10



All models are available in calibrated versions (excluding CPA2P, CPA2P-F, CPA2202S-DS, CPA5202S-DS, CPA1003P). Accessories available on request.



Design 6



Design 7



Design 8



Design 9



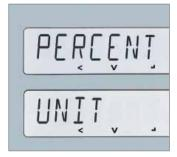
Design 10

Standard Analytical and Precision Balances Extend The New Achievers for Your Lab











On paper, many lab balances look the same. But in the real world, there's more to a lab balance than just its technical specifications.

The new Sartorius Extend series was specially designed for effective and reliable weighing in daily lab routines. This is where more powerful technology and application-oriented operation and features make all the difference.

Winning Technology

More versatility in high-resolution applications: 1 mg to 620 g and 10 mg to 6200 g. High-end technology made standard.

The monolithic weighing system, only available from Sartorius worldwide, offers unique prerequisites for permanently high measurement accuracy and reliability.

The latest powerful microprocessor technology ensures shorter response times for faster results. In an Extend balance with 1 mg readability, the typical response time is just 1 to 1.2 seconds. Reliable weighing results are achieved all the time – even under less than ideal ambient conditions, thanks to the Extend's highly sophisticated digital compensation algorithms.

Ease of Use

When you need to get a heavy workload of repetitive applications done fast and reliably, day in and day out, the last thing you need is a lab balance so complicated that it causes operating errors and wastes your valuable time as a result. This is not the case with the Sartorius Extend. A simple, easy-to-understand control panel, key function assignments and the easy-to-read display are ideal for efficient weighing in your lab.

User-friendly operation: short, plain-English text prompts and cursor keys for navigation make it simple for you to configure the balance to meet your individual requirements.

The backlit display with its 15-mm digits means the results of measurement are plain to see, under any lighting conditions.

The level indicator is positioned conveniently right next to the display – so that checking whether the balance is level becomes "second nature" to the operator.

The Range of Features

Add up all features of the new Sartorius Extend, and you'll find all the advantages that only a genuine Sartorius lab balance can offer: features that pay for themselves, time and again.

A built-in, motorized calibration weight is standard in all analytical balances. Applied at a touch of a button, it ensures the highest weighing accuracy. The precision balances, depending on requirements, are available in two versions – with internal calibration (-CW) or external calibration.

Whenever you need ISO|GLP-compliant documentation of raw data or calibration| adjustment data, the Sartorius Extend balance provides it at the touch of a key (in combination with the optional YDP20-OCE data printer).

The easy-to-clean draft shield chamber on the analytical balances provides optimal lighting conditions inside, thanks to its nearly frameless all-glass design.

The following additional built-in application programs come as standard:

Weighing in percent, net-total-formulation, calculation (multiplication|division), dynamic weighing animal weighing, mass unit conversion, and counting.

The bidirectional RS232C data interface is another standard feature. Alternatively, Sartorius can provide an adapter cable for connection to a USB port.

Specifications

Model	Read- ability [mg]	Weighing Capacity [g]	Repeat- ability [≤ ± mg]	Linearity [≤±mg]	Response Time average [≤ s]	Weighing Pan [mm]	Design
Analytical Bala	nces						
ED224S	0.1	220	0.1	0.2	2.5	Ø 90	1
ED124S	0.1	120	0.1	0.2	2.5	Ø 90	1



Design 1

	_	-	
4		1	
		mon .	5

Design 2



Design 3



Design 4

Precision Balances

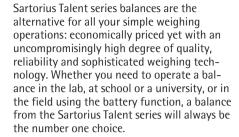
Precision Bala	nces					
ED623S-CW	0.001	620	0.001	0.002	1	Ø 115 2
ED623S*	0.001	620	0.001	0.002	1	Ø 115 2
ED423S-CW	0.001	420	0.001	0.002	1	Ø 115 2
ED423S*	0.001	420	0.001	0.002	1	Ø 115 2
ED323S-CW	0.001	320	0.001	0.002	1	Ø 115 2
ED323S*	0.001	320	0.001	0.002	1	Ø 115 2
ED153-CW	0.001	150	0.001	0.002	1.3	Ø 115 2
ED153*	0.001	150	0.001	0.002	1.3	Ø 115 2
ED6202S-CW	0.01	6,200	0.01	0.02	1.1	180 × 180 4
ED6202S*	0.01	6,200	0.01	0.02	1.1	180 × 180 4
ED4202S-CW	0.01	4,200	0.01	0.02	1.1	180 × 180 4
ED4202S*	0.01	4,200	0.01	0.02	1.1	180 × 180 4
ED3202S-CW	0.01	3,200	0.01	0.02	1.1	180 × 180 4
ED3202S*	0.01	3,200	0.01	0.02	1.1	180 × 180 4
ED2202S-CW	0.01	2,200	0.01	0.02	1.1	180 × 180 4
ED2202S*	0.01	2,200	0.01	0.02	1.1	180 × 180 4
ED822-CW**	0.01	820	0.01	0.02	1	Ø 150 3
ED822*	0.01	820	0.01	0.02	1	Ø 150 3
ED8201-CW	0.1	8,200	0.1	0.1	1	180 × 180 4
ED8201*	0.1	8,200	0.1	0.1	1	180 × 180 4
ED5201-CW	0.1	5,200	0.1	0.1	1	180 × 180 4
ED5201*	0.1	5,200	0.1	0.1	1	180 × 180 4
ED2201-CW	0.1	2,200	0.1	0.1	1	180 × 180 4
ED2201*	0.1	2,200	0.1	0.1	1	180 × 180 4

All models, except those marked with *, are devices available in calibrated versions.

^{**} Weighing pan size for calibrated versions: 180 \times 180 mm.

Budget-class Analytical and Precision Balances Talent The Affordable Introduction to Sartorius Weighing Technology





Built-in Application Software

Talent series balances offer various application programs as standard features to make routine work easy: weighing in percent, net-total formulation, weigh averaging dynamic weighing, counting and mass unit conversion.



19 Models - One Design

The right weighing capacity for every application and every budget? No problem with the Talent series. It offers you 3 analytical balances with weighing capacities of 60 g, 120 g and 210 g, respectively, and a total of 16 precision balances – ranging from the top-of-the-line model with a 3,100-g weighing capacity and 0.01-g readability to the high-capacity model featuring a 12-kg capacity.

RS232C Data Interface

Each model comes standard with a bidirectional RS232C data interface. This means no extra cost if you need to log the balance-generated results on an optional printer or connect a remote display for use in the educational sector.



When it comes to strictly weighing, ease of use is the top priority. The balances in the new series prove to be particularly talented in this area: Just set it up, switch it on, and start weighing. It couldn't be any easier.



Dependable and Accurate

Permanent reliability and weighing certainty are ensured by the innovative weighing system technology, and the robust construction of the balance housing.



Portability is Standard

Many of the Talent series balances are also battery-operable, providing an alternative to line current operation. The built-in "power-saver" feature extends the service life of the battery. This function will automatically shut off the balance if a key has not been pressed after 2 minutes. An added benefit of this portable application: the balance is compact and lightweight.

Specifications

* With analytical balance draft shield

Model Analytical Bala	Read- ability [mg]	Weighing Capacity [g]	Repeat- ability [≤ ± mg]	Linearity [≤±mg]	Response Time average [≤ s]	Weighing Pan [mm]	Design
TE214S	0.1	210	0.0001	0.0002	3	Ø 90	1
TE124S	0.1	120	0.0001	0.0002	3	Ø 90	1
TE64	0.1	60	0.0001	0.0002	3	Ø 90	1
Precision Bala	nces						
TE313S	0.001	310	0.001	0.002	2.5	Ø 100	2



Design 1



Design 2



Design 3



Design 4

Precision Bala	inces						
TE313S	0.001	310	0.001	0.002	2.5	Ø 100	2
TE313S-DS*	0.001	310	0.001	0.002	2.5	Ø 100	1
TE153S	0.001	150	0.0015	0.003	2.5	Ø 100	2
TE153S-DS*	0.001	150	0.0015	0.003	2.5	Ø 100	1
TE3102S	0.01	3,100	0.01	0.02	2.5	174 × 143	4
TE1502S	0.01	1,500	0.015	0.03	2.5	174 × 143	4
TE612	0.01	610	0.01	0.02	2	Ø 116	3
TE412	0.01	410	0.01	0.02	2	Ø 116	3
TE212	0.01	210	0.01	0.02	2	Ø 116	3
TE6101	0.1	6,100	0.1	0.2	2	174 × 143	4
TE4101	0.1	4,100	0.1	0.2	2	174 × 143	4
TE2101	0.1	2,100	0.1	0.2	1.5	174 × 143	4
TE601	0.1	610	0.1	0.2	1.5	174 ×143	4
TE12000	1	12,000	1	2	1.5	174 × 143	4
TE6100	1	6,100	1	2	1.5	174 × 143	4
TE4100	1	4,100	1	2	1.5	174 × 143	4

Accessories

Cubis® Optional Accessories

Printers	hne	Comm	unication
111111111111111111111111111111111111111	allu	CUIIIIII	unication

Trincers and Communication	
Verifiable Data Printer for connection to RS-232, 25-pin accessory interface	YDP10-0CE
Verifiable Data Printer with Bluetooth® data transfermission (with YD001MS-B or option IB)	YDP10BT-0CE
Color Ribbon for YDP10-0CE and YDP10BT-OCE	6906918
Paper Rolls for printer YDP10-0CE; 5 rolls 50 m each	6906937
Bluetooth® Data Interface, for wireless connection of data printer YDP10BT	YD001MS-B
RS232C Data Interface, 9-pin including PS/2 for connecting a PC or keyboard	YD001MS-P
RS232C Data Interface, 25-pin for connection of Cubis® accessories	YD001MS-R
Display Cable 3 m for Cubis® MSA and MSU models, for separate setup of display and weighing unit (Installation by Sartorius Service or in factory [order VF4016])	YCC01-MSD3
Display Cable 3 m for Cubis® MSE models, for separate setup of display and weighing unit (Installation by Sartorius Service or ex works [order VF4016])	YCC01-MSED3
Cable 3 m between weighing module and electronics module for Cubis® models with 0.01 mg 0.001 mg 0.0001 mg readability	YCC01-MSM3
Installation Display Cable 3 m for Cubis® models, for separate setup of display and weighing unit	VF4016
RS232C Connection Cable to connect PC with 9-pin COM interface, length 1.5 m	7357314
SartoCollect Software for data communication between balance and PC	YSC02
Sartorius OPC Server for connecting all Sartorius Cubis® balances Requires 32-bit Microsoft Windows 2000 or XP with current service packs. (free download of a 30-day trial version from the Sartorius website) ■ Initial license ■ Each additional license within an order Displays and Input Output Elements	62890PC 62890PC-L
MSA Control Unit with color TFT graphic display and touch screen YAC01MSA	
MSE Display Unit with backlit LC display and tactile keys YAC01MSE	
MSU Control Unit with backlit b w graphic display and tactile navigation keys	YAC01MSU
Barcode Reader with connection cable, 120 mm reading range	YBR03PS2
Foot Switch for printing, taring, or using function keys, selection via menu, incl. T connector	YFS01
Infrared Sensor for touch-free activation of functions (e.g., draft shield control)	YHS01MS
Hand Switch for printing, taring, or using function keys, selection via menu, incl. T connector	YHS02
Foot Switch for the draft shield OPEN CLOSED functions (only in combination with DA and DI draft shield), taring and printing	YPE01RC
Additional Display, LCD, figure size 13 mm, backlit	YRD03Z
3-segment Control Display, red – green – red, for plus minus measurements, incl. T connector	YRD11Z

Arbette Calibration Kit (hardware) for microbalance weighing modules 6.65 and 3.6P VF988 VF988 VF988 VF988 VF988 VF988 VF96tet Tracker pipette calibration software. Software and user manual in English only. YCP04-PT VCP04-PT VCP04-VTK VCP04-V	Pipette Calibration Kit (hardware) for models with 0.1 mg and 0.01 mg readability	YCP04MS
Consists of moisture trap and all required adapters Pipette Tracker pipette calibration software. Software and user manual in English only. YCP04-PT Pipette Tracker Pro pipette calibration software, for use in regulated areas, tectworkable and validatable, according to the 21 CFR Part 11 regulations. Fortware and user manual in English only. Pocumentation Basis for validation (IIQ, OQ) of Pipette Tracker PRO version. WCP04-VTK Wild documents are in English only. WP01MS WW101MS WW101MS WW101MS WW101MS WW101MS WW101MS WW101MS WF2662 Weighing Pan Ø 75 mm, for ultramicrobalance or microbalance models Weighing modules 6.65, 2.75; only together with DF draft shield) Weighing Modules 6.65, 2.75; only together with DF draft shield) Wild boundation Blower to eliminate electrostatic charges on sample containers and samples W1801-ODR Watate-Pen Ionization Probe for discharging electrostatically charged samples and filters W2F01MS Density Determination Kit for solids and liquids for weighing modules with a readability of 1 mg YDK02MS Density Determination Kit for solids and liquids for weighing modules with a readability of 1 mg YDK02MS Density Determination Kit for solids and liquids for weighing modules with a readability of 1 mg YDK02MS Density Determination Kit for solids and liquids for weighing modules with a readability of 1 mg YDK02MS Density Determination Kit for solids and liquids for weighing modules with a readability of 1 mg YW02MS Density Determination Kit for solids and liquids for weighing modules with a readability of 1 mg YW02MS Density Determination Kit for solids and liquids for weighing modules with a readability of 1 mg YW02MS Density Determination Kit for solids and liquids for weighing modules with a readability of 1 mg YW103MS Weighing Table made from synthetic stone, with vibration dampening WW103 Weighing Table made from wood with synthetic stone for precise, reliable measurements Weighing Scoop made from chrome nickel steel , 90 × 32 × 8 mm 641214	Consists of moisture trap and all required adapters	
Pipette Tracker Pro pipette calibration software, for use in regulated areas, intervorkable and validatable, according to the 21 CFR Part 11 regulations. Software and user manual in English only. Procumentation Basis for validation (IQ, QQ) of Pipette Tracker PRO version. Procumentation Basis for validation (IQ, QQ) of Pipette Tracker PRO version. Procumentation Basis for validation (IQ, QQ) of Pipette Tracker PRO version. Procumentation Basis for validation (IQ, QQ) of Pipette Tracker PRO version. Procumentation Basis for validation (IQ, QQ) of Pipette Tracker PRO version. Procumentation Basis for validation (IQ, QQ) of Pipette Tracker PRO version. Procumentation Basis for validation (IQ, QQ) of Pipette Tracker PRO version. Procumentation Basis for validation (IQ, QQ) of Pipette Tracker PRO version. Procumentation Basis for validation (IQ, QQ) of Pipette Tracker PRO version. Procumentation Basis for validation (IQ, QQ) of Pipette Tracker PRO version. Procumentation Basis for validation (IQ, QQ) of Pipette Tracker PRO version. Procumentation Basis for validation Procumentation Intermited Procumentation Procumentatio	Pipette Calibration Kit (hardware) for microbalance weighing modules 6.6S and 3.6P Consists of moisture trap and all required adapters	VF988
interworkable and validatable, according to the 21 CFR Part 11 regulations. inforware and user manual in English only. NCP04-VTK NI documentation Basis for validation (IQ, QQ) of Pipette Tracker PRO version. NI documents are in English only. In the Weighing and Antistatic Accessories Notistatic Weighing Pan, diameter 130 mm, for weighing modules ith a readability of 0.1 mg or 0.01 mg ilter Weighing Pan Ø 75 mm, for ultramicrobalance or microbalance models weighing modules 6.65, 2.75; only together with DF draft shield) ilter Weighing Pan Ø 90 mm, for ultramicrobalance or microbalance models weighing modules 6.65, 2.75; only together with DF draft shield) initer Weighing Pan Ø 90 mm, for ultramicrobalance or microbalance models weighing modules 6.65, 2.75; only together with DF draft shield) initer Weighing Pan Ø 90 mm, for ultramicrobalance or microbalance models weighing modules 6.65, 2.75; only together with DF draft shield) initer Weighing Pan Ø 90 mm, for ultramicrobalance or microbalance models weighing modules 6.65, 2.75; only together with DF draft shield) initer Weighing Pan Ø 90 mm, for ultramicrobalance or microbalance models weighing modules 6.65, 2.75; only together with DF draft shield) initer Weighing Holder for eliminate electrostatic charges on sample containers and samples YIB01-0DR iter-Pen Ionization Probe for discharging electrostatically charged samples and filters YSTP01 special Applications Density Determination Kit for solids and liquids for weighing modules with a readability < 1 mg YDK01MS Density Determination Kit for solids and liquids for weighing modules with a readability of 1 mg YDK02MS Density Determination Kit for solids and liquids for weighing modules with a readability of 1 mg YDK02MS Density Determination Kit for solids and liquids for weighing modules with a readability of 1 mg YDK02MS Density Determination Kit for solids and liquids for weighing modules with a readability of 1 mg YDK03MS aboratory hoods, safety weighing eabinets or work	Pipette Tracker pipette calibration software. Software and user manual in English only.	YCP04-PT
All documents are in English only. Filter Weighing and Antistatic Accessories Antistatic Weighing Pan, diameter 130 mm, for weighing modules with a readability of 0.1 mg or 0.01 mg Filter Weighing Pan Ø 75 mm, for ultramicrobalance or microbalance models weighing modules 6.6S, 2.7S; only together with DF draft shield) Filter Weighing Pan Ø 90 mm, for ultramicrobalance or microbalance models weighing modules 6.6S, 2.7S; only together with DF draft shield) Filter Weighing Pan Ø 90 mm, for ultramicrobalance or microbalance models weighing modules 6.6S, 2.7S; only together with DF draft shield) Filter Weighing Pan Ø 90 mm, for ultramicrobalance or microbalance models weighing modules 6.6S, 2.7S; only together with DF draft shield) Filter Weighing Pan Ø 90 mm, for ultramicrobalance or microbalance models weighing modules 6.6S, 2.7S; only together with DF draft shield) Filter Weighing Blower to eliminate electrostatic charges on sample containers and samples Filter Weighing Pan Ø 90 mm, for ultramicrobalance models weighing Debe for discharging electrostatically charged samples and filters Filter Weighing Pan For discharging electrostatically charged samples and filters Filter Weighing Neighing pan for Solids and liquids for weighing modules with a readability < 1 mg Filter Weighing For Weighing electrostatically charged samples and filters Filter Weighing For Weighing pan for Cubis® models with 0.1 and 0.1 mg readability Filter Weighing For Solids and liquids for weighing to 10 mg or 100 mg for weighing in aboratory hoods, safety weighing eabinets or workbenches (reduced wind attack surface of the weighing pan; replaces the standard weighing pan) Filter Weighing Table made from synthetic stone, with vibration dampening Filter Weighing Table made from wood with synthetic stone for precise, reliable measurements Filter Weighing Scoop made from chrome nickel steel , 90 × 32 × 8 mm Filter Weighing Scoop made from chrome nickel steel , 90 × 32 × 8 mm	Pipette Tracker Pro pipette calibration software, for use in regulated areas, networkable and validatable, according to the 21 CFR Part 11 regulations. Software and user manual in English only.	YCP04-PTPro
Antistatic Weighing Pan, diameter 130 mm, for weighing modules with a readability of 0.1 mg or 0.01 mg Filter Weighing Pan Ø 75 mm, for ultramicrobalance or microbalance models weighing modules 6.6S, 2.7S; only together with DF draft shield) Filter Weighing Pan Ø 90 mm, for ultramicrobalance or microbalance models weighing modules 6.6S, 2.7S; only together with DF draft shield) Filter Weighing Pan Ø 90 mm, for ultramicrobalance or microbalance models weighing modules 6.6S, 2.7S; only together with DF draft shield) Filter Weighing Pan Ø 90 mm, for ultramicrobalance or microbalance models weighing modules 6.6S, 2.7S; only together with DF draft shield) Filter Weighing Pan Ø 90 mm, for ultramicrobalance or microbalance models with a Density Determinate electrostatic charges on sample containers and samples Filter Weighing Pan For discharging electrostatically charged samples and filters Filter Pen Ionization Probe for discharging electrostatically charged samples and filters Filter Pen Ionization Probe for discharging electrostatically charged samples and filters Filter Pen Ionization Probe for discharging electrostatically charged samples and filters Filter Pen Ionization Probe for discharging electrostatically charged samples and filters Filter Pen Ionization Probe for discharging electrostatically charged samples and filters Filter Pen Ionization Probe for discharging electrostatically charged samples and filters Filter Pen Ionization Probe for discharging electrostatically charged samples and filters Filter Pen Ionization Probe for discharging electrostatically charged samples and filters Filter Pen Ionization Probe for discharging electrostatically charged samples and filters Filter Pen Ionization Probe for discharging electrostatically charged samples and filters Filter Pen Ionization Probe for discharging electrostatically charged samples and filters Filter Pen Ionization Probe for discharging electrostatically charged samples and filters Filter Pen Ionization Probe for discharging electr	Documentation Basis for validation (IQ, OQ) of Pipette Tracker PRO version. All documents are in English only.	YCP04-VTK
with a readability of 0.1 mg or 0.01 mg Filter Weighing Pan Ø 75 mm, for ultramicrobalance or microbalance models weighing modules 6.65, 2.75; only together with DF draft shield) Filter Weighing Pan Ø 90 mm, for ultramicrobalance or microbalance models weighing modules 6.65, 2.75; only together with DF draft shield) weighing modules 6.65, 2.75; only together with DF draft shield) policy or	Filter Weighing and Antistatic Accessories	
weighing modules 6.6S, 2.7S; only together with DF draft shield) #### Weighing Pan ∅ 90 mm, for ultramicrobalance or microbalance models #### weighing modules 6.6S, 2.7S; only together with DF draft shield) #### Onization Blower to eliminate electrostatic charges on sample containers and samples ##### WiB01-0DR ##### STP01 #### STP01 ##### STP01 ##### STP01 ##### STP01 ###################################	Antistatic Weighing Pan, diameter 130 mm, for weighing modules with a readability of 0.1 mg or 0.01 mg	YWP01MS
weighing modules 6.6S, 2.7S; only together with DF draft shield) onization Blower to eliminate electrostatic charges on sample containers and samples Stat-Pen Ionization Probe for discharging electrostatically charged samples and filters YSTP01 Special Applications Density Determination Kit for solids and liquids for weighing modules with a readability < 1 mg YDK01MS Density Determination Kit for solids and liquids for weighing modules with a readability of 1 mg YDK02MS Density Determination Kit for solids and liquids for weighing modules with a readability of 1 mg YDK02MS Density Determination Kit for solids and liquids for weighing modules with a readability of 1 mg YDK02MS Density Determination Kit for solids and liquids for weighing modules with a readability of 1 mg YDK02MS Density Determination Kit for solids and liquids for weighing modules with a readability of 10 mg or 100 mg for weighing in aboratory hoods, safety weighing cabinets or workbenches (reduced wind attack surface of the weighing pan; replaces the standard weighing pan) Weighing Table Weighing Table made from synthetic stone, with vibration dampening YWT03 Weighing Table made from wood with synthetic stone for precise, reliable measurements Weighing Accessories Weighing Scoop made from chrome nickel steel , 90 × 32 × 8 mm 641214	Filter Weighing Pan ∅ 75 mm, for ultramicrobalance or microbalance models (weighing modules 6.6S, 2.7S; only together with DF draft shield)	VF2562
Special Applications Density Determination Kit for solids and liquids for weighing modules with a readability < 1 mg Polymorary Determination Kit for solids and liquids for weighing modules with a readability of 1 mg Polymorary Determination Kit for solids and liquids for weighing modules with a readability of 1 mg Polymorary Determination Kit for solids and liquids for weighing modules with a readability of 1 mg Polymorary Determination Kit for solids and liquids for weighing modules with a readability of 1 mg Polymorary Determination Kit for solids and liquids for weighing modules with a readability of 1 mg Polymorary Determination Kit for solids and liquids for weighing modules with a readability of 10 mg for meighing to 1 mg Polymorary Determination Kit for solids and liquids for weighing modules with a readability of 10 mg for meighing in government of 100 mg for weighing in aboratory hoods, safety weighing cabinets or workbenches (reduced wind attack surface of the weighing pan; replaces the standard weighing pan) Weighing Tables Weighing Table made from synthetic stone, with vibration dampening Wall console Weighing Table made from wood with synthetic stone for precise, reliable measurements Weighing Accessories Weighing Scoop made from chrome nickel steel , 90 × 32 × 8 mm 641214	Filter Weighing Pan \varnothing 90 mm, for ultramicrobalance or microbalance models (weighing modules 6.6S, 2.7S; only together with DF draft shield)	VF2880
Density Determination Kit for solids and liquids for weighing modules with a readability < 1 mg YDK01MS Density Determination Kit for solids and liquids for weighing modules with a readability of 1 mg YDK02MS Density Determination Kit for solids and liquids for weighing modules with a readability of 1 mg YDK02MS Degrip, flexible holder for weigh-in containers and filters up to 120 mm diameter YFH01MS Teplaces the original weighing pan, for Cubis® models with 0.01 and 0.1 mg readability) DeGrid grid weighing pan for Cubis® models with a readability of 10 mg or 100 mg for weighing in aboratory hoods, safety weighing cabinets or workbenches (reduced wind attack surface of the weighing pan; replaces the standard weighing pan) Weighing Tables Weighing Table made from synthetic stone, with vibration dampening YWT03 Wall console YWT04 Weighing Table made from wood with synthetic stone for precise, reliable measurements YWT09 Weighing Accessories Weighing Scoop made from chrome nickel steel , 90 × 32 × 8 mm 641214	lonization Blower to eliminate electrostatic charges on sample containers and samples	YIB01-0DR
Pensity Determination Kit for solids and liquids for weighing modules with a readability < 1 mg YDK01MS Pensity Determination Kit for solids and liquids for weighing modules with a readability of 1 mg YDK02MS Persity Determination Kit for solids and liquids for weighing modules with a readability of 1 mg YDK02MS Persity Determination Kit for solids and liquids for weighing modules with a readability of 1 mg YDK02MS Persity Determination Kit for solids and liquids for weighing modules with a readability of 1 mg YEH01MS Persity Determination Kit for solids and liquids for weighing modules with a readability of 1 mg YEH01MS Persity Determination Kit for solids and liquids for weighing modules with a readability of 1 mg YEH01MS Persity Determination Kit for solids and liquids for weighing modules with a readability of 1 mg YEH01MS Persity Determination Kit for solids and liquids for weighing modules with a readability of 1 mg YEH01MS Persity Determination Kit for solids and liquids for weighing modules with a readability of 1 mg YEH01MS Persity Determination Kit for solids and liquids for weighing modules with a readability of 1 mg YEH01MS Persity Determination Kit for solids and liquids for weighing modules with a readability of 1 mg YEH01MS PERSITY Determination Kit for solids and liquids for weighing modules with a readability of 10 mg YEH01MS YEH01MS YWP03MS Persity Determination Kit for solids and liquids for weighing modules with a readability of 10 mg YWP03MS Persity Determination Kit for solids and liquids for weighing modules with a readability of 10 mg YWP03MS Persity Determination Kit for solids and liquids for weighing modules with a readability of 10 mg YWP03MS Persity Determination Kit for solids and liquids for weighing park for liquids and liquids for weighing park for liquids for liquids for weighing park for liquids for weighing park for liquids	Stat-Pen Ionization Probe for discharging electrostatically charged samples and filters	YSTP01
Density Determination Kit for solids and liquids for weighing modules with a readability of 1 mg YDK02MS D-Grip, flexible holder for weigh-in containers and filters up to 120 mm diameter replaces the original weighing pan, for Cubis® models with 0.01 and 0.1 mg readability) D-Grid grid weighing pan for Cubis® models with a readability of 10 mg or 100 mg for weighing in aboratory hoods, safety weighing cabinets or workbenches (reduced wind attack surface of the veighing pan; replaces the standard weighing pan) Weighing Tables Weighing Table made from synthetic stone, with vibration dampening YWT03 VWT04 Weighing Table made from wood with synthetic stone for precise, reliable measurements YWT09 Weighing Accessories Weighing Scoop made from chrome nickel steel , 90 × 32 × 8 mm 641214	Special Applications	
A-Grip, flexible holder for weigh-in containers and filters up to 120 mm diameter replaces the original weighing pan, for Cubis® models with 0.01 and 0.1 mg readability) A-Grid grid weighing pan for Cubis® models with a readability of 10 mg or 100 mg for weighing in aboratory hoods, safety weighing cabinets or workbenches (reduced wind attack surface of the veighing pan; replaces the standard weighing pan) Weighing Tables Weighing Table made from synthetic stone, with vibration dampening YWT03 YWT04 Weighing Table made from wood with synthetic stone for precise, reliable measurements YWT09 Weighing Accessories Weighing Scoop made from chrome nickel steel , 90 × 32 × 8 mm 641214	Density Determination Kit for solids and liquids for weighing modules with a readability < 1 mg	YDK01MS
replaces the original weighing pan, for Cubis® models with 0.01 and 0.1 mg readability) D-Grid grid weighing pan for Cubis® models with a readability of 10 mg or 100 mg for weighing in aboratory hoods, safety weighing cabinets or workbenches (reduced wind attack surface of the veighing pan; replaces the standard weighing pan) Neighing Tables Neighing Table made from synthetic stone, with vibration dampening YWT03 YWT04 Neighing Table made from wood with synthetic stone for precise, reliable measurements YWT09 Neighing Accessories Neighing Scoop made from chrome nickel steel , 90 × 32 × 8 mm 641214	Density Determination Kit for solids and liquids for weighing modules with a readability of 1 mg	YDK02MS
Aboratory hoods, safety weighing cabinets or workbenches (reduced wind attack surface of the veighing pan; replaces the standard weighing pan) Weighing Tables Weighing Table made from synthetic stone, with vibration dampening YWT03 Vall console Weighing Table made from wood with synthetic stone for precise, reliable measurements YWT09 Weighing Accessories Weighing Scoop made from chrome nickel steel , 90 × 32 × 8 mm 641214	Q-Grip, flexible holder for weigh-in containers and filters up to 120 mm diameter (replaces the original weighing pan, for Cubis [®] models with 0.01 and 0.1 mg readability)	YFH01MS
Veighing Table made from synthetic stone, with vibration dampening YWT03 Vall console YWT04 Veighing Table made from wood with synthetic stone for precise, reliable measurements YWT09 Veighing Accessories Veighing Scoop made from chrome nickel steel , 90 × 32 × 8 mm 641214	Q-Grid grid weighing pan for Cubis® models with a readability of 10 mg or 100 mg for weighing in laboratory hoods, safety weighing cabinets or workbenches (reduced wind attack surface of the weighing pan; replaces the standard weighing pan)	YWP03MS
Vall console YWT04 Veighing Table made from wood with synthetic stone for precise, reliable measurements YWT09 Veighing Accessories Veighing Scoop made from chrome nickel steel , 90 × 32 × 8 mm 641214	Weighing Tables	
Veighing Table made from wood with synthetic stone for precise, reliable measurements YWT09 Veighing Accessories Veighing Scoop made from chrome nickel steel , 90 × 32 × 8 mm 641214	Weighing Table made from synthetic stone, with vibration dampening	YWT03
Veighing Accessories Veighing Scoop made from chrome nickel steel , 90 × 32 × 8 mm 641214	Wall console	YWT04
Neighing Scoop made from chrome nickel steel, $90 \times 32 \times 8 \text{ mm}$ 641214	Weighing Table made from wood with synthetic stone for precise, reliable measurements	YWT09
	Weighing Accessories	
Aluminum Weighing Scoop, 4.5 mg (250 pieces) for ultramicrobalance and microbalance models 6565-250	Weighing Scoop made from chrome nickel steel , $90 \times 32 \times 8$ mm	641214
	Aluminum Weighing Scoop, 4.5 mg (250 pieces) for ultramicrobalance and microbalance models	6565-250

The brand name and logo for Bluetooth® wireless technology are are the property of Bluetooth SIG Inc. The use of this brand name and trademark by Sartorius AG is under license. Other brand names and trademarks are the property of their respective

Aluminum Weighing Scoop, 52 mg (50 pieces) for ultramicrobalance and microbalance models

Support Arm for 10/100 mg precision weighing modules for raising the control units MSE, MSU, MSA

6566-50

YDH01MS









Accessories for all ME, SE, CPA, ED and TE Models

Accessories for all fvie, Se, CrA, ED and TE fviouels	
Data Printer, calibratable, with date, time, statistics	YDP20-0CE
Paper Rolls for printer YDP20-0CE; 5 × 40 m rolls	6906937
Color Ribbon for YDP20-0CE	6906918
Adhesive Labels on normal paper for YDP20-0CE (20 m continuous roll)	69Y03247
SartoCollect, data transfer and integration on computer	4SC02
Weighing Table for precise, reliable weighings	YWT09
Weighing Table made from synthetic stone, with vibration dampening	YWT03
Wall Console	YWT04
Additional Display LCD, figure size 13 mm, reflective	YRD03Z
Hand Switch, inc. T-connector	YHS02
Foot Switch, inc. T-connector	YFS01
Ionization Blower for electrostatically charged samples [220 V]	YIB01-0DR
Ionization Blower for electrostatically charged samples [110 V]	YIB01-0UR
Ionization Probe Stat-Pen	
for discharging electrostatically charged samples	YSTP01
T-connector for connection of 2 peripheral devices	YTC01
RS232C USB Connection Cable, for connection to a PC via USB interface; length 1.5 m	YCC01-USBM2
RS232C Connection Cable, for connection to a PC with 25-pin COM interface; length approx. 2 m	7357312
RS232C Connection Cable, for connection to a PC with 9-pin COM	
interface; length approx. 2 m	7357314
Standard Operating Procedure (SOP)	YSL01D
LCD, figure size 13 mm, reflective	YRD03Z
3-segment Control Display, red – green – red, for plus minus weighings, inc. T-connector	YRD11Z

Accessories for ME Models and SE2

Battery Set, external with optical charge control display for SE2, ME5 and all ME models	YRB05Z
Antistatic Weighing Pan for electrostatically charged samples	
for ME235S, ME235P, ME254S, ME414S, ME415S and ME614S	YWP01ME
for ME5	YWP01MC
Density Determination Kit	
for ME235S, ME235P, ME254S, ME414S, ME415S and ME614S	YDK01
Storage Plate, for acclimatization of materials to be weighed,	
for all ME models (excluding ME5)	YGS01ME
Weighing Scoop made from chrome nickel steel, 90 mm \times 32 mm \times 8 mm	641214
Foot Switch, inc. T-connectorfor all ME models and SE2	YPE01RC
Barcode Reader, for all ME models and SE2 (YCC01-0024M01 required)	YBR02FC
Cable with T-connector, for connection of the barcode reader	YCC01-0024M01
Bluetooth® RS232C Adapter with external antenna	
(only point-to-point connections)*	YBT01
Bluetooth® USB Adapter (point-to-multipoint capability)*	YBT02

^{*} The operation of these devices is only permitted in the following countries: Austria, Belgium, Denmark, Finland, France (indoor use only), Germany, Greece, Iceland, Ireland, Liechtenstein, Luxembourg, the Netherlands, Norway, Portugal, Spain, Sweden, Switzerland, and the United Kingdom.

Accessories for CPA and ED Models

Battery Set, external, with optical charge control display up to 10 kg weighing capacity from 12 kg to 34 kg weighing capacity	YRB05Z YRB06Z
Analytical Balance Attachment for CPA623S, CPA423, CPA323S, CPA223S	YDS01CP
Antistatic Weighing Pan for CPA225D, CPA324S, CPA224 S, CPA124S, CPA64, ED224S, ED124	YWP01CP
Density Determination Kit ☐ for CPA225D, CPA324S, CPA224S, CPA124S ☐ for ED224S, ED124S	YDK01 YDK01LP
Draft Shield Cover with hole (∅ 30 mm) for CPA623S, CPA423S, CPA323S, CPA223S	YDS02CP
Hook for Under-scale Weighing, screwable, for CPA12001S, CPA16001S CPA34001S, CPA34001P, CPA34000	, 69EA0040
Bluetooth®-RS232C Adapter with external antenna (only point-to-point connections)*	YBT01
Bluetooth®-USB Adapter (point-to-multipoint capability)*	YBT02







in-use Dust Cover

for display and control unit CPA34001S, CPA16001S, CPA12001S,
 CPA34001P, CPA34000
 for CPA423S, CPA323S, CPA623S, CPA223S
 6960CP02

for CPA4202S, CPA3202S, CPA2202S, CPA8201, CPA6202S, CPA6202P, CPA5201, CPA10001

for display and control unit CPA225D, CPA324S, CPA224S, CPA124S, CPA64 6960CP04

Accessories for TE Models

Battery Set, external (service life: 20 or 40 hours, depending on model) YRB08Z

6960CP03

^{*} The operation of these devices is only permitted in the following countries: Austria, Belgium, Denmark, Finland, France (indoor use only), Germany, Greece, Iceland, Ireland, Liechtenstein, Luxembourg, the Netherlands, Norway, Portugal, Spain, Sweden, Switzerland, and the United Kingdom.



Safety Weighing Cabinet SWC Safe Weighing of Toxic and Powdery Substances

Safety in weighing toxic, powdery substances and accuracy of weighing-in are requirements that have become inseparably linked in modern laboratory environments.

The Sartorius safety weighing station, consisting of the safety weighing cabinet SWC and Cubis® lab balance, is the professional solution to both of these requirements.

The safety weighing cabinet creates a contained area around the lab balance which prevents any air or finely powdered particulates from escaping into the breathing zone of the user. At the same time, due to the constant inlet air velocity of the air current and the low-turbulence flow within the cabinet, consistent and reproducible weighing results are guaranteed.

The balance and weighing cabinet are a coordinated system that meets both requirements – maximum user protection and secure weighing results.

The application-oriented performance features of Cubis lab balances make the entire system even more safe:

- The mechanical level indicator of a balance is often difficult or even impossible to see inside a cabinet. This leads to parallax errors in leveling and ultimately to incorrect measurement results. With Q-Level (optional, only for models with weighing capacity ≤ 6.2 kg and readability > 0.001 mg), leveling can be performed automatically in the cabinet with motorization.
- With the optional infrared sensor YHS01MS, the draft shield can be opened contactlessly and the balance can be tared. This reduces the risk of contamination.
- With the Bluetooth interface module, the printer YDP10BT can be operated wirelessly outside the cabinet, which limits the use of possibly contaminated cables.
- With the Q-Stat ionizer integrated into the draft shield DI, not only electrostatic influences on the weighing results are reduced. The "stubborn" behavior of the sample during handling with a spatula is reduced and contamination due to spilt samples is prevented.
- With the sample holder YFH01MS, you ensure the best ergonomics for weighingin under the difficult conditions in the cabinet.
- With the grid weighing balance YWP03MS, even lab balances without draft shields (readability of 10 mg or 100 mg) can be operated in the air flow of the cabinet without any problems.

Sartorius Safety weighing cabinets are available in four different sizes:

All models consist of:

Safety weighing cabinet with a separate HEPA H14 filter unit, data logging alarm, lighting unit, waste disposal system, airflow smoke test kit and anti-static cleaning wipes.





Model with Filter Unit	Model without Filter Unit	Dimensions Width × Depth × Height [mm]
SWC900	SWC900NF	890 × 750 × 510
SWC1200	SWC1200NF	1230 × 750 × 510
SWC900T	SWC900TNF	890 × 750 × 770
SWC1200T	SWC1200TNF	1230 × 750 × 770

Accessories

YWCF02	Carbon filter for solvent vapors
YWCF03	Box for carbon filter; for attachment to the filter box
YWCG01	Disposal chute for attachment to the side of the cabinet
YWCG02	Disposable chute bags (100 pcs)
YWCG03	Muffler for attachment to fan filter box
YWCG04	Airflow smoke test kit
YWCG07	Antistatic decontamination wipes
YWCG16	Printer table for attachment to the cabinet
YWT10	Laboratory bench; fits SWC900, SWC900T and SWC900NF
YWT11	Laboratory bench; fits SWC1200, SWC1200T and SWC1200NF

Other accessories for our Safety Weighing Cabinets are available on request.

All of the balances listed below have been tested for use in the Safety Weighing Cabinet and achieved their typical repeatability with correspondingly extended response times.

Balance Series	Cubis®	ME	Sartorius CPA	Extend ED
Microbalances		ME5 ME36S	CPA2P	
Semimicrobalances	All Cubis® models with 0,01 mg readability and draft shield DU, DA or DI	ME235S ME235P	CPA225D	
Analytical balances	All Cubis® models with 0,1 mg readability and draft shield DU, DA or DI	ME614S ME414S ME254S	CPA324S CPA224S CPA124S CPA64	ED224S ED124S
Precision balances	All Cubis® models with 1 mg readability and draft shield DE, DU, DA or DI		CPA1003S CPA1003P CPA623S CPA423S CPA323S CPA223S CPA2202S-DS CPA5202S-DS	ED623S ED423S ED323S ED153 All models listed are also available in –CW versions

Sartorius Density Determination The Optimal Equipment for All Methods

Whether you use the buoyancy method, the displacement principle or the pycnometer method for determining the density of solid, powdery or liquid samples – Sartorius offers you the technical equipment for performing these applications simply, quickly and precisely.

These Include:

- Analytical and precision balances
- The YDK01 or YDK01LP density determination kits
- An integrated application program built into the balance for density determination (standard software in all ME and LA balances)

Easy to Use

Nothing is more annoying in laboratory applications than complicated operating sequences with delicate and sensitive instruments. This is why our density determination kits have been built to be especially rugged and uncomplicated.

Perfected Technology and Practical Accessories

Large and easily accessible sample holders are supplied so that you can perform measurements in air or in a buoyancy medium. The special design prevents air bubbles from adhering, which could otherwise distort your results.

If you weigh a substance with a density less than that of the buoyancy medium – forget the extra work. The specially shaped weighing pan lets you immerse your sample effortlessly below the surface of the liquid.

And determination of the density of liquids couldn't be easier than with our standardized glass plummet.

The Integrated Application Software Controls the Measurements and Evaluates them for You

The application software integrated into the balances of the ME and Cubis® series provides you with the ultimate in user convenience.

Just select your preferred method of measurement by menu, weigh your samples and the balance does the entire evaluation for you. In the process, it automatically takes into account all important factors that influence the measurement. For example, after you have entered the temperature, the balance directly calculates the density of the selected immersion medium.

Results in Black and White

A record of your results is printed out on the interfaced data printer – if you wish, as an ISO GLP-compliant record.

The printout includes the following data:

- Temperature and density of the buoyancy medium
- Weight value of the sample during weighings in air and immersed in the medium
- The volume and the density of the sample

Which Density Kit for Which Balance? YDK01 density set for:

- ME models with 0.01 mg and 0.1 mg readability
- CPA324S, CPA224S, CPA124S, CPA225D

YDK01LP density set for:

■ ED models with 0.1 mg readability

YDK01MS density set for:

Cubis® models with < 1 mg readability</p>









Eliminate Static Electricity Quickly and Reliably





Static electricity can block the entire workflow of everyday lab routines. When samples are weighed, particularly non-conductive sample materials such as plastic, glass or porcelain, an electrostatic field may build up between the sample and the stationary parts of the balance. As a rule, this effect is seen when the digits of a weight readout seem to "race out of control." This makes reliable weighing, particularly in the analytical field, very difficult. By ionization of samples using the Sartorius StatFan or StatPen ionizing blower, static electricity is neutralized within just a few seconds, making it unnecessary to increase the humidity of the air. Elimination of static electricity can be performed instantly wherever needed, without any time delay.

Sartorius ionizing blowers can be used anywhere undesirable electrostatic charges are generated; for example, in production areas and photographic labs. The flow rate of the ionizing stream can be continuously adjusted. For StatPen, the flow rate is altered by moving it closer or further away from a sample.

Specifications

	Power Connection [V Hz]	AC Adapter [V Hz]	Neutralization	Airflow [ccm/min]	Weight [kg]
lonizing blower StatFan YIB01-0DR	230 50	18 50	Up to ± 20 V	Up to 1,000	Approx. 0.6
Ionizing blower StatFan YIB01-0UR	110 50	18 50	Up to ± 20 V	Up to 1,000	Approx. 0.6
StatPen YSTP01	100230 5060		Up to ± 30 V		Approx. 0.8

Sartorius Pipette Calibration Totally Accurate, Efficient and Independent

Save Time and Money

Pipettes are gauges used as inspection, measuring and test equipment. GLP guidelines and ISO standards require pipettes to be tested at defined intervals to ensure their continued proper functioning. Quick testing must also be performed between these intervals. Having pipette calibration performed externally can be expensive and time-consuming. Backup pipettes must also be available to maintain routine operations. The equipment for performing the oft-required quick tests is not even available in many cases.

Now you can calibrate your pipettes yourself quickly and inexpensively with the GPC Pipette Calibration Balance or YCP04 Pipette Calibration Kit from Sartorius.

Procedure

The liquid taken up in the pipette is weighed on a balance. The volume of the liquid is calculated from its weight and density and compared with the nominal volume for the pipette. The balance transmits the weight value to the PC where all the required calculations are performed – Pipette Tracker. At the end of each measurement, the calibration results are printed as a GLP-compliant report. The installation of an evaporation trap maintains the humidity at 60–90 %, thus preventing loss of liquid from the pipetting vessel.

GPC Pipette Calibration Balances

Fast and User-friendly

The balances in the GPC series are ideally suited for gravimetric testing of the volume of any pipette size.

Because these balances do not require an additional draft shield, opening and closing of the draft shield doors is eliminated. This saves considerable time.

The calibration workstation's modular design can be optimally adapted to your lab staff's ergonomic needs.

"On the Go" Pipette Calibration

With the optional YDB01WZA carrying case, you can pack up your GPC pipette calibration balance along with the other accessories. Ambient conditions permitting, you have everything you need to calibrate your pipettes directly at the place of use.

Equipment Supplied

- Weighing cell with separate electronics hox
- Display|service unit with 1 m cable (GPC65-CW: 0.3 m cable)
- Motorized calibration and adjustment function with built-in calibration weight
- Bidirectional RS232 data interface port
- Leveling feet and level indicator
- AC adapter
- Pipette calibration kit consisting of:
- Evaporation trap
- Pipetting vessels 6 ml and 21 ml (3 of each)
- Special adapter and reduction fittings for pipetting vessels
- Cable for connecting the balance (RS232) to a PC (USB)





GPC26-CW | GPC225-CW



YDB01WZA

Overview of GPC Models

Model	Readability Capacity	Weighing Capacity	Pipetting Weighing
GPC26-CW	0.001 mg	20 g	0.001 mg-8 g
GPC65-CW	0.01 mg	60 g	0.01 mg-35 g
GPC225-CW	0.01 mg	220 g	0.01 mg-195 g

Optional Accessories	Order Number
Draft Shield and 50 ml Stainless-steel Vessel (for GPC65-CW and GPC225-CW only)	YDS01WZA
Carrying Case for mobile use	YDB01WZA



Pipette Calibration Kit YCP04*

Optimize Your Pipette Calibration With the YCP04 Pipette Calibration Kit, you can save time, money, and organizational effort. Of course, you need to choose the best balance for your needs to benefit from all these advantages.

If You Need a Balance for Other Uses as Well ...

... the Sartorius microbalances and semimicrobalances are the right solution for you. You can turn your balance into a pipette calibration workstation – and then back into an ordinary balance again quickly and easily.

The Performance Features of the Pipette Tracker



enra.	7.	-		-	1 000	1965	
						-	00:00
=		7	-				
-	1.	100	Plate T	10	7 3	There	
=	_	-		-		- 4	
	1.6	400	11111	(8)	A		prin.
	-	-				1 2	=
-	1 10	11 11	1 1	171	12 1	18	
netr'	THE STATE OF	- 120	NAME AND ADDRESS OF		10.65	icki	

Pipette Tracker pipette calibration software

Article Number	Description	Weighing Capacity
YCP04-PT	Pipette Tracker	Pipette Tracker pipette calibration software. Software and user manual in English only.
YCP04-PTPro	Pipette Tracker Pro	Pipette Tracker PRO pipette calibration software, for use in regulated areas, networkable and validatable, according to the 21 CFR Part 11 regulations. Software and user manual in English only.
YCP04-PTProPlus	Pipette Tracker Pro Plus	Pipette Tracker Pro Plus pipette calibration software – for use with the Speedcal System.
YCP04-VTK	Validation Tool Kit for PTPro	Documentation basis for validation (IQ, OQ) of Pipette Tracker PRO version.All documents are in English only.
YCP04-VTKPlus	Validation Tool Kit for PTPro+	Documentation basis for validation (IQ, OQ) of Pipette Tracker Pro Plus version.

Overview of Balance Models



Cubis®

Model*	Readability [mg]	Weighing Capacity [g]
ME36S (VF3677 required)	0.001	31 (16 g**)
MS*6.6* (VF988 required)	0.001	5
CPA26P (VF3604 required)	0.002 0.01	5 21
MS*225S*	0.01	230
CPA225D (VF2396 required)	0.01 0.1	100 220
MS*225P*	0.01 0.02 0.05	60 110 230



Cubis® with VF988

Accessories	Order Number
Short-design draft shield and adaptation of YCP03-1 for CPA225D	VF2396
Adaptation of YCP03-1 for MS*6.6*	VF3677
Adaptation of YCP03-1 for CPA26P	VF3604
Special pipette calibration kit for ME5 consisting of: Draft shield, evaporation trap, vessel adapter and pipetting vessel (2.5 ml)	VF988
Pipette calibration kit Cubis*	YCP04MS
Pipette calibration kit CPA*	YCP04-HW

^{*} Without Software and Cable

^{**} Weighing capacity with pipette calibration kit installed: 16 g

OEM Products

Do You Need a Weighing Sensor for Your Applications?

Sartorius offers excellent and precise sensors for mass determination. Whether you need to count small parts or batch precise amounts of liquids and solids, we have the right sensors for your solution.

In addition to monitoring and filling, our weighing cells are used in a variety of application areas, from tensiometers and thermogravimetric systems to checkweighers and special balances, to name but a few.

The table below shows the range of OEM products available, with details on weighing capacities and readabilities. The possibilities go beyond what you see here – in close cooperation with you, we can also develop customer-specific solutions adapted to individual requirements.

Contact us and we'll advise you on all the possibilities.











Weighing Capacity [g]	Readability [mg]	Models					
		Individual components without CE marks	Encapsulated co	mponents with C	E mark Explosion- protected		Optional built-in calibratior weight
			IP20	IP44	IP44	IP65	
0.5 2	0.0010.005		WZ2P-CW				
20	0.001		WZA26-CW				
60	0.01		WZA65-CW				
60	0.1	WZ64S					
60	0.1	WZ64-CW					
60	0.1			WZA64			CW
60	0.1				WZA64-X		
120	0.1	WZ124S					
120	0.1	WZ124-CW					
120	0.1			WZA124			CW
180	0.1			WZA224-ND			
210 80	0.01 0.1	WZ215-CW					
210	0.1	WZ214S					
220	0.01		WZA225-CW				
220	0.1	WZ224-CW					
220	0.1			WZA224			CW
600	0.1		WZ614-CW				
320	1	WZ323		WZA323			CW
520	1	WZ523		WZA523			CW
620	1				WZA623-X		
1,000	10					WZG1	
1,200	1	WZ1203		WZA1203			CW
2,000	20					WZG2	
6,200	10				WZA6202-X		
8,200	10	WZ8202		WZA8202			CW
10,000	100					WZG10	
12,000	100	WZ12001		WZA12001	WZA12001-X		
20,000	200			WZA224-ND		WZG20	

Examples of Order Number Combinations

WZ523	Weighing cell with individual components without built-in calibration weight
WZ523-CW	Weighing cell with individual components with built-in calibration weight
WZA523	Weighing cell with encapsulated components without built-in calibration weight

For more information on our weighing systems, visit our website: http://www.sartorius.com/index.php?id=1215



Moisture & Water Content Measurement

The Right Equipment for Any Application	358
Sartorius MA35 Easy Very Easy!	360
Sartorius MA150. The Compact Class with Maximum Performance and Minimum Space Requirements	361
Sartorius MA100. Analytical Precision, Combined with Flexibility and Dynamics	362
Specifications MA35 MA100 MA150	363
Accessories MA35 MA100 MA150	365
Sartorius LMA200PM Speed Meets Analytical Precision	366
Specifications Accessories LMA200PM	367
Sartorius LMA321 and 316 Moisture Analysis in a Fraction of a Second	368
Specifications Accessories LMA321 and 316	369
Sartorius PMD320PA and PMD325PA Online Moisture Analysis in a Fraction of a Second	370
Specifications Accessories PMD320PA and PMD325PA	371
PMD500 Series Process Analyzer with NIR Technology	372
Specifications PMD500	373

The Right Equipment for Any Application

Foods, chemical pharmaceutical products, building materials or animal feed - you name it, the moisture water content has a decisive impact on price, processability and quality, ranging from raw materials to final products. Determining this moisture content is one of the most common analyses in product development and in the manufacturing process. Here, the most diverse requirements on speed, resolution of the values measured or on the operating design of the moisture analyzers must also be considered in all cases. As a leading provider of moisture analysis equipment, Sartorius is thoroughly familiar with the needs of its customers and thus offers a wide range of equipment that is continuously being enhanced.

Infrared Drying - Fast and Precise

A fast alternative to the classic oven drying method, infrared dryers from the Sartorius series of Moisture Analyzers. These analyzers are compact and designed for routine operation in production and in applications involving incoming inspection. They feature the resolution of an analytical balance, and are ideal for research and development. Moreover, these moisture analyzers are supplied in versions with an EC type-approval certificate for use in legal metrology. Sartorius offers a custom solution for nearly every requirement. A wide selection of infrared heat sources, such as a halogen lamp, a CQR quartz glass heater and a ceramic heating element, enable these moisture analyzers to be optimally adapted to the intended application.

Microwave Drying

If the sample contains a large amount of water, microwave drying is the fastest and most effective drying method. It takes just 40–120 seconds to vaporize the water out of the sample. The temperature of the escaping water vapor measures slightly over 100 °C during the heating process under normal pressure conditions. As such, this method is comparable to the 105 °C setting in a classic oven dryer.

Oven Drying Method

As a reference system, the classic oven drying method is often indispensible. Sartorius offers a wide range of laboratory balances for this weighing task.

Microwave Resonance Technology

The microwave resonance method offers the advantage of particularly fast measurement, well below one second. At the same time, it is non-destructive, which means that this versatile method can be used in the laboratory and for online and offline applications. The basis of this new Sartorius product line is the LMA300P, a modular system that consists of a control and evaluation unit and a resonator module in which the moisture of a sample is measured. Applications for the system cover measurement of the moisture in pourable, granulated and viscous products with a moisture content between 0.1 and 60%. The new PMD300 series can analyze moisture levels online, meaning that the analysis is performed and the results passed to the processing unit continuously. Highly sensitive sensors integrated in the production line constantly analyze moisture content and send the information to the processing unit, which is directly connected to the controller, ensuring that the entire process is constantly controlled and documented - and 100% automatic.

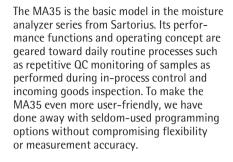
NIR Technology

Optical or spectroscopic methods exploit the interaction between light and the sample. If light is directed onto a sample, part of that light is reflected, changing it characteristically. The resulting change in the light is then used to calculate the moisture content. NIR spectroscopy is a non-destructive technology, meaning that the samples can be used for further analyses. In addition, NIR spectroscopy is fast, reliable and precise.

The PMD500 is the basis for the new NIR spectroscopy product line at Sartorius. It can be used to determine moisture content as well as other parameters such as fat or protein content. It can also do on-site calibration, allowing adaptation of methods to the materials and processes being tested at any given time. The PMP500 is designed for pourable, granulated and liquid substances with a moisture content between 0.1% and 100%, depending on the sample.

Sartorius MA35 Easy ... Very Easy!







No Need for Programming

End-point determination is fully automatic. It is no longer necessary to program a shutoff parameter. The MA35 continuously monitors the drying process and stops the measurement as soon as the sample has reached a constant weight - i.e., when no more weight loss can be detected despite heating. A built-in weighing system provides the measurement accuracy required for this with 1-mg resolution that is optimized for use in high temperature ranges. For sample heating, the MA35 is equipped with two powerful metal tubular-shaped heating elements, providing 360 watts of power. These heating elements, also called dark radiators, are both rugged and durable. Compared to heating lamps made from glass, e.g. infrared lamps or halogen heaters, these are especially resistant to dirt and vibration. In addition, a special conversion kit wich is availiable as accessorie makes it possible that the MA35 can be used in accordance with the strict guidelines of the FDA and HACCP in cases where glass is prohibited in certain production processes.

Easy-to-understand and Error-free Moisture Analysis

The operating design focuses on accuracy and ease of use. The concise display shows the user all important information at a single glance. Easy-to-understand icons guide you in three steps from taring the sample pan to starting the measurement. The MA35 has done away with the regular Program Selection menu, opting instead for a limited number of drying routines that can be saved in the non-volatile memory. All important operating parameters can be accessed and changed in seconds, giving you more flexibility.

The optional printer, YDP20-0CE, enables you to print analysis results on a short report to save on paper usage. If you need comprehensive documentation, you can also print out the sample analysis results as well as the weighing system and temperature calibration as a detailed GLP report.

Sartorius MA150. The Compact Class with Maximum Performance and Minimum Space Requirements

For Routine Operation

A rugged design with low space requirements and easy operation are the major features of the MA150. Fully automatic drying of a sample until a constant weight is reached eliminates the need for programming an endpoint shutoff parameter. Twenty drying routines can be saved to give you the flexibility you need when the moisture content of additional, "out-of-the-ordinary" samples of material has to be measured.

Customizable and Fast

Sartorius offers you a choice of two different moisture analyzers that cover diverse requirements on moisture measurements. Whichever heat source you opt for, both analyzers deliver results within just minutes. For temperature- sensitive samples, a ceramic heating element ensures especially gentle heating over the entire surface. The other choice, a CQR quartzglass heater, optimizes the analysis time even further, which is already ultrafast for the analyzer featuring the ceramic heater.

Application-specific Solutions

Practical accessories round off the entire line-up of Sartorius moisture analyzers. These include, for instance, an in-use dust cover that is included with the standard equipment supplied and a special optional conversion kit to replace openly accessible glass components in compliance with the stringent FDA and HACCP requirements that ban the use of glass in production.



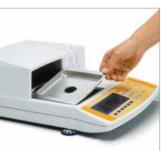






Sartorius MA100. Analytical Precision, Combined with Flexibility and Dynamics









As Accurate as an Analytical Balance

The MA100 has a built-in wheighing system with 0.1-mg resolution wich provides you the highes accuracy availiable in a moisture analyzer. A motorized heating unit moves over the sample to open or close the sample chamber. This reduces interfering effects when a sample is placed on the pan or a measurement is started. The pacesetting design enables the MA100 to achieve a measuring accuracy well beyond that provided by conventional infrared dryers.

Automatic Adaptation to Reference Values

The acronym "SPRM" stands for "Swift Parameter Adjustment to a given Reference Method." This function enables the operating parameters of MA100 to be adapted to the results of an available reference method and to be saved as a drying routine. Optimization of operating parameters doesn't get any faster than this.

Flexible and Modular

The Sartorius MA100 analyzers give you a choice of three different infrared heat sources: a halogen lamp for standard applications, a ceramic heating element for gentle heating of temperature-sensitive samples and a CQR quartz glass heater. The CQR combines the fast drying capability of a halogen lamp with the gentle heating capability of a ceramic heater for drying samples evenly over their entire surface. A printer that can be optionally integrated into the housing eliminates the tangle of cables so typical of an external printer, and helps tidy up your work area.

A Clean Solution

Did you accidentally spill a sample? Are there spatters of grease inside the sample chamber? No problem with the MA 100. You can easily slide out the cover with the heater for thorough cleaning, without the risk of cleaning agent entering the inside of the housing.

Specifications MA35|MA100|MA150

	MA35	MA100	MA150
Max. weighing capacity [g]	35	100	150
Accuracy of the weighing system [mg]	1	0.1	1
Repeatability, average [%] ■ For initial sample weight approx. > 1 g ■ For initial sample weight approx. > 5 g	± 0.2 ± 0.05	± 0.1 ± 0.02	± 0.2 ± 0.05
Readability [%]	0.01	0.001	0.01
Display mode for results % moisture % dry weight % RATIO g residue g/kg residue g/l residue mg weight loss Calculated value (measured value × factor)	•	•	•
Temperature range and settings (adjustable in 1-degree increments)	40–160 °C	30-180/230 °C* (*depending on the heat source)	40–180/220 °C* (* depending on the heat source)
■ Ceramic heating element■ Halogen lamp■ CQR quartz glass heater		30–180 °C 30–180 °C 30–230 °C	40-180 °C - 40-220 °C
Heating mode Standard drying Quick drying Gentle drying Phase drying	•	• • • 1 × 0.1–999 min.	•
Analysis mode Fully automatic Semi-automatic Timer settings	• 1 × 0.1–99 min.	• 1–50 mg 5–300 sec. 0.1–5.0% 5–300 sec. 3 × 0.1–999 min.	• 1–50 mg 5–300 sec. 0.1–5.0% 5–300 sec. 1 × 0.1–99 min.
Timer mode × fully semi-automatic		2 × 0.1–999 min. + automatic	
SPRM® mode for parameter recognition Heating unit Ceramic IR heating element (infrared) Halogen lamp (infrared) COR heater (coiled quartz radiator) Metal tubular-shaped heating element (infrared dark radiator)		•	•
Later exchange of the heating unit by Plug & Dry®*		•	
Access to the sample chamber Via hinged flip-up cover Via motorized cover	•	•	•

	MA35	MA100	MA150
DLG Signam approved			•
Built-in calibration weight		•	
Operator guidance features Context-sensitive menu with alphanumeric interactive prompts and icons Text input for sample identification using soft-key prompts Numeric keypad for sample identification and parameter input Parameter input using soft-key prompts	•	•	•
reproTEST for determining the repeatability of the weighing system		•	
Number of program memories	1	30	20
Memory for data storage ■ Statistics of the last 9,999 measurements ■ End point up to the next moisture analysis run	•	•	•
Parameter settings password-protected against unauthorized access		•	•
Manual input of tare weights		•	
Data printer ■ Integratable (optionally retrofittable) ■ External (optional)	•	•	•
Printout GLP-compliant, user-configurable Inalterable standard configuration template Short report	•	•	•
Data interface port RS-232C unidirectional RS-232C bidirectional	•	•	•
Bar code scanner can be connected		•	
In-use dust cover for keypad		•	•
Power consumption (VA)	Max. 400	Max. 700	Max. 700
Housing dimensions W \times D \times H [mm]	224 × 366 × 191	$350 \times 453 \times 156$	213 × 320 × 180.5
Weight. approx. [kg]	5.8	8.0	5.5

^{*} Does not apply to the CQR quartz heater

Accessories MA35|MA100|MA150

Accessories	MA35	MA100	MA150
Disposable sample pans, 80 units, aluminum, round, 90 mm \varnothing	6965542	6965542	6965542
Glass fiber filters, 90 mm ∅ for analysis of liquid, pasty and fatty samples Hard quality, for viscous samples, 80 units Soft quality with high suction force, 200 units	6906940 6906941	6906940 6906941	6906940 6906941
Panel replacement set Aluminum panel for replacing glass panels to meet FDA HACCP regulations (conversion kit)	YDS05MA	YDS03MA	YDS04MA
SartoCollect, Software for communication between moisture analyzer and PC (including 25 Pin 9 Pin, 2 m) cable	YSC02	YSC02	YSC02
Carrying case			YDB05MA
Data printer ■ Integratable ■ External	YDP03-0CE	YDP01MA YDP03-0CE	YDP03-0CE
Ink ribbon cartridge for data printer	6906918	6906918	6906918
Paper rolls for data printer, ■ 5 rolls, 50 m each	6906937	6906937	6906937
External calibration weight 100 g (E2) DKD Certificate 30 g ± 0.3 mg DKD Certificate 50 g (E2) DKD Certificate	YSS43-02	YCW4528-02	YCW5128-02
Temperature adjustment set with manufacturer's certificate	YTM05MA	YTM05MA	YTM05MA
500 disposable pipettes	YAT01MA	YAT01MA	YAT01MA









Sartorius LMA200PM Speed Meets Analytical Precision





If the sample contains a high moisture content, microwave drying is the fastest and most effective thermogravimetric method (loss-on-drying principle) for moisture analysis. Developed for measuring moisture content ranging from approx. 8 %-100 %, the LMA200PM performs its measurements in a fraction of the time it takes other thermogravimetric methods. A typical measurement takes around 40-120 seconds. With a cylindrical sample chamber and a dual aperture, the microwave radiation is distributed evenly within the sample. This prevents hot and cold spots from occurring, a familiar problem with conventional microwave analyzers.

Built-in Analytical Balance

The moist and dry weight of the sample required for calculating the loss of moisture is measured by a built-in analytical weighing system featuring 0.1 mg resolution. Thanks to its monolithic design (the cell is robotically etched from a single block), this system is particularly suitable for use in a moisture analyzer, because it considerably reduces zero point drift during heat exposure when compared with classic weighing systems.

Intelligent Endpoint Determination

A moisture sensor integrated in the exhaust system of the sample chamber monitors the progress of drying. When the measurement begins, the moisture of the air inside the sample chamber continuously increases as water evaporates from the sample. Once the sample has dried and no longer releases water, the air moisture content drops back to its original level – a clear indication of the end point. At the same time, the built-in weighing system monitors the weight progression and confirms when the sample reaches a constant weight. This dual monitoring system ensures optimal moisture analysis results.

High Speed

Two factors play a major role for ultrafast measurements. First, the sample must absorb microwave energy within the shortest time possible and transform it into heat energy. For this purpose, the LMA200PM has a cylindrically shaped sample chamber that focuses the microwave radiation on the sample optimally. The sample to be measured absorbs the microwave radiation effectively by means of microwave injection through two areas in the floor of the measuring chamber and a rotating sample pan. Second, the resulting water vapor must be transported away from the sample as fast as possible to obtain rapid analysis results. To accomplish this, a sample is applied to a glass fiber pad that allows water vapor to evaporate not only from the top of the pad and upward through the sample, but also from the bottom of the pad. An exhaust system draws water vapor out of the sample chamber, thus preventing the effects of condensation.

Specifications | Accessories LMA200PM

Model	LMA200PM	
Weighing capacity [g]	70	
Measuring accuracy of the weighing system [g]	0.0001	
Reproducibility, average from approx. 1 g of the initial weight [%]	± 0.05	
Sample pan	arnothing 90 mm glass fiber pad	
Measurement value display	% moisture, ppm moisture, % volatile components, % dry weight (solids), ppm dry weight, g dry weight, mg loss on drying, % RATIO	
Measuring range	Approx. 8–100 % moisture	
Sample heating	Microwave generator with 1000 W input power	
Power control for heating	2–100 %, adjustable in 1 % increments	
Endpoint determination	■ Fully automatic, by means of weight and moisture sensors ■ User-defined as loss of weight time: 1–50 mg 1–99 sec. 0.1–9.9 % 1–99 sec. ■ Timer mode: 0.1–99.9 min.	
Analysis time (in seconds)	Approx. 40–120 (depends on sample and moisture)	
Applications	320, saved to non-volatile memory	
Data printer	Thermal printer, built-in	
Moisture analysis report	User-configured GLP recordThe report can be printed by the built-in therminal printer	
Operator guidance	 Menu-driven, alphanumeric dialogue text (English, French, German, Italian and Spanish selectable) 5 pre-programmed function keys 	
Data interfaces	■ 1 × RS-232 port for PC ■ 1 × Ethernet port	
Housing dimensions W \times H \times D [mm inches]	510 × 304 × 535 20" × 12" × 21"	
Weight, approx. [kg lbs]	22 48.5	
Power consumption [VA]	max. 1200	
Accessories	Order No.	
200 fiberglass pads	6906941	
500 single-use pipettes	YAT01MA	
5 rolls of printer paper, each 20 m long	69M30100	

Sartorius LMA321 and 316 Moisture Analysis in a Fraction of a Second



LMA321PA



LMA316PA

Sartorius moisture analyzers of the LMA300 series are designed for fast moisture analysis and density determination in the lab or during at-line operation.

Thanks to their modular construction, these analyzers can be connected to a variety of different sensor types, depending on sample properties and moisture range.

Thanks to their microwave resonance technology, the overall moisture, i.e. both the surface moisture and core moisture are determined.

Their microwave resonance technology offers the advantage of extremely fast measurements that take less than a second. Measurement is non-destructive, which means that the samples can be used for subsequent tests. Changes in the color and surface structure of the sample, as is frequently the case, for instance, in natural raw materials, have no effect on the measured result.

Every sensor is equipped with a recognition chip that transmits all relevant sensor data to the electronics unit. That also means it is configured automatically (plug and play).

The proprietary biparametric measurement permits water content analysis of the sample that is independent of its density.

The user-friendly Moisture View software the analyzer, for presenting and managing measured values, not to mention its extensive statistics and export functions.

Moisture View features a hierarchical user administration with log files and context-sensitive help function.

With the novel calibration function, calibrations can be performed in different moisture ranges with a variety of regression coefficients (linear | high-order).

Additionally, calibrations can be issued easily and reliable with the built-in auto calibration feature. The software automatically establishes the appropriate regression type to match the moisture range.

Any temperature extremes in the sample are compensated for automatically.

Application Options

The moisture content of materials is one of the most important parameters involved in the production and processing of foods, chemicals and pharmaceutical products.

It has a critical effect on product quality, processing and stability.

By optimizing product water content during production, costs for raw materials and energy can be saved effectively.

That is why fast, reliable and precise moisture analysis is vital – from incoming goods inspection to outgoing goods inspection, in the lab or during at-line production. Moisture analyzers of the LMA300 series have been designed especially for such applications. The proprietary measuring method enables split-second moisture analysis without sample pretreatment and independent of the sample's density.

By this method, the production process can be monitored, controlled and optimized on a timely basis.

Specifications Accessories LMA321 and 316

Technical Specifications

LMA321PA-000U (With Touch Display)

Operation by touch display (10.4") or interfaced PC (not included with the Equipment Supplied), Moisture View operating software

LMA316PA-000U (Without Touch Display)

Operation via interfaced PC or external monitor and keyboard (not included with the Equipment Supplied), Moisture View operating software

Housing	Plastic and aluminum
Dimensions (W \times H \times D) [mm]	$425 \times 335 \times 500$
Weight [kg]	9.8
Voltage	110-230 V AC
Frequency	5060 Hz
Interfaces	1 × Ethernet 3 × USB 1 × Analog input (0 4–20 mA) for optional IR temperature sensor Interface port for PT-100 temperature sensor Interface ports for PS2 mouse, keypad, printer, VGA monitor 1 × RS-232 serial interface (modem, service)
Automatic sensor recognition	Yes
Measuring range	0.05-approx. 60% moisture, RATIO 0.05-150% (sample-dependent)
Reproducibility	$\pm0.05\%$ standard deviation for a 10-fold determination (sample-dependent)
Measuring time	< 1 sec., (> 800 single measurements/sec.)
Temperature compensation	Automatic
Product data memory	Unlimited
Sample temperature	0–70 °C (automatic temperature compensation)
Ambient temperature	0-40 °C

Sartorius PMD320PA and PMD325PA Online Moisture Analysis in a Fraction of a Second



Product Profile

Sartorius moisture analyzers of the PMD300 series are designed for online moisture analysis and density determination within production processes.

Thanks to their microwave resonance technology, the overall moisture, i.e. both the surface moisture and core moisture are determined.

Their microwave resonance technology offers the advantage of extremely fast measurements that take less than a few milliseconds. This feature also allows products conveyed at extremely high speeds to be analyzed accurately.

The individual measurements are averaged over a user-defined period to ensure that even minor fluctuations in moisture content are detected along the product flow.

Changes in the color and surface structure of the sample, as is frequently the case, for instance, in natural raw materials, have no effect on the measured result.

The proprietary biparametric measurement permits water content analysis of the sample that is independent of its density.

Thanks to their modular construction, these analyzers can be connected to a variety of different sensor types, depending on sample properties and moisture range.

The user-friendly Moisture View software offers a multitude of options for operating and configuring the analyzer, for presenting and managing measured values, not to mention its extensive statistics and export functions.

Moisture View features a hierarchical user administration with log files and context-sensitive help function.

With the novel calibration function, calibrations can be performed in different moisture ranges with a variety of regression coefficients (linear|high-order).

Calibrations can be issued easily and reliably with the built-in auto calibration feature. The software automatically establishes the appropriate regression type to match the moisture range.

Any temperature extremes in the sample are compensated for automatically.

Application Options

The moisture content of materials is one of the most important parameters involved in the production and processing of foods, chemicals and pharmaceutical products.

It has a critical effect on product quality, processing and stability. That is why fast, reliable and precise moisture analysis is vital – from incoming goods inspection to outgoing goods inspection, in the lab or at-line during production.

With inline moisture analyzers from Sartorius, key steps can be monitored, documented and controlled throughout the process.

This method minimizes fluctuations in the product's water content.

This also promotes strict compliance with legal regulations and their documentation; out-of-specification batches can be generally avoided.

Because the product's water content can be optimized, valuable resources like raw materials and energy are conserved. Savings on production costs are also achievable.

Moisture analyzers of the PMD300 series have been designed especially for such applications.

Upon request, every analyzer can be supplied in a version for use in hazardous environments and explosive atmospheres.

Thanks to the large number of different interfaces available, these analyzers can be seamlessly integrated into all electronic data-related processes.

Specifications Accessories PMD320PA and PMD325PA

Technical Specifications

PMD320PA-000U

Operation via interfaced PC (not included with the Equipment Supplied), Integrated 5" LC display Moisture View operating software

PMD325PA-000U

Operation by 10.4" touch display or interfaced PC (not included with the Equipment Supplied), Moisture View operating software

PMD320PA and PMD325PA

Stainless steel	
$410 \times 460 \times 210$	
19.0	
110-230 V AC	
70 to 90 VA	
5060 Hz 70 VA	
IP 54	
Upon request	
1 × RS-422 (for PC, max. 1200 m cable length) 1 × Serial RS-232 (modem, service) 1 × Ethernet (max. cable length, 100 m) 1 × Analog input (0 4 – 20 mA) 3 × Analog output (SPS, process monitoring and control) (0 4 – 20 mA), active, potential-free 8 × Potential-free digital inputs (optokoppler, 24 V) 8 × Potential-free digital outputs (24 V, 0.25 A DC)	
Yes	
0.1-approx. 60% moisture, RATIO 0.1-150% (sample-dependent)	
± 0.08% standard deviation for a 10-fold determination (sample-dependent)	
< 1 sec., (> 800 single measurements/sec.)	
Unlimited	
0 – 70 °C (automatic temperature compensation temperature sensor integrated in sensor)	
0-40 °C	

PMD500 Series Process Analyzer with NIR Technology



Product Profile

The rugged online analyzers from the Sartorius PMD500 series are designed for process analysis and control.

These ultra-modern, high-tech optical analyzers feature a unique and flexible array of detectors for the UVIVIS and NIR spectra in compelling combination with a high-resolution digital camera and a comprehensive software package. Concentrations of ingredients, like water, moisture, fat, protein, solvent etc., can be determined accurately in online measurements. The process can be monitored and controlled in real time, thereby narrowly limiting fluctuations in concentration within the process. Valuable resources like raw materials and energy are conserved. Huge savings on production costs are also achievable.

Thanks to the extremely short integration times, products conveyed at extremely high speeds can also be analyzed.

All analyzers have ATEX approval and are rated with IP 65 protection class, their housings are made of stainless steel.

A comprehensive range of accessories guarantees that the hardware of the sensor systems is integrated into the process.

Thanks to the large number of different interfaces available, these analyzers can be seamlessly integrated into all electronic data-related processes.

Similarly, a comprehensive range of available tools enables flexible integration into your daily laboratory process.

Areas of Application

Completeness control of individual components is indispensable, particularly in mixing processes. Supported by the library of spectra storable in the PMD500 process analyzer, each individual component and ingredient is checked. If an ingredient stored in the formulation is found to be missing, a signal is automatically triggered which allows the process to be stopped in time.

End-point determination in a mixing process is equally as important, in other words, detecting the degree of homogeneity of a mixture. During this process, measurement of the variances in the mixture's spectrum using the PMD500 process analyzer takes place contact-free, i.e. at a distance of up to 50 cm. If these variances are within a predefined interval, the mixing process can be stopped. This method allows the process to be stopped at the exact time the ideal mixture has been produced, without waiting until a certain period has elapsed. That makes the process less time-consuming and thus more efficient. In addition, online monitoring gives more transparence to the mixing process and allows for easier documentation.

Identification and purity testing of materials is indispensable for incoming goods inspection. The current spectrum of the respective substance is compared with the spectra stored in the spectral library of the analyzer. If these spectra deviate, an alarm can be triggered and acceptance of the incoming goods is automatically interrupted. This ensures that only labelled goods are accepted that actually fulfill the specified degree of purity. Online analysis helps ensure process reliability in a major way.

The PMD500 process analyzer is additionally supplied with a high-resolution digital camera (optional). The camera detects optical features of a sample, for instance, black specks in flour, also called "bad spots" are identified in time.

Advantages

Online monitoring supplements many laboratory analyses by performing 100% in-process measurements. Calibration using the existing reference method produces consistent traceability within the scope of inspection equipment monitoring. With results being generated in split seconds, processes can be monitored and automatically controlled in real time. This makes many of the process steps more transparent and markedly minimizes fluctuations in the product. Efficiency is enhanced, production costs slashed and process reliability heightened.

Specifications PMD500

Technical Specifications

	١.	
F	٩I	ш

Dimensions (W \times D \times H) [mm]	220 × 220 × 135
Weight [kg]	7
Operating temperature range [°C]	-10 +40
Humidity	Highest relative humidity < 90 %, non-condensing
Operating pressure [bar]	30
Vibrations	0.2 G at 0.1–150 Hz
Light source type Lifetime	2 tungsten halogen light sources MTBF > 18,000 h
Interfaces	Bluetooth® up to 10 m RS232 RS422 up to 2 km
Protection class	ATEX: EX II D 1/2 IP65 T80 Upon request: ATEX: EX II G 1/2 IP67 T80
Measuring time	10 ms, typical
Optical measuring surface (except for PMD beam, PMD light)	Ø = 4 cm
Detector type (spectrometer)	Diode array
Special feature(s)	Automatic referencing black white comparison

PMD511-000U	PMD One online system 950–1750 nm	
Spectrometer	950–1750 nm; NIR	
PMD510-000U	PMD One online system 350–920 nm	
Spectrometer	350-920 nm; UV VIS	
PMD521-000U	PMD Two online system 950–1750 nm + CCD	
Spectrometer	950-1750 nm; NIR	
High-resolution CCD camera, resolution	80 μm	
PMD520-000U	PMD Two online system 350–920 + CCD	
Spectrometer	350–920nm; UV VIS	
High-resolution CCD camera, resolution	80 μm	
PMD532-000U	PMD Three online system NIR, UV VIS	
Spectrometer	950-1750 nm; NIR	
Spectrometer	350-920 nm; UV VIS	

PMD542-000U	PMD Four online system NIR, UV VIS, CCD		
Spectrometer	950–1750 nm; NIR		
Spectrometer	350-920 nm; UV VIS		
High-resolution CCD camera, resolution	80 μm		
PMD551-000U	PMD Beam online system NIR		
Spectrometer	950–1750 nm; NIR		
Max. distance to product	Approx. 40 cm		
Optical measuring surface	ca. Ø =10 cm		
Special feature(s)	Variable distance between sample and optics: 0–40 cm		
PMD552-000U	PMD Beam online system NIR, UV VIS		
Spectrometer	950–1750 nm; NIR		
Spectrometer	350–920 nm; UV VIS		
Max. distance to product	Approx. ca. 50 cm		
Optical measuring surface	ca. ∅ =10 cm		
Special feature(s)	Variable distance between sample and optics: 0–40 cm		
PMD503-000U	PMD View online system CCD		
Without spectrometer			
High-resolution CCD camera, resolution	80 μm		
PMD590-000U	PMD Light		
For large-area measurements with internal reference			
Measuring distance	From 20 to 40 cm		
Measuring spot	From 10 to 30 cm Ø		
Appropriate for conveyor belts			
Automatic referencing			
For PMD One only			
Traverse frame, not included			




Mass Metrology

Automatic Mass Comparators and Robots	376
Manual Mass Comparators	377
Accessories for Mass Determination	378
Weights and Weight Sets (YCW, YCS)	379
Metrological Weight Sets in Wooden Cases with Forceps*	380
Weight Sets (YCS)	38
mg Weights (YCW)	382
Weights (YCW)	383
Test Weights (YCW8)	384
Accessories for Weights (YAW)) 38!

Automatic Mass Comparators and Robots



CCL1007



Load alternator CCL1007



CCR10-1000



Weight grabber CCR10-1000

The Fascination of Precision

International trade requires the worldwide standardization of certain measurements. Mass plays an important role, because the majority of commerce throughout the world is defined by the mass of substances. To make sure the same masses are used around the world, each country has a national metrology institute (NMI) that governs units of measurement. These institutes are the measure of all things.

Mass Determination to the Most Exacting Standards

On behalf of and in collaboration with the NMIs, Sartorius develops innovative mass comparators to the highest standards.

Sartorius has mastered the core disciplines of weighing like no other company, and sets new standards in mass metrology. In cooperation with the Bureau International des Poids et Mesures and the Institute for Process Measurement and Sensor Technology of the Technical University of Ilmenau, Sartorius has developed a mass comparator – the CCL1007 – that is capable of determining differences in mass to an accuracy of 0.1 µg for weights of 1 kg – even under high-vacuum conditions.

Our metrology experts will be happy to advise you, offering the best solution available to meet your needs.

Automatic Mass Comparators and Robots

Model	Maximum Load	Readability	Typical Repeatability*	R = Robot A = Automatic
CCL1007	1.031 g	0.1 μg	0.1 μg	A 8 positions
CCR10	10.5 g	0.1 μg	0.2 μg	R 39-104 positions
CCR1000	1.002 g	1 μg	2 μg	R 21-60 positions
CCR10-1000	10.5 g 1,002 g	0.1 μg 1 μg	0.2 μg 2 μg	R 39–104 positions R 21–60 positions
CCE1000S-L	1.002 kg	0.001 mg	0.001 mg	A 4 positions
CCE10000U-L	10.05 kg	0.01 mg	0.01 mg	A 4 positions
CCE10000S-L	10.05 kg	0.1 mg	0.1 mg	A 4 positions
CCE20000S-L	20.05 kg	0.1 mg	0.1 mg	A 4 positions
CCE50001S-L	51 kg	1 mg	1 mg	A 2 positions

^{*} Repeatability is the standard deviation "s"; it is calculated from 6 ABBA cycles, after eliminating drift.

Manual Mass Comparators


Specifications

Model	Maximum Load [g]	Readability [mg]	Typical Repeatability [s in mg]*
Analytical Range			
CCE6	6.1	0.0001	0.00015
CCE36	31	0.001	0.001
CCE66	61	0.001	0.001
CCE106	111	0.001	0.001
CCE605	610	0.01	0.015
CCE1005	1,110	0.01	0.01
Universal Range			
CCE1004	1,200	0.1	0.05
CCE2004	2,500	0.1	0.1
CCE5004	5,100	0.2	0.3
CCE5003	5,100	1	0.5
CCE10000S	10,050	0.1	0.1
CCE10K3	11,000	1	1
CCE20000	20,050	1	1
CCE40K3	41,000	2	3
CCE60K3	64,000	2	4
CCE60K2	64,000	10	7
Researching and Testin	ng Range		
CCI60K2	64,000	50	100











•	5 5			
CCI60K2	64,000	50	100	
CCI100K2	151,000	50	200	
CCI300K	303,000	1,000	500	
CCS600K	605,000	1,000	2,000	
CCT1000K	1,200,000	1,000	2,000	
CCS1000K	1,510,000	5,000	5,000	
CCT2000K	2,010,000	1,000	5,000	
CCS3000K	3,010,000	1,000	10,000	

^{*} Repeatability is the standard deviation "s"; it is calculated from 6 ABA cycles, after eliminating drift.

Accessories for Mass Determination











Density Determination

	Model	Maximum Load	Readability	Typical Repeata- bility
Volume comparator with 2 load alternators	VD1005	1,125 g	0.01 mg	0.02 mg
Volume comparator with load alternator	VL1005	1,125 g	0.01 mg	0.02 mg
Pycnometer for weights up to 50 kg	YP50K	50 kg		
Density reference: 1 kg silicon sphere	YDR1000SIC			
Density reference: 500 g silicon sphere	YDR500SIC			
Density reference: 200 g silicon sphere	YDR200SIC			

Analysis of Magnetic Properties

Susceptometer for weights up to 50 kg	YSZ01C	50 kg	10 μg	10 μg
Susceptometer for weights up to 50 kg	YSZ02C	50 kg	1 μg	5 μg
Calibration kit for susceptometer	YSZ01RMC			
Susceptibility reference (1 kg)	YSZ01RMC			
Permeability indicator	YAW61			

Software for Mass Determination

ScalesNet	SN01C
ScalesNet additional software licenses	YSN01LC
ScalesNet V4, license for mass dissemination	YSN01MC
Data Logger converter (RS232 \rightarrow LAN)	YSN01DC
Evaluation program for mass metrology	YPR02C

Air Density Determination

Climate station for an E1 laboratory	YCM16C	
Precision climate station for an		
E1 laboratory	YCM05C	

Draft Shields

for CCE10000S-L, CCE10000U-L, CCE20000S-L	YDS01C
for CCE40K3, CCE60K3, CCE60K2	YDS03C
for CCE40K3, CCE60K3, CCE60K2	YDS05C
for CCE6, SE2, ME5	YDS20C
for CCE111	YDS22C
for CCE1004, CCE2004, CCE5004, CCE5003	YDS24C
for CCE36, CCE66, CCE505, CCE1005	YDS26C
for CCI60K2	YDS62C
for CCI100K2, CCI300K	YDS64C
for CCS600K, CCS1000K	YDS80C
for CC3000K	YDS82C
for CCT1000K	YDS85C
for CCT2000K	YDS87C

Weights and Weight Sets (YCW, YCS)

The Complete Line – Ranging from Weights to Certified Testing Services

Regular inspection and testing of weighing instruments are a must to ensure reliable weighing results. Sartorius offers highly accurate metrological weights and weight sets with nominal mass values from 1 mg to 1,000 kg, special and test weights, as well as the accessories required for correct handling and storage of weights.

Sartorius weights and weight sets are calibrated by the DKD* and comply with the International Recommendation OIMLR111: 2004. They are therefore suitable for legal and general metrological applications in research and industry.

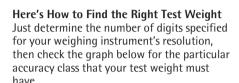
Sartorius weights meet the requirements for traceability to the national kilogram prototype in conformance with ISO 9001:2000. These weights help support your quality management and quality assurance systems, and fulfill GLP and GMP requirements.

Your DKD Partner for Mass Units

Sartorius is a DKD calibration laboratory for both weights and electronic laboratory balances and industrial scales. Sartorius calibration laboratories have been inspected and accredited for compliance with the regulations of the German calibration service, DKD, concerning mass units and meet the DIN EN ISO IEC 17025 international standard for test laboratories.

Recalibration for Any Brand Names, Manufacturers and Designs

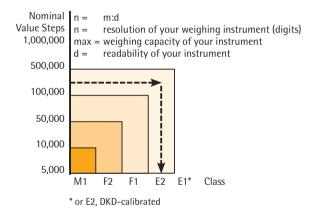
Depending on how frequently weights are used, they must be recalibrated on a regular basis so that they meet the requirements for reliable measuring, inspection and test equipment. Sartorius offers recalibration service along with DKD calibration certificates for all weights ranging from 1 mg to 50 kg, regardless of their design or brand name, and up to 500 kg for F2 and M1 weights.



The weight value of your test weight should be more than 80% of the maximum capacity of your weighing instrument.

Use the following chart to determine whether you need an individual weight or a weight set by comparing the nominal mass values.

Example: Suppose your weighing instrument has a capacity of 2,200 g and a readability of 0.01 g. This yields 220,000 digits, which correspond to a class E2 test weight. Since 80% of 2,200 g is 1,760 g, you need to round it to a weight value of 2,000 g.





Metrological Weight Sets in Wooden Cases with Forceps*



Weight sets

Composition of the Weight Sets

- Weight without marking o Weight with marking

1 mg-5 g 1 • • 1 mg-5 kg 1 •
11.11 g
16 pieces 10
20
50
100
200
500 • 1 mg-100 g 1 • 1 g-1 kg 1 • • Total contents: 2 •
1 mg-100 g 1 • • 1 g-1 kg 1 •
Total contents: 2 • ∘ · · · · · · · · · · · · · · · · · ·
211.11 g 5
21 pieces 10 • • 13 pieces 10 • 20 • 0 50 • 100
20
50
100
200
500 • 500 1 mg-200 g 1 • • 1 g-5 kg 1 • • Total contents: 2 • <
1 mg-200 g 1 • • 1 g-5 kg 1 • • Total contents: 2 •
Total contents: 2 • o • o Total contents: 2 • o • o 611.11 g 5 • o 11,110 g 5 • o • o 23 pieces 10 • o • o 16 pieces 10 • o 20 • o • o 20 • o • o 50 • o • o 50 • o 100 • o • o 100 • o
611.11 g 5 • • 11,110 g 5 • • 23 pieces 10 • 20 • 0 50 • 100 • 100 • 100 • 100 • 100 • 100
23 pieces 10 • • 16 pieces 10 • 20 • 50 • 100 •
20 • · · · 20 • · · · 50 • · · · · · · · · · · · · · · · · · ·
50 • • 50 • 100 •
100 • • 100 •
200
500 • 500
1 mg-1 kg 1 • • • 1 g-10 kg 1 • •
Total contents: 2 $\bullet \circ$ Total contents: 2 $\bullet \circ$ $\bullet \circ$
2,111.11 g 5 • • 21,110 g 5 • •
25 pieces 10 • 17 pieces 10 • •
20 • 0 • 0 20 • 0
50 • • 50 •
100
200
500 • • 500

^{* 1} kg and up: glove included

Weight Sets (YCS)

Features of Sartorius Weight Sets

The weights contained in Sartorius weight sets have the same features and properties as the individual weights in the corresponding maximum permissible errors. Sartorius weight sets are supplied in a wooden case, along with gloves, forceps and brushes.

Service weight sets come in a plastic case for mobile maintenance of balances and scales.

Class E1 and E2 weight sets come with wire weights up to 500 mg.

Class F1, F2 and M1 weight sets come with leaf weights up to 500 mg.



Nominal Mass	E1	E2	F1
From 1 mg to 5 g	YCS011-351-0X	YCS011-352-0X	
From 1 mg to 100 g	YCS011-511-0X	YCS011-512-0X	YCS01-513-0X
From 1 mg to 200 g	YCS011-521-0X	YCS011-522-0X	YCS01-523-0X
From 1 mg to 1 kg	YCS011-611-0X	YCS011-612-0X	YCS01-613-0X
From 1 mg to 5 kg	YCS011-651-0X	YCS011-652-0X	YCS01-653-0X
From 1 g to 1 kg	YCS31-611-0X	YCS31-612-0X	YCS31-613-0X
From 1 g to 5 kg	YCS31-651-0X	YCS31-652-0X	YCS31-653-0X
From 1 g to 10 kg	YCS31-711-0X	YCS31-712-0X	YCS31-713-0X
Nominal Mass	F2	M1	
From 1 mg to 100 g	YCS01-514-0X	YCS01-515-0X	
From 1 mg to 200 g	YCS01-524-0X	YCS01-525-0X	
From 1 mg to 1 kg	YCS01-614-0X	YCS01-615-0X	
From 1 mg to 5 kg	YCS01-654-0X	YCS01-655-0X	
From 1 g to 1 kg	YCS31-614-0X	YCS31-615-0X	
From 1 g to 5 kg	YCS31-654-0X	YCS31-655-0X	
From 1 g to 10 kg	YCS31-714-0X	YCS31-715-0X	
Service Weight Set	E2	F1	
From 100 g to 5 kg	YSS5128-6528-0X		
From 1 g to 5 kg		YSS3138-6538-0X	

Options:

X = 0: weights with DKD certificate in Sartorius's name (E2, F1, F2 – 50 kg)

X = 2: weights with DKD certificate in customer's name YCW02: DKD calibration certificate with customer data

mg Weights (YCW)



Knob weights



Leaf weights



Wire weights

Features of Sartorius Weights

Class F1 leaf weights (F2, M1 in weight sets); individual weights available on request 1–5 mg aluminum; density 2.7 g/cm³ 10–500 mg nickel silver; density 8.6 g/cm³

Class E1 and E2 wire weights 1– 500 mg special steel, non-magnetizable E1; density 8.0 g/cm³ E2; density 7.95 g/cm³

Nominal Mass	Wire Weights Class E1	Wire Weights Class E2	Leaf Weights Class F1
1 mg	YCW0111-0X	YCW0121-0X	YCW013-0X
2 mg	YCW0211-0X	YCW0221-0X	YCW023-0X
5 mg	YCW0511-0X	YCW0521-0X	YCW053-0X
10 mg	YCW1111-0X	YCW1121-0X	YCW113-0X
20 mg	YCW1211-0X	YCW1221-0X	YCW123-0X
50 mg	YCW1511-0X	YCW1521-0X	YCW153-0X
100 mg	YCW2111-0X	YCW2121-0X	YCW213-0X
200 mg	YCW2211-0X	YCW2221-0X	YCW223-0X
500 mg	YCW2511-0X	YCW2521-0X	YCW253-0X

X = 0: weights with DKD certificate in Sartorius's name (E2, F1, F2 – 50 kg) X = 2: weights with DKD certificate in customer's name

YCW02: DKD calibration certificate with customer data

Weights (YCW)

Class E1, E2, F1 and F2 knob weights 1 g to 50 kg, special steel, non-magnetizable E1; density 8.0 g/cm³ E2, F1, F2; density 7.95 g/cm³ M1: 1-10 kg, brass|galvanized, shiny polished Packaging of the weights: up to 20 g in a plastic box from 50 g in a wooden case from 1 kg: glove included

Knob Weights (100 kg and up: Cylindrical Weights)

Nominal Mass	E1 ⁽¹⁾	E2 ⁽¹⁾	F1 ⁽¹⁾	F2 ⁽¹⁾	M1 ⁽²⁾	M2 ⁽³⁾
1 g	YCW311-0X	YCW312-0X	YCW313-0X	YCW314-0X		YCW316-0X
2 g	YCW321-0X	YCW322-0X	YCW323-0X	YCW324-0X		YCW326-0X
5 g	YCW351-0X	YCW352-0X	YCW353-0X	YCW354-0X		YCW356-0X
10 g	YCW411-0X	YCW412-0X	YCW413-0X	YCW414-0X		YCW416-0X
20 g	YCW421-0X	YCW422-0X	YCW423-0X	YCW424-0X		YCW426-0X
50 g	YCW451-0X	YCW452-0X	YCW453-0X	YCW454-0X		YCW456-0X
100 g	YCW511-0X	YCW512-0X	YCW513-0X	YCW514-0X		YCW516-0X
200 g	YCW521-0X	YCW522-0X	YCW523-0X	YCW524-0X		YCW526-0X
500 g	YCW551-0X	YCW552-0X	YCW553-0X	YCW554-0X		YCW556-0X
1 kg	YCW611-0X	YCW612-0X	YCW613-0X	YCW614-0X	YCW615-0X	YCW616-0X
2 kg	YCW621-0X	YCW622-0X	YCW623-0X	YCW624-0X	YCW625-0X	YCW626-0X
5 kg	YCW651-0X	YCW652-0X	YCW653-0X	YCW654-0X	YCW655-0X	YCW656-0X
10 kg	YCW711-0X	YCW712-0X	YCW713-0X	YCW714-0X	YCW715-0X	YCW716-0X
20 kg	YCW721-0X	YCW722-0X	YCW723-0X	YCW724-0X		
50 kg	YCW751-0X	YCW752-0X	YCW753-0X	YCW754-0X		
100 kg		YCW813-00	YCW814-0X*	YCW8157-0>	(
200 kg		YCW823-00	YCW824-0X*	YCW8257-0>	(
500 kg		YCW853-00	YCW854-0X*	YCW8557-0>	(
1,000 kg		YCW913-00	YCW914-00*	YCW9157-0>	(



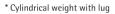
Knob weights



Block weights



Cylindrical weights



Nominal Mass	Block Weights ⁽¹⁾ M1	Block Weights ⁽⁴⁾ M1	Block Weights ⁽⁴⁾ M2
5 kg**	YCW6554-0X	YCW6559-0X	
10 kg**	YCW7154-0X	YCW7159-0X	
20 kg**	YCW7254-0X	YCW7259-0X	
50 kg**	YCW7554-0X	YCW7559-0X	
100 kg**		YCW8159-0X	YCW6569-0X
200 kg**		YCW8259-0X	YCW7169-0X
500 kg**		YCW8559-0X	YCW7269-0X
1,000 kg**		YCW9159-0X	YCW7569-0X

^{*} Cylindrical weight with lug for crane

Material:

(1) stainless steel, (2) galvanized brass, (3) brass, precision lathed surface,

(4) Material: gray casting, painted black

Options:

 \dot{X} = 0: weights with DKD certificate in Sartorius's name (E2, F1, F2 – 50 kg)

X = 2: weights with DKD certificate in the customer's name YCW02: DKD calibration certificate with customer data



Block weight, stainless steel



Block weight

^{**} Cylindrical weight with lug for crane, stackable

Test Weights (YCW...8)



Test weights

Features of Sartorius Test Weights
Stainless steel, non-magnetizable,
density 7.9 g/cm³, shiny polished;
packaging: in a plastic screw-top can with
DKD certificate in Sartorius's name

Nominal Mass	E2	F1	F2
1 g	YCW3128-00	YCW3138-00	
2 g	YCW3228-00	YCW3238-00	
5 g	YCW3528-00	YCW3538-00	
10 g	YCW4128-00	YCW4138-00	
20 g	YCW4228-00	YCW4238-00	
50 g	YCW4528-00	YCW4538-00	
100 g	YCW5128-00	YCW5138-00	YCW5148-00
200 g	YCW5228-00	YCW5238-00	YCW5248-00
500 g	YCW5528-00	YCW5538-00	YCW5548-00
1 kg	YCW6128-00	YCW6138-00	YCW6148-00
2 kg	YCW6228-00	YCW6238-00	YCW6248-00
5 kg	YCW6528-00	YCW6538-00	YCW6548-00
10 kg		YCW7138-00	YCW7148-00

Option:

YCW02: DKD calibration certificate with customer data

Accessories for Weights (YAW)

Accessories for Sartorius Weights

Sartorius offers glass bell jars with a support plate, plastic cases, brushes, gloves, forceps with silicone-coated tips, weight forks, handles for lifting weights and a permeability indicator (for checking magnetic properties of weights of accuracy classes E1, E2, F1 and F2).

In addition, Sartorius supplies susceptometers for easy and convenient determination of the susceptibility and magnetization of weights in accordance with OIML R111:2004.



Forceps

Accessories		Order No.
Glass bell jar with support plate	for 1 mg – 5 g for 1 mg – 50 g (100 g or 200 g) for 100 g – 1 kg (2 kg) for 2 kg – 5 kg for 10 kg for 20 kg for 50 kg	YAW00 YAW01 YAW02 YAW03 YAW04 YAW05 YAW06
Brush	small, 100 mm medium, 115 mm large, 150 mm extra large, 250 mm	YAW11 YAW12 YAW13 YAW14
Pair of gloves	Cotton Leather	YAW21 YAW22
Forceps with silicone-coated tips	115 mm for 1 mg – 5 g 160 mm for 1 g – 200 g 230 mm for 1 g – 1 kg	YAW31 YAW32 YAW33
Weight forks	for 500 g for 1 kg for 2 kg	YAW41 YAW42 YAW43
Handles for lifting weights	for 5 kg for 10 kg For 20 kg for 50 kg	YAW50 YAW51 YAW52 YAW53
Permeability indicator	For checking magnetic properties of weights of accuracy classes (OIML R111: 2004) E1, E2, F1 and F2; supplied in a wooden case	YAW61
Susceptometer	Resolution 10 µg Resolution 1 µg For checking magnetic properties of weights of accuracy classes E1, E2, F1 and F2, field of application according to OIML R111: 2004 from 2 g to 50 kg.	YSZ01C YSZ02C
Standard susceptibility reference	1 kg	YSZ01RMC
Calibration kit for susceptometer		YSZ01RMC
Plastic screw-top can for individual weights* with closedpore insert; also suitable for clean rooms	for 50 g weights for 100 g weights for 200 g weights for 500 g weights for 1 kg weights for 2 kg weights for 5 kg weights	YAW50GL YAW100GL YAW200GL YAW500GL YAW1000GL YAW2000GL YAW5000GL



for 10 kg weights



Weight forks



Handles for lifting weights



Permeability indicator



Susceptometer



Clean room weight case

YAW10000GL





Electroanalysis for Laboratories

Sartorius DocuClip® & Docu-pH_{Meter} The New Standard for Reliability in Electrochemical Analysis 388

Professional Meter:
Multitalented Instruments for
the Most Sophisticated
Measurement Tasks 390

pH|mV Meter – Reliability in All Applications 392

Sensors for the Highest Quality Measurements 393

Accessories 395

Sartorius DocuClip® & Docu-pH_{Meter} The New Standard for Reliability in Electrochemical Analysis







Reliability starts with easy and comprehensible operation. With the newly developed Docu-pH_{Meter} instruments, Sartorius is setting new standards in the determination and management of measured values. Equipped with a graphic display and easy-to-use soft keys, all Docu-pH_{Meter} models are practical meters that make even complex laboratory tasks simple.

You can choose between "intelligent" electrodes connected to DocuClip® and standard electrodes with a BNC connector.

Comprehensive Features - Simple Results

- Graphical display and soft keys
- Easy-to-understand menu-driven prompts in plain language
- Defined function keys for the most common applications; no double-assigned keys
- Fast mode for rapid results
- Automatic recognition of DocuClip®
- Automatic recognition of a variety of temperature probes
- Serial interface for data transfer to computer or printer (Docu-pH⁺_{Meter})
 Data storage capacity for 500 data records
- Data storage capacity for 500 data records (Docu-pH⁺_{Meter})

Give your electrodes an identity. DocuClip® is a unique device that makes an electrode uniquely identifiable, in just seconds. Equipped with built-in memory for calibration data, DocuClip® works together with the Sartorius Docu-pHMeter to store essential electrode specifications over its entire service life.

Electrode data is logged 100% automatically in each measurement, and can be sent to a printer or exported to a computer for further processing.

Specifications

Temperature Measurement	Docu-pH _{Meter}	Docu-pH ⁺ _{Meter}
Temperature measuring range [°C]	-5 105	-5 105
Readability [°C]	0.1	0.1
Accuracy [°C]	± 0.2	± 0.2
Temperature compensation	Automatic or man	ual from -5 ° to 105 °C
Buffer recognition	Automatic: technic	cal buffers, DIN NIST buffers
Calibration points, max. number	3	3
Date time battery-supplied	_	×
Sample IDs	_	×
Calibration reminder	_	×
Complete GLP-compliant record printout	_	×
Memory for measurement data	_	×
Communication with DocuClip®	×	×
Input for pH combination electrodes	BNC	BNC
Input for temperature probes:		
NTC 10 kΩ, NTC 30 kΩ, Pt1000	2.5 mm male jack	plug 2.5 mm male jack plug
RS232C interface	-	×
Dimensions [mm]	89 × 229 × 145	
Weight [kg]	1	1

Specifications

pH Measurement	Docu-pH _{Meter}	Docu-pH ⁺ _{Meter}
Measuring range	-2,000 20,000	-2,000 20,000
Readability	0.001 0.01 0.1 configurable	0.001 0.01 0.1 configurable
Accuracy	± 0.005	± 0.005
mV Measurement		
Measurement range [mV]	-2,000 2,000	-2,000 2,000
Readability [mV]	0.1 1 configurable	0.1 1 configurable
Accuracy [mV]	± 0.2 < 1,000 ± 1 > 1,000	± 0.2 < 1,000 ± 1 > 1,000

Choice of Standard Features

Docu-pH _{Meter}	Order Number	
Measuring instrument incl. electrode retainer arm, technical buffers, AC adapter, operating instructions	Docu-pH	Docu-pH⁺
with electrodes and DocuClip® for unique, 100% traceable data recording		
pH electrodes with:		
Plastic body, refillable, fiber junction,		
NTC 10 kΩ	Docu-pH PT10doc	Docu-pH+ PT10doc
Glass housing, refillable, platinum junction,		D Hillian I
NTC 10 kΩ ■ Plastic body, gel electrolyte,		Docu-pH+ P11doc
fiber junction, NTC 10 k Ω	Docu-pH P12doc	Docu-pH+ P12doc
Plastic body, gel electrolyte,	20ca p 200c	20ca p.: 2aoc
fiber junction	Docu-pH P20doc	Docu-pH+ P20doc
Glass housing, refillable, platinum junction		Docu-pH+ P21doc
with conventional electrodes		
pH electrodes with plastic body, refillable,		
fiber junction, NTC 10 k Ω	Docu-pH P10	Docu-pH+ P10
Glass housing, refillable, platinum junction, NTC 10 kΩ		Docu-pH+ P11
■ Plastic body, gel electrolyte,		Docu-pii ji i i
fiber junction, NTC 10 k Ω	Docu-pH P12	Docu-pH+ P12
■ Plastic body, gel electrolyte, fiber junction	Docu-pH P20	Docu-pH+ P20
Glass housing, refillable, platinum junction		Docu-pH ⁺ P21

$DocuClip^{\circledR}$

... for unique, 100% traceable documentation of calibration for any pH electrodes Initialization by the user with Docu-pH_{Meter} (Docu-pH⁺_{Meter}) required

 $\mathsf{DocuClip}^{\circledR}$

Professional Meter: Multitalented Instruments for the Most Sophisticated Measurement Tasks



pH|mV meters, ion meters, conductivity meters. Four models – with all options to meet the highest requirements.

- Large, backlit multifunctional graphical 5.7" VGA graphical display
- Measuring accuracy to ± 0.1 mV
- Automatic temperature compensation
- Menu-driven prompts in plain language
- Automatic recognition of 26 standard buffers (inc. NIST and DIN)
- Automatic checking of your combination electrode's functionality
- Automatic calibration prompt
- Stability indicator
- Help function always available through softkeys

Clear Functions - Clear Advantages

- Simultaneous display of a measured value and the temperature, also for parallel measurements of the pH and conductivity, for example
- Research-grade i.e. the highest accuracy covering a broad range of concentrations
- Excellent reliability and repeatability of the measured results GLP|GMP|ISO-compliant documentation of the calibrations and results
- Interface port for connecting a printer or a PC



PP-15 pH Meter for pH and ORP Measurements
Higher resolution to guarantee even greater accuracy in electrochemical analysis.



PP-20|pH Meter and Conductivity Meter. In addition to pH measurement, the high-end PP-20 Professional Meter offers research-grade conductivity measurements.



PP-25|pH-meter and lon-selective Meter.
In addition to convenient pH measurement, the PP-25 features the added capability of researchgrade ion-selective analysis for a wide range of concentrations.



PP-50 pH Meter, Ion-selective Meter and Conductivity Meter Combined in a Single Unit. The fully professional PP-50 combines all features of the models presented in this catalog. This convenient Professional Meter is designed for use in a broad range of applications in the electrochemical analysis field.

Specifications

pH Measurement	PP-15	PP-20	PP-25	PP-50
Measuring range	-2,000 20,000	-2,000 20,000	-2,000 20,000	-2,000 20,000
Calibration points, max. number	5	5	5	5
mV Measurement				
Measuring range [mV]	±2,000	±2,000	±2,000	±2,000
Temperature Measurement				
Measuring range [°C]	-5 + 105	-5 + 105	-5 + 105	-5 + 105
Ion-selective Analysis				
Measuring range	_	_	$1.00 \times 10^{-9} \dots 9$	9.99×10^9
Direct potentiometric measurement and incremental modes	_	_	×	×
Calibration points, max. number	-	-	7	7
Conductivity Measurement*				
Measuring range [μS/cm]	_	0.5 20,000	_	0.5 20,000
Specific electrical resistance Measuring range $[\Omega \times cm]$	_	50 2.0 × 10 ⁶	S _	50 2.0 × 10 ⁶
Salinity Measuring range [ppt]	_	0.01 42.0	-	0.01 42.0
NaCl concent Measuring range [ppt]	_	0.01 70.0	_	0.01 70.0
TDS Measuring range [mg/l]	-	0.005 300,000	-	0.005 300,000
Calibration points, max. number	_	5	-	5
Manual temperature input	×	×	×	×
Inputs for pH combination electrodes and ISE	BNC	BNC	2 BNC	2 BNC
Input for conductivity measuring cells	-	DIN	_	DIN
Date & time, non-volatile memory	×	×	x	×
Memory for measuring data	620	620	620	620
Dimensions [mm]	265 × 200 × 1	00		

 $^{^{\}star}$ Specifications based on a cell constant of 2.54 cm

pH mV Meter - Reliability in All Applications





Basic Meter – A Strong Basis Featuring Sartorius Quality Four keys do it all!

The user-friendly prompts and messages guide you fast and reliably through laboratory routines.

PB-11

- Easy 1-key calibration of 1, 2 or 3 calibration points
- Automatic buffer recognition
- Automatic electrode test during calibration
- Automatic temperature compensation
- Clear readout with easy-to-understand symbols and LCD display

Three kits are available with different ranges of equipment:

Meter with electrode retainer arm, technical buffers, AC adapter and operating instructions, as well as:

- Refillable pH electrode, PY-P10, with plastic body and built-in temperature sensor PB-11-P10
- Refillable pH electrode, PY-P11, with glass body and built-in temperature sensor PB-11-P11
- Low maintenance pH electrode, PY-P20, with gel electrolyte PB-11-P20

Specifications

	Basic Meter PB-11
pH Measurement	
Measuring range	-1.99 19.99
Calibration points,	
max. number	3
mV Measurement	
Measuring range in mV	-1,800 +1,800

Temperature Measurement

Measuring range in °C	-5 +105
Input for pH combination electrodes	BNC
Protection class	-
Power supply	AC adapter
Dimensions [mm]	$230\times120\times80$
Weight [g]	1,390

Portable Meter -

Compact Design – Solid Performance It's easy to operate anywhere in the field where you need accurate measurements on the spot.

Portable Meter PT-15 PT-20

- BNC connector (pH, mV, ORP) and DIN connector (conductivity)
- 3 point calibration
- Automatic recognition of buffer sets or cell constants
- Automatic temperature compensation and electrode testing
- Simultaneously displays the measured value and temperature
- Easy to toggle between the measurement modes
- Well protected against water splashes; waterproof rated to IP65
- High operating reliability during portable use thanks to battery indicating icon

Model	Measurement	Electrode Parameters
PT-15	pH, mV, Temp ORP (redox potential)	-
PT-15P	pH, mV, Temp ORP (redox potential)	pH combination electrode Gel electrolyte Plastic body Temperature sensor
PT-20	Conductivity, Temp Salinity, TDS	-
PT-20C	Conductivity, Temp Salinity, TDS	2 Band Conductivity Cell K=1.0 cm ⁻¹ with built in ATC

Sensors for the Highest Quality Measurements

pH|ATC Combination Electrodes – Glass Membrane Electrodes

All pH combination electrodes have an Ag|AgCl reference. The electrodes are supplied with a fixed cable and BNC connector; electrodes with a built-in temperature sensor additionally have a 2.5 mm male jack. All models are optionally available with DocuClip.

Figure No.	Order No.	Construction	Built-in Temperature Sensor	Applica- tion Range pH Value	Application e
1	PY-P10	Plastic body; electrolyte: KCl 3 mol/l; free of silver ions; fiber junction	Yes	0 14	Simple standard applications
2	PY-P11	Glass body; electrolyte: KCl 3 mol/l; free of silver ions; platinum junction; toughened, low-resistance glass	Yes	0 14	All standard applications; are TRIS- compatible
3	PY-P12	Plastic body, gel-filled, fiber junction	Yes	0 14	Simple standard applications
3	PY-P20	Plastic body; gel-filled; fiber junction	No	0 14	Simple standard applications
2	PY-P21	Glass body; electrolyte: KCl 3 mol/l; free of silver ions; platinum junction; toughened, low-resistance glass	No	0 14	All standard applications; are TRIS- compatible
4	PY-P22	Microelectrode (length 110 mm, diameter 5 mm); electrolyte: KCl 3 mol/l; free of silver ions; platinum junction; low-resistance glass	No	0 14	Low sample quantity
5	PY-P23	Flat membrane electrode; glass body; gel-filled; annular gap junction; low-resistance glass	No	2 13	Surface measurements; low sample quantity
6	PY-P24	High-performance electrode; glass body; electrolyte: KCl 3 mol/l, free of silver ions; adjustable sleeve junction for control of the flow rate of the KCl solution; low-resistance glass membrane	No	0 14	Samples with a low ionic concentration; emulsions, suspensions with extreme pH values



ORP Combination (Redox) Electrodes

This type of electrode has an Ag $\left| \text{AgCI reference} \right|$. It is supplied with a permanently attached cable and a BNC connector.

Figure No.	Order No.	Construction	Built-in Temperature Sensor	Application Range pH Value
7	PY-R01	Glass body; porous ceramic junction; Platinum disc (4 mm diameter); electrolyte: KCl 3mol/l; free of silver ions	No	0 14

Conductivity Cells and Multisensor Cell (pH, Conductivity, Temperature)

The conductivity cells are supplied with a permanently attached cord and an 8-pin DIN connector.

Figure No.	Order No.	Recommended Measuring Range	Construction	Application Range pH Value
8	PY-R01	0.5 μS/cm 2,000 μS/cm	4-band conductivity cell (platinum)	Yes
8	PY-C02	0.01 mS/cm 5 mS/cm	4-band conductivity cell (platinum)	Yes
8	PY-C03	1 mS/cm 200 mS/cm	4-band conductivity cell (platinum)	Yes
	PY-C12	1 μS/cm 300,000 μS/cm	4-band conductivity cell (graphite)	Yes
3	PY-PC1	0.01 mS/cm 5 mS/cm pH value 0 14	Combination electrode, 12 mm diameter; 120 mm length; 2-band cell (platinum); pH electrode with gel-filled electrode; temperature sensor	Yes

Ion-selective pH Combination Electrodes

All ion-selective electrodes are combination electrodes. They are supplied with a permanently attached cable and BNC connector.

Figure No.	Order No.	lon	Measuring Range [ppm]	pH Application Range
9	PY-I01	Fluoride (F-)	0.05 500	5 5.5
10	PY-I02	Ammonia (NH ₃)	0.02 17,000	≥ 11
11	PY-I03	Sodium (Na+)	0.02 saturated solution	9 12
9	PY-I04	Chloride (Cl ⁻)	2 35,000	2 12
9	PY-I05	Nitrate (NO ₃ -)	0.4 62,000	2.5 11
9	PY-I06	Potassium (K+)	0.04 39,000	2 12
9	PY-I07	Calcium (Ca ²⁺)	0.2 40,000	2.5 11
9	PY-I08	Silver/sulfide (Ag+/S²-)	0.003 12,000 S ²⁻ 0.01 108,000 Ag ⁺	>12 S ²⁻ 2 8 Ag ⁺

Temperature Compensating Probe

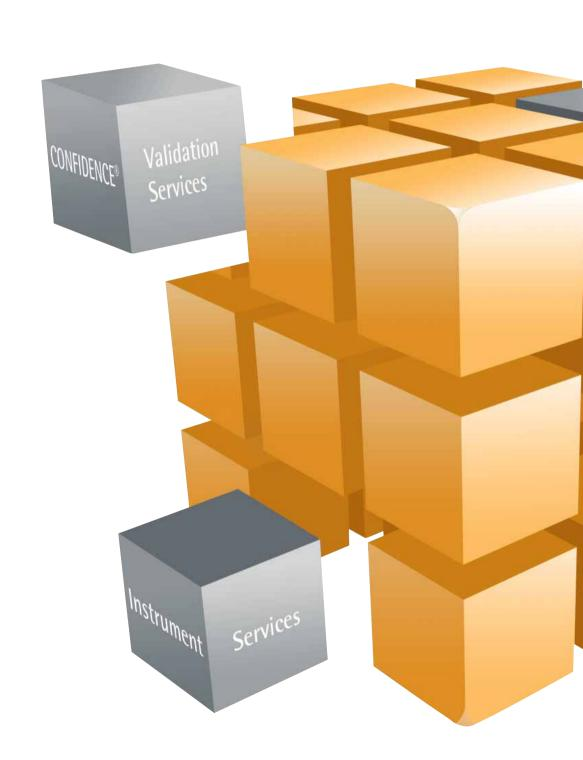
NTC 10 k Ω stainless steel sensor with permanently attached cable and a 2.5 mm male jack.

Figure No.	Order No.	Recommended for	Construction
12	PY-T01	Temperature measurement and automatic temperature compensation – 120 mm length without built-in temperature sensor	Stainless steel body; 4.7 mm diameter

Accessories

	Order Number
Data Printer for Professional Meter and Docu-pH _{Meter} , Docu-pH ⁺ _{Meter}	YDP20-PH
Paper rolls, 5 x 40 m rolls	6906937
Ink ribbon	6906918
pH Buffers	
50 capsules per pack; dissolve contents of each capsule in 100 ml of distilled water	
pH = 4.01 ± 0.02 at 25 °C	PY-Y01
pH = 7.00 ± 0.02 at 25 °C	PY-Y02
pH = 9.00 ± 0.02 at 25 °C	PY-Y03
pH = 10.00 ± 0.02 at 25 °C	PY-Y04
Color-coded buffer solution in practical pump-bottle, eliminates the need for a beaker during calibration, traceable to NIST standards	
pH = 4.00 ± 0.01 at 25 °C, 500 ml	PY-Y21
pH = 4.00 ± 0.01 at 25 °C, 6+90 ml	PY-Y21-6
pH = 7.00 ± 0.01 at 25 °C, 500 ml	PY-Y22
pH = 7.00 ± 0.01 at 25 °C, 6+90 ml	PY-Y22-6
pH = 10.00 ± 0.01 at 25 °C, 500 ml	PY-Y23
Storage Solution, for pH combination electrodes, 500 ml	PY-Y05
Cleaning Solution, pepsin hydrochloric acid, 500 ml	PY-Y06
Electrolyte Solution, KCl (3 mol/l), free of silver ions, 500 ml	PY-Y07
Conductivity Standards, Traceable to NIST Standards	
0.084 mS/cm ± 1.0% at 25 °C (KCl 0.0001 mol/l), 500 ml	PY-Y10
0.147 mS/cm ± 1.0% at 25 °C, (KCl 0.001 mol/l), 500 ml	PY-Y11
1.413 mS/cm ± 1.0% at 25 °C, (KCl 0.01 mol/l), 500 ml	PY-Y12
12.88 mS/cm ± 1.0% at 25 °C, (KCl 0.1 mol/l), 500 ml	PY-Y13
Equipment Qualification – IQ OQ PQ	
Qualification (IQ QQ) pH Meter	8407pH





Services

Instrument Services 398

EXPAND®
Training Courses and Seminars 399

CONFIDENCE®
Validation Services 407

DISCOVER®
Plant, Process and
System Survey 409

INCREASE®
Process Optimization 410



397

Instrument Services







Our Mission is Your Productivity

We are well aware of how important smoothrunning equipment is for efficient production processes and working routines. That is why we at Sartorius offer you our full-scale Instrument Service. This service covers a diverse range of instruments and equipment used in the different applications.

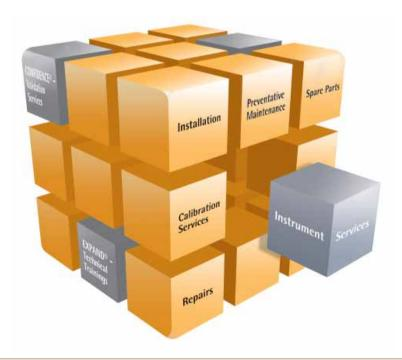
Adherence to cGMP requirements and our ISO 9001:2008 certified Quality Management System ensures that our customers receive services that meet the strictest quality requirements for reliable operation. In today's strongly competitive market, such services play a critical role and require a complex infrastructure to meet the current customer requirements. Accordingly, our organization places great emphasis on the core competence of our service offering. Sartorius has a local presence worldwide. A training department with vast practical experience, highly qualified specialists, well-versed technicians and fast delivery times on replacement parts are not just empty catchphrases, but practiced everyday with every customer by every member of our service staff.

Rely on people with an in-depth knowledge: Count on Sartorius and its Instrument Service Department.

Equipment

Single-source and Full-range. No matter whether a lab balance, a moisture analyser, an air sampler or a bioreactor, we service all of these systems for you.

- FAT and SAT
- Installation
- IQ|OQ support and documentation
- Calibration services
- Preventative maintenance
- Spare parts
- Instrument repairs
- Technical and application support
- Practical and technical operator training



All Details & Global Contacts: www.sartorius-stedim.com/instrument-services

EXPAND®

Training Courses and Seminars

We call it the EXPAND® Technical Training Program. EXPAND® seminars, workshops and courses are integrated into the Sartorius Stedim Biotech service program. These training programs are designed to ensure that each course participant has a proper understanding of the theoretical subject matter and acquires the necessary hands-on, practical skills. The ultimate aim and purpose is to enable technicians and specialists to perform their work safely and efficiently. Continuing education of staff has become one of the many worldwide regulatory requirements. So, to help our customers keep up with the latest standards, we have created EXPAND®, a comprehensive series of technical training courses with a strong emphasis on hands-on, practical exercises. These training programs are essential for all supervisors, managers, operators, technicians and specialists working in R&D, Production and Quality Assurance Departments.

For our current trainings and seminar program please visit us at: www.sartorius-stedim.com/expand

Cell Cultivation Cell Biology

Animal Cell Culture; Mycoplasms; Flow Cytometry; Viability, Cytotoxicity and Proliferation; Virus Detection; Microscopy

Fermentation Cell Culture

From Cryo Culture to Bioreactor; Production of Viruses; Monoclonal Antibodies; Serum-free Cultivation; Bioprocess Control

Downstream Processing

Downstream Processing; Virus Prion Safety

Filtration

Sterilization and Integrity Testing; Filter Optimization and Scale-up; Crossflow Filtration; Single-Use Technologies

Microbiology

Microbiology in the Beverage Industry; Sterility Testing; Light Microscopy in the microbiological Quality Control

Molecular Biology

Cloning and Expression; RNA Technologies; Quantitative Real-time PCR

Proteomics

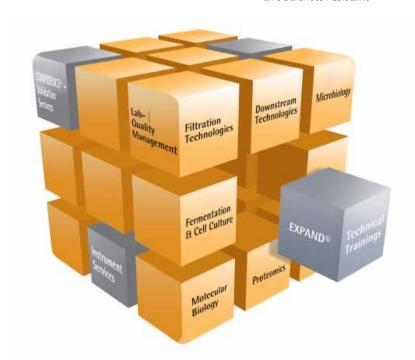
Protein Expression and Purification; ELISA Technologies; Immunhistochemistry and Immunofluorescence; Antibodies in Analysis

Lab-Quality Management

Balances as test divices in QM; Gravimetric Pipette Calibration; Qualification and validation in the cell culture lab

Professional Education

Life Sciences Assistant









Cell Cultivation Cell Biology

862055 Basics of Animal Cell Culture Target group: Technicians and scientists without any or with little previous knowledge, career changers and those returning to work after a career break.

Beginners of cell cultivation often start by looking over the shoulders of their colleagues, who don't have the time during the busy day-to-day routine to teach all the basic principles and background information on each subject in depth. This seminar will teach you the fundamental prerequisites and techniques for everyday work with animal cells and let you establish, optimize and standardize your proprietary cell cultures.

Theoretical Aspects Include:

- Equipping and maintaining a cell culture lab
- Cell cultivation: Composition of media, required additives, culture vessels and disposables, origin of cell lines including the required documentation
- Routine methods in cell cultivation:
 Morphological cell evaluation, handling the microscope, passage|subcultivation, cell counting, viability tests, cryopreservation (freeze|thaw technologies)
- Aseptic techniques and biological contamination

Practical Exercises:

- Inverse microscopy of cells
- Passage|subcultivation, cell counting including viability testing
- Freezing thawing cells
- Detection of contamination

862056 Advanced Course Animal Cell Culture Trouble Shooting

Target group: Technicians and scientists with experience in cell cultivation.

Even in experienced cell culture labs, cell growth problems can crop up suddenly and apparently without reason and affect the sterility or reproducibility of results. This seminar will teach you how to use practicable methods to ensure the quality of your animal cell cultures over the short and long term and solve any emergent difficulties.

Theoretical Aspects Include:

- Detection of poor cell growth and cause analysis, e.g. physiological relationships in the cell culture, effect of media components, material surfaces and cell handling on cell growth
- Biological and chemical contamination: Sources, diagnosis, treatment and prevention
- Required documentation and standardization of cell lines, creating proprietary cell banks (cell banking), viability tests, check lists

Practical Exercises:

- Routine methods as causes for bad cell growth including cryopreservation and viability tests
- Detection of poor cell growth and contaminated cells

Fermentation | Cell Culture Technologies

862077 Basic Course Fermentation | Cell Culture

Target group: Technicians and scientists without any or with little previous knowledge.

This course teaches you the fundamentals of different fermentation systems and how to monitor fermentation to obtain the desired product.

This course covers:

- Chemical and microbiological principles of fermentation
- Basic principles of reactor technique and different fermentation systems (batch and continuous culture)
- Strain maintenance and testing organisms
- Cultivation conditions and growth kinetics
- Measurement and control during fermentation process
- Monitoring In-line controls

862021 High Cell Density Cultivation of Escherichia coli

Target group: Technicians and scientists with basic knowledge of microbiology, cultivation of microorganisms and of molecular biology and who are in charge of managing bioreactors or willing to do this in future.

Small groups will perform high cell density cultivation in the laboratory bioreactor and learn about the related theoretical and practical aspects.

The main aspects include efficient cultivation to obtain high cell densities (High Cell Density Cultivation, HCDC), safe handling of laboratory bioreactors, avoiding sterility problems. Consideration is given to dissolved nutrients and oxygen supply, to balancing equation fundamentals and realization in feeding strategies.

Theoretical and practical aspects include:

- Virtual bioreactor (simulation)
- Laboratory bioreactors, handling, preparation and cell harvesting
- Media composition for high cell density cultivation
- Cultivation strategies
- Feeding profile calculation
- Oxygen demand of growing cells
- Oxygen transfer aspects

862086 Animal Cell Culture Workshop: From Cryo Culture to Bioreactor (Part 1) Target group: Technicians and scientists without any or with little previous knowledge.

This workshop provides you with hands-on training in various cell cultivation systems to enable you to perform every step of the process yourself – from thawing cell cultures (cryo culture) to fermentation in bioreactors (seed train).

Theoretical aspects include:

- Basic principles of cell cultivation and special features of production processes using animal cells
- Media for production
- Cultivation systems for production
- Monitoring and data analysis
- Strategies for scaling-up cultivation

Practical exercises:

- Preparation of re-usable and single-use bioreactors for cell cultivation (autoclaving, in situ-steam sterilization, disposable bioreactors)
- Thawing and cultivation of antibodyproducing CHO cell lines in different cultivation systems
- Aseptic transfer of cell culture during the production process (seed train) and sterile sampling
- Monitoring cell cultivation







Downstream Processing

862087 Animal Cell Culture Workshop: Downstream Processing (Part 2)

Target group: Technicians and scientists without any or with little previous knowledge.

This workshop provides you with hands-on training in different strategies and methods for purification of your products using an antibody producing CHO cell line.

Theoretical aspects include:

- Methods for product purification and critical process parameters
- Development of strategies for proprietary applications
- Virus inactivation and virus removal

Practical exercises:

- Cell harvesting and clarification of the fermentation product by depth filtration and crossflow filtration (microfiltration)
- Purification using column chromatography, membrane chromatography, ultrafiltration (crossflow filtration)
- Removal of contaminants by membrane chromatography
- Quantification and quality control
- Scale up strategies

Filtration

862024 Sterilization and Integrity Testing of Membrane Filters

Target group: Technicians and scientists with or without previous knowledge.

In this training course, participants learn theoretical knowledge and practical skills in handling the filters employed for sterile filtration.

The theoretical aspects include:

- Basic principles of filtration
- Depth filters membrane filters
- Hydrophobic hydrophilic filters
- Retention mechanisms
- Integrity testing of membrane filters
- Regulatory requirements
- Integrity testing methods
- Testing equipment
- Physical theoretical principles of steam sterilization of filter lines

Practical exercises:

- Manual determination of bubble point diffusion
- Automated integrity testing
- Bubble point test diffusion test
- Integrity testing of hydrophobic filters using the water intrusion test (WIT)
- Trouble shooting
- Hands-on exercises for in-line steam sterilization of filter cartridges

862037 Filter Optimization and Scale-up

Target group: Technicians and scientists without any or with little previous knowledge.

There is always room for improvement in any process. Reducing costs per liter, improving yield and implementing efficient process times while increasing product and process reliability are the major success factors for any company. This course can help you to find the optimal process solution for your specific application. Theoretical aspects include:

- Depth and membrane filter
- Construction and formats
- Filter clogging mechanisms
- Selection of pre- and final filter materials
- Evaluation of the test results

Practical exercises:

- Constant flow and constant pressure trials
- Pre- and final filter optimization trials
- Small scale filterability trials
- Confirmation of test results with small pleated filter elements
- Introduction to Zero-T software
- Scale up calculations

862008 Crossflow Filtration

Target group: Technicians and scientists with or without previous knowledge.


This course is designed to give participants state-of-the-art knowledge about GMP-compliant processing using crossflow filtration.

Theoretical aspects include:

- Crossflow filtration theory
- Membrane characterization | membrane selection
- Factors influencing performance
- Scale up
- Operating conditions
- Cleaning-in-place (CIP)
- Steaming-in-place (SIP)
- Integrity testing
- Applications in biotechnology

Practical exercises:

- Operational set-up of the systems
- Determination of clean water flux
- Cell retention by microfiltration (model solution)
- Concentration of a protein solution by ultrafiltration
- Removal of low-molecular weight contaminants by diafiltration
- Cleaning
- Demonstration of steaming-in-place (optional)



Microbiology

862001 Basic Course Microbiology

Target group: Technicians and scientists without any or with little previous knowledge, career changers and those returning to work after a career break.

Theoretical aspects include:

- Introduction to microbiology
- Growth conditions
- Microbiological detection methods
- The microbiological lab
- Microbiological examination of water and drinking water: Regulations and methods
- Introduction to personnel hygiene

Practical exercises:

- Introduction to microbiological work
- Pour plate, streak plate
- Sample filtration run with various media: water, particulate media, oil-containing media
- Evaluation of different growth samples

862034 Sterility Testing

Target group: Technicians and scientists with previous knowledge.

"Because sterility testing is a very exacting procedure, where asepsis of the procedure must be ensured for a correct interpretation of results, it is important that personnel be properly trained and qualified" USP <71>.

This workshop is designed to give participants theoretical knowledge and practical experience in the handling of sterility testing in clean rooms and isolators.

Theoretical aspects include:

- Sterility testing
- Regulation and guidance
- Sterility test methods | test limitations
- Validation
- Interpretation of sterility test results
- Microbial identification of isolates recovered from a sterility test
- Microbiological monitoring
- Sterility test isolators
- Standards and regulations
- Design
- H₂O₂ decontamination

Practical exercises:

- Sterility testing of different sterile products (LVPs|SVPs|ampoules|antibiotics| syringes|medical devices)
- Performing sterility test in isolators
- Visual inspection and evaluation of sterile test samples

Molecular Biology

862042 Molecular Biology

Target group: Technicians and scientists without any or with little previous knowledge, career changers and those returning to work after a career break.

In this seminar, you will learn the basic theory and practice of molecular biological methods. After completing this seminar, you will know how the latest methods for DNA and RNA analysis work and be able to apply them in your own lab.

Practical exercises:

- DNA isolation and analysis: Isolation of DNA from different sources, concentration measurement, restriction digestion and analysis in agarose gel (gel electrophoresis)
- RNA isolation and analysis: handling and quality assessment of RNA
- Establishing and optimizing a PCR
- Controls and trouble shooting

Proteomics

862052 Proteins:

Isolation, Purification and Analysis Target group: Technicians and scientists

larget group: Technicians and scientists without any or with little basic knowledge, career changers and those returning to work after a career break.

Proteins have variable biochemical structures preventing them from being isolated and purified according to a standard protocol. This turns every new target protein into a new challenge for experimenters.

Theoretical aspects include:

- Biochemical properties of proteins like structure, function, modification and stability
- Protein isolation and purification techniques like ion exchange and affinity chromatography, gel filtration, protein precipitation, ultrafiltration and gel electrophoresis including staining
- Immunological methods like Western Blot and ELISA

Practical exercises:

- Liquid chromatographic purification methods
- Isolation of a recombinant fusion proteins
- Protein quantification
- Separation and analysis using SDS-PAGE, staining of polyacrylamide gels (e.g. Coomassie and silver), Western Blot

862053 Advanced Course Protein Expression and Purification

Target group: Technicians and scientists with previous knowledge.

Even the most experienced users repeatedly encounter unanticipated difficulties with the expression and purification of natural and recombinant proteins. In this course you will learn the important practical aspects in protein expression and purification, alternative strategies will be discussed.

This course covers:

- Production of native and recombinant proteins: Expression systems, their advantages and disadvantages (quantity and quality of proteins, glycosylation and other protein modifications)
- Biochemical characteristics of protein purification and processing, recombinant tags for purification
- Protein processing: How buffers, temperature and detergents influence the stability, solubility and aggregation behavior of purified proteins
- Optimization of process sequences including trouble shooting









Lab-Quality Management

862601 Balances as Inspection, Measuring and Test Equipment in the QM System

Target group: Lab managers, users and quality assurance staff working in production and control.

The incorporation of balances into quality assurance systems (e.g. DIN EN 9000:2000, GMP, GLP, ISO 17025) is of key importance. Balances used as inspection, measuring and test equipment must be tested at appropriate intervals to ensure their proper functioning and process capability; test results must be documented in suitable form.

This course covers:

- Definition of terms, interpretation of metrological data
- Proper selection and correct handling of balances and calibration weights
- Detecting and minimizing factors affecting balances and weighing samples
- Practical measurements on laboratory balances and industrial scales under supervision
- Inspection, measuring and test equipment monitoring: the specific requirements of DIN EN ISO 10012
- Equipment qualification DQ, IQ, OQ, PQ
- The use of non-automatic balances and balances in legal metrology
- DKD weights, weight testing and certification
- Calculating the DKD measurement uncertainly on electronic balances
- Determining the minimum sample quality according to the USP

862602 Calibrating Pipettes

Target group: Lab techs and staff responsible for quality assurance.

This course teaches practical knowledge on the subject of pipette calibration, weighing technology and volumetric measurement. After the course, participants will be able to calibrate piston-operated pipettes on their own. You can bring your own pipettes and calibrate them!

Gravimetric calibration of piston-operated pipettes within the scope of inspection, measuring and test equipment monitoring according to DIN EN ISO 8655.

This course covers:

- Basics of gravimetrical pipette calibration
- DIN EN ISO 8655 Implementing the standard
- Selection and proper handling of balances as inspection, measuring and test equipment
- Setting up a calibration workplace, minimizing interference factors
- Practical preparation and performance of calibrations
- Working with different types of calibration software
- Documenting and evaluating calibration results
- Criteria for inspection, measuring and test equipment monitoring
- Establishing test intervals, traceability, documentation
- Handling and cleaning pipettes

CONFIDENCE® Validation Services

Focus on regulatory compliance, time to market and cost efficiency with CONFIDENCE®.

We respect our customers' individuality. The diversity of today's manufacturing processes on a global scale requires an approach which considers the critical success factors for each company scenario.

You can relax knowing that your needs are being met with our risk-based validation strategies. We work in partnership with you to develop the appropriate test scope based on a risk assessment for processing and packaging materials used.

Whether you conduct conventional manufacturing in a stainless steel environment or implement single-use fluid management, we will test any and all process components, regardless of the manufacturer.

Various regulations for pharmaceutical products call for monitoring of impact factors on the drug product's safety and efficacy. This includes the evaluation of possible contaminants such as bacteria, toxic substances or particles but also verification of adsorption effects of drug product components to fluid contact surfaces.

We will help interpreting the regulatory documents which are the basis for your business and define applicable test conditions for your product formulation based on your actual process conditions.

Confidentiality is taken seriously when we interact with you regarding:

- Risk assessment consultancy
- Grouping | bracketing support
- Customized validation protocol development





Complete Your Testing Requirements with CONFIDENCE® Validation Services Our program includes but is not limited to:

Microbiological studies	Filter elementsSingle-use fluid management containersSterility Test Validation Support
Physico-chemical studies	Filter elementsSingle-use fluid management containers
Extractables Leachables studies	■ Filter elements
Analytical Techniques used include e.g. NVR, TOC, HPLC-UV, GC-MS, LC-MS, LC-MS-MS, LC-Q-tof, FTIR, ICP-MS, ICP-OES	 Single-use fluid management containers and assemblies Freeze and thaw bags Mixing systems Transfer systems Tubing connectors gaskets Polymer-based syringes vials ampoules



Explore Your Possibilities: www.sartorius-stedim.com/confidence

bottles (including labels, ink or glue)

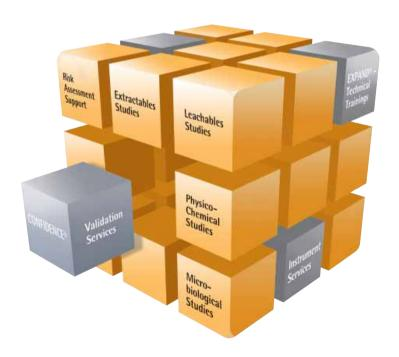
Benefit from the expertise supplied by our specialists:

- Science-driven consulting services
- Long history of regulatory expertise
- Unique product and process specific test approach
- In-depth knowledge of actual drug product testing
- Pioneers with polymer and elastomer extractables | leachables knowledge
- Modern state-of-the art laboratories
- Fast turnaround by effective and dedicated project management

Thinking globally and acting locally – we are where you need us with the same degree of competence, reliability and focus on your critical success factors.

Make the choice that helps bring your products to market rapidly – on time, every time. Ask us about our 30-day commitment program.

We continue to lead and innovate in the field of validation studies.



Explore Your Possibilities: www.sartorius-stedim.com/confidence

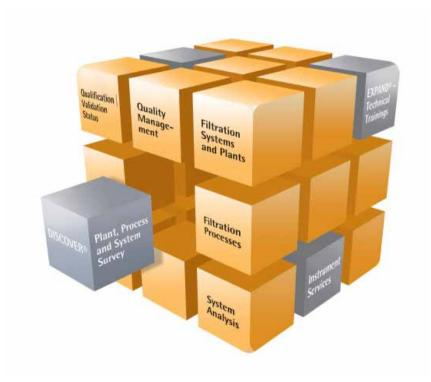
DISCOVER® Plant, Process and System Survey

There is room for improvement in any process. Within the scope of our DISCOVER® service segment, the following areas|aspects are competently and critically analyzed:

- Quality management system
 Filter handling, ranging from incoming inspection, storage in the warehouse and use, to disposal
- Filtration systems and plants Filtration processes
- System analysis for preventive maintenance
- Qualification | Validation status

The results of a DISCOVER® survey and analysis and specific suggestions for improvement will be documented in a comprehensive report for you.





www.sartorius-stedim.com/discover

INCREASE® Process Optimization



There's always room for improvement in any process. An INCREASE® study will systematically implement the potential identified by process analysis to achieve maximum yields. Use the extensive application know-how of our specialists.

Process Development and Optimization

The INCREASE® process optimization program supports a wide variety of aspects of your business activities – technical, organizational and GMP compliance. Within the scope of technical process development and optimization, our specialists understand that achieving high yields and efficient process times are the key to success.

Benefit from the expertise provided by our specialists:

- Selection of the optimal filtration material
- Performance of filterability studies
- Development support for purification processes
- Sizing and designing of production-scale plants – scale-up
- Technical consultation for perfusion reactors

Scale-up Technology Transfer

Converting from pilot to process scale and transferring technology to another location require considerable organizational and communication efforts for a certain time. Moreover, the requirements of the particular regulatory authorities and GMP standards have to be complied with.

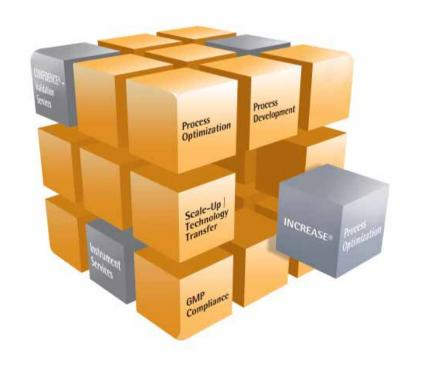
Let Sartorius Stedim Biotech reduce your effort:

- You take a make-or-buy decision
- For all the rest of the details, we offer our full support together with our BioPharm-Alliance partners

GMP Compliance

Lack of familiarity or non-compliance with GMP requirements represents a business risk. Together with our BioPharm-Alliance partners, we can help to minimize your risk by offering support in the following areas:

- Optimization of quality or process control
- Corrective actions guidance
- Optimization of approval procedures
- Post-approval change support
- Preparation for inspections



www.sartorius-stedim.com/increase



Sartorius Stedim Biotech Sales & Service Contact

Europe

Germany

Sartorius Stedim Biotech GmbH August-Spindler-Strasse 11 37079 Goettingen

Phone +49.551.308.0 Fax +49.551.308.3289

www.sartorius-stedim.com

Sartorius Stedim Systems GmbH Schwarzenberger Weg 73–79 34212 Melsungen

Phone +49.5661.71.3400 Fax +49.5661.71.3702

www.sartorius-stedim.com

France

Sartorius Stedim Biotech S.A. ZI Les Paluds Avenue de Jouques – BP 1051 13781 Aubagne Cedex

Phone +33.442.845600 Fax +33.442.845619

Sartorius Stedim France SAS ZI Les Paluds Avenue de Jouques – CS 71058 13781 Aubagne Cedex

Phone +33.442.845600 Fax +33.442.846545

Austria

Sartorius Stedim Austria GmbH Franzosengraben 12 A-1030 Vienna

Phone +43.1.7965763.18 Fax +43.1.796576344

Belgium

Sartorius Stedim Belgium N.V. Leuvensesteenweg, 248/B 1800 Vilvoorde

Phone +32.2.756.06.80 Fax +32.2.756.06.81

Denmark

Sartorius Stedim Nordic A/S Hoerskaetten 6D, 1. DK-2630 Taastrup

Phone +45.7023.4400 Fax +45.4630.4030

Hungary

Sartorius Stedim Hungária Kft Kagyló u. 5 2092 Budakeszi

Phone +36.23.457.227 Fax +36.23.457.147

Italy

Sartorius Stedim Italy S.p.A. Via dell'Antella, 76/A 50012 Antella-Bagno a Ripoli (FI)

Phone +39.055.63.40.41 Fax +39.055.63.40.526

Netherlands

Sartorius Stedim Netherlands B.V. Edisonbaan 24 3439 MN Nieuwegein

Phone +31.30.6025080 Fax +31.30.6025099

Poland

Sartorius Stedim Poland Sp. z o.o. ul. Wrzesinska 70 62-025 Kostrzyn

Phone +48.61.647.38.40 Fax +48.61.879.25.04

Spain

Sartorius Stedim Spain SA C/Isabel Colbrand 10, Oficina 70 Poligono Industrial de Fuencarral 28050 Madrid

Phone +34.90.2110935 Fax +34.91.3589623

Switzerland

Sartorius Stedim Switzerland AG Ringstr. 24 a 8317 Tagelswangen

Phone +41.52.354.36.36 Fax +41.52.354.36.46

ПΚ

Sartorius Stedim UK Limited Longmead Business Park Blenheim Road, Epsom Surrey KT19 9 QQ

Phone +44.1372.737159 Fax +44.1372.726171

America

Argentina

Sartorius Argentina S.A. Int. A. Avalos 4251 B1605ECS Munro Buenos Aires

Phone +54.11.4721.0505 Fax +54.11.4762.2333

Brazil

Sartorius do Brasil Ltda Av. Dom Pedro I, 241 Bairro Vila Pires Santo André São Paulo Cep 09110-001

Phone +55.11.4451.6226 Fax +55.11.4451.4369

Mexico

Sartorius de México S.A. de C.V. Circuito Circunvalación Poniente No. 149 Ciudad Satélite 53100 Naucalpan, Estado de México

Phone +52.5555.62.1102 Fax +52.5555.62.2942

USA

Sartorius Stedim North America Inc. 5 Orville Drive Bohemia, NY 11716

Toll-Free +1.800.368.7178 Fax +1.631.254.4253

Sartorius Stedim SUS Inc. 1910 Mark Court Concord, CA 94520

Phone +1.925.689.6650 Toll-Free +1.800.914.6644 Fax +1.925.689.6988

Sartorius Stedim Systems Inc. 201 South Ingram Mill Road Springfield, MO 65802

Phone +1.417.873.9636 Fax +1.417.873.9275

Asia Pacific

Australia

Sartorius Stedim Australia Pty. Ltd. Unit 5, 7-11 Rodeo Drive Dandenong South Vic 3175

Phone +61.3.8762.1800 Fax +61.3.8762.1828

China

Sartorius Stedim Beijing Representative Office No. 33, Yu'an Road, Airport Industrial Zone B, Shunyi District Beijing 101300

Phone +86.10.80426516 Fax +86.10.80426580

Sartorius Stedim Shanghai Represantative Office Room 618, Tower 1, German Centre, Shanghai, PRC., 201203

Phone +86.21.28986393 Fax +86.21.28986392.11

Sartorius Stedim Guangzhou Office Room 704, Broadway Plaza, No. 233–234 Dong Feng West Road Guangzhou 510180

Phone +86.20.8351.7921 Fax +86.20.8351.7931

India

Sartorius Stedim India Pvt. Ltd. #69/2-69/3, Jakkasandra Kunigal Road, Nelamangala Tq Bangalore – 562 123

Phone +91.80.4350.5361 Fax +91.80.4350.5253

Japan

Sartorius Stedim Japan K.K. KY Building, 8–11 Kita Shinagawa 1-chome Shinagawa-ku Tokyo 140-0001

Phone +81.3.3740.5407 Fax +81.3.3740.5406

Malaysia

Sartorius Stedim Malaysia Sdn. Bhd. Lot L3-E-3B, Enterprise 4 Technology Park Malaysia Bukit Jalil 57000 Kuala Lumpur

Phone +60.3.8996.0622 Fax +60.3.8996.0755

Singapore

Sartorius Stedim Singapore Pte. Ltd. 1 Science Park Road, The Capricorn, #05-08A, Singapore Science Park 2 Singapore 117528

Phone +65.6872.3966 Fax +65.6778.2494

Sartorius Mechatronics Sales & Service Contact

For further contacts, visit www.sartorius-mechatronics.com

Europe

Germany

Sartorius Weighing Technology GmbH Weender Landstrasse 94–108 37075 Goettingen

Phone +49.551.308.0 Fax +49.551.308.3289

info.mechatronics@sartorius.com www.sartorius-mechatronics.com

Sartorius Mechatronics C&D GmbH & Co. KG. Am Gut Wolf 11 52070 Aachen

Phone +49.241.1827.0 Fax +49.241.1827.213

Sartorius Mechatronics T&H GmbH Meiendorfer Strasse 205 22145 Hamburg

Phone +49.40.67960.303 Fax +49.40.67960.383

Austria

Sartorius Mechatronics Austria GmbH Franzosengraben 12 1030 Wien

Phone +43.1.7965760.0 Fax +43.1.7965760.24 info.austria@sartorius.com

France & Suisse Romande

Sartorius Mechatronics France SAS 4, rue Emile Baudot 91127 Palaiseau Cedex

Phone +33 (0) 1 69 19 21 00 Fax +33 (0) 1 69 20 09 22

service.client@sartorius.com www.sartorius-mechatronics.fr

Belgium

Sartorius Mechatronics Belgium N.V. Leuvensesteenweg, 248/B 1800 Vilvoorde

Phone +32.2.756.06.71 Fax +32.2.253.45.95

info.belgium@sartorius.com www.sartorius.be

Hungary

Sartorius Mechatronics Hungária Kft. Kagyló u. 5. 2092 Budakeszi

Phone +3623.457.227, 457.228, 457.148 Fax +3623.457.147

mechatronika@sartorius.hu www.sartorius-mechatronics.com

Ireland

Sartorius Mechatronics Ireland Limited Unit 41, The Business Centre Stadium Business Park Ballycoolin Road Dublin 11

Phone +353-(0)1-8089050 Fax +353-(0)1-8089388

info.ireland@sartorius.com www.sartorius-mechatronics.ie

Italy

Sartorius Mechatronics Italy S.r.l. Uffici di Milano Viale A. Casati, 4 20053 Muggiò (Milan)

Phone +39.039.46591 Fax +39.039.465988

info@sartorius.it

www.sartorius-mechatronics.it

Netherlands

Sartorius Mechatronics Netherlands B.V. Edisonbaan 24 3439 MN Nieuwegein Phone +31.30.6053001 Fax +31.30.6052917

weegtechniek.nl@sartorius.com

Poland

Sartorius Mechatronics Poland Sp. z o.o. ul. Wrzesinska 70 62-025 Kostrzyn

Phone +48.61.6473830 Fax +48.61.6473839 info.pl@sartorius.com

www.sartorius-mechatronics.pl

Spain

Sartorius Mechatronics Spain S.A.U. Offices in Madrid: c/ Isabel Colbrand, 10–12, of. 70 28050 Madrid

Phone +34.91.358.60.94 Fax +34.91.358.84.85

Sartorius Mechatronics Spain S.A.U. Offices in Barcelona: C/Marcus Porcius, 1 (Edificio BCIN) Polígon Les Guixeres s/n 08915 - Badalona Barcelona - Spain

Phone +34.902.123.367 Fax +34.91.358.96.23

spain.weighing@sartorius.com www.sartorius-mechatronics.es

Switzerland

Sartorius Mechatronics Switzerland AG Ringstrasse 24a 8317 Tagelswangen (ZH)

Phone +41.44.746.50.00 Fax +41.44.746.50.50

mechatronics.switzerland@sartorius.com

U.K.

Sartorius Mechatronics UK Ltd. Longmead Business Centre Blenheim Road, Epsom Surrey. KT19 9QQ

Phone +44.1372.737102 Fax +44.1372.729927

uk.customerservice@sartorius.com www.sartorius-mechatronics.co.uk

America

Argentina

Sartorius Argentina S.A. Int. A. Ávalos 4251 B1605ECS Munro Buenos Aires

Phone +54.11.4721.0505 Fax +54.11.4762.2333 sartorius@sartorius.com ar

Brazil

Sartorius do Brasil Ltda. Av. D. Pedro I, 241 Vila Pires – Santo André São Paulo 09110-001

Phone +55.11.4451.6226 Fax +55.11.4451.4369 sartorius@sartorius.com.br

Canada

Sartorius Mechatronics Canada 2179 Dunwin Drive #4 Mississauga, ON L5L 1X2

Phone +1.905.569.7977 Toll-Free +1.800.668.4234 Fax +1.905.569.7021 sales.canada@sartorius.com

Mexico

Sartorius de México S.A. de C.V. Circuito Circunvalación Poniente No. 149 53100, Satélite Estado de México, México

Phone +5255.5562.1102 Fax +5255.5562.2942

sartorius@sartomex.com.mx

USA

Sartorius Mechatronics Corporation 5 Orville Drive Bohemia, NY 11716

Phone +1.631.254.4249 Toll-free +1.800.635.2906 Fax +1.631.254.4253 wt.sales@sartorius.com

Asia | Pacific

Australia

Sartorius Mechatronics Australia Pty Ltd. Unit 5, 7-11 Rodeo Drive Dandenong South Vic 3175

Phone +61.3.8762.1800 Fax +61.3.8762.1828

info.Australia@Sartorius-Stedim.com

China

Sartorius Scientific Instruments (Beijing) Co., Ltd. Konggang Industrial Zone B No. 33 Yu'an Road 101300 Beijing, Shunyi District

Phone +86.10.8042.6300 Fax +86.10.8042.6486

ssil@sartorius.com www.sartorius.com.cn

Hong Kong

Sartorius Mechatronics Hong Kong Ltd. Unit 1012, Lu Plaza 2 Wing Yip Street Kwung Tong Kowloon, Hong Kong

Phone +852.2774.2678 Fax +852.2766.3526

enquiry.hongkong@sartorius.com www.sartorius-mechatronics.com.hk

India

Sartorius Mechatronics India Pvt Ltd. # 69/2 & 69/3, Jakkasandra, Kunigal Road, Nelamangala Tq Bangalore-562 123

Phone +91.80.4350.5250/51/52 mechatronics-india@sartorius.com

Japan

Sartorius Mechatronics Japan K.K. 8-11, Kita-Shinagawa 1-chome Shinagawa-ku Tokyo 140-0001

Phone +81.3.3740.5408 Fax +81.3.3740.5406 info@sartorius.co.jp www.sartorius.co.jp

Philippines

Sartorius Mechatronics Philippines, Incorporated

Unit 20-A The World Centre Building 330 Senator Gil Puyat Avenue Makati City Philippines 1209

Phone +632.8640929 Fax +632.8640932

enquiry.philippines@sartorius.com www.sartorius-mechatronics.com.ph

Singapore

Sartorius Mechatronics Singapore Pte. Ltd. 1 Science Park Road #05-08A The Capricorn Singapore Science Park II Singapore 117528

Phone +65.6872.3966 Fax +65.6778.2494

enquiry.singapore@sartorius.com

South Korea

Sartorius Mechatronics Korea Ltd. Yangjae B/D 4, 5F 209-3, Yangjae-Dong, Seocho-Ku 137-893 Seoul, Korea

Phone +82.2.575.6945 Fax +82.2.575.6949 enquiry.korea@sartorius.com

www.sartorius.co.kr

Thailand

Sartorius Mechatronics Thailand Co. Ltd. No. 129 Rama IX Road Huaykwang Bangkok 10310

Phone +66 2643.8361 Fax +66 2643.8367

enquiry.thailand@sartorius.com www.sartorius-mechatronics.co.th

Index by Application | Product Name

Application Product Name Page	Application Product Name Page	Application Product Name Page
24-Well Ultrafiltration 131, 133	arium® Pressure Tanks 267, 281	Chemical-resistant PTFE Holders 19, 88
25 mm Glass Holder 19, 113	arium® pro Ultrapure 284 ff.	
25 mm Stainless Steel Filter Holder 19, 60, 86, 111	arium® RO 61316 267, 273 ff.	Chemical Resistant RC-Membrane Filters, Type 184 19, 22
47 mm Stainless Steel	arium [®] Water Guard 267, 288	Combisart® 17, 197, 224,
Filter Holder 19, 87, 112	Automatic Mass Comparators and Robots 375, 376	226, 228, 229, 231 ff., 237,
50 mm Glass Holder 19, 49	20paatots aa 1.00000	239 ff., 245
142 mm Stainless Steel Holder 19, 92, 93	BACTair [™] 197, 199, 201	CONFIDENCE® 397, 407, 408 Cubis® 329 ff., 344 f., 349 ff., 354
	Bags for Fluid Handling 261 ff.	
Accessories for Mass Determination 375, 378	Biosart® 100 Monitors 17, 197, 223 f., 231, 235 f.	CultiFlask® 50 Disposable Bioreactor 289, 294
Accessories for Pressure	Biosart® 100 Nutrient Media 197, 225	DISCOVERS
Filtration Units 19, 96	Biosart® 250 Funnels 17, 197,	DISCOVER® 397, 409
Accessories for Ready-to-Use Minisarts® 19, 46	230, 231, 236	DocuClip® 387 ff.
Accessories for the	Biostat® Aplus 289, 305	Docu-pHMeter 388, 389, 395
MD8 Air Samplers 197, 202	BIOSTAT® Bplus 289, 305 ff.	
Accessories for Vacuum Filter Holders 19, 53, 245	Bluetooth® Wireless Technology 346, 347, 349	Electric Vacuum Pumps 197, 247
	whichess recliniology 540, 547, 545	Eliminate Static Electricity 329, 352
Accessories for Weights (YAW) 375, 385		EXPAND® 397, 399 ff.
Accessories	CELLine 289, 295	
MA35 MA100 MA150 357, 365	Cellulose Nitrate (Cellulose Ester) and	Filter Integrity
Air Gas Filtration 11, 14, 19, 113, 115	Cellulose Acetate Membrane	Testing Systems 19, 317 ff.
AirPort MD8 Battery 19, 197, 199	Filters, White, Individually, Sterile Packaged 197	Filter Papers 19, 122, 123
Air Sampler 197 ff., 201	Cellulose Nitrate	Filtration Systems
Analytical Balances 333, 341,	(Cellulose Ester) Membrane Filters Gridded, Individually,	with Pressure Tanks 19, 97, 98, 100
343, 350	Sterile Packaged 197	Flexboy® Bags 261 ff.
arium® 613AOV 267, 272	Cellulose Nitrate (Cellulose Ester) Membrane	
arium® 613CPF05V 267, 279	Filters, Gridded,	Gelatine Membrane Filters 17, 197,
arium® 613CPM4V 267, 280	Non-Sterile Packaged 197	200, 203
arium® 613L 267, 270 ff.	Cellulose Nitrate (Ester) Membrane Filters, Type 113 24	Glass Fiber Prefilters 19, 30
arium® 615DI 267, 269	Centrisart® 12, 13, 131, 136	Gridded Membrane Filters from Cellulose Nitrate (Cellulose Ester) 197, 205
arium® 615S 267, 268	CERTOMAT® Panahtan Shakars 200, 200	(351141035 23561)
arium® basic Ultrapure 267, 282 f.	Benchtop Shakers 289, 290	
arium® Cartridge Kits 267, 287	CERTOMAT® Incubation Shakers 289, 291	High Flow Rate Minisart® Syringe Filters 19, 34
arium® EDI 61215 267, 276 ff. , 280	Chemical Compatibility 19, 124 ff.	Homogenizers 290, 291, 313 ff.

Application Product Name Page	Application Product Name Page	Application Product Name Page
Hydrophobic PTFE Membrane	RC-membranes 19, 36	Sartobran® P MidiCaps® 19, 64 f., 75
Filters, Type 118 19, 27, 109	Minisart® SRP 12, 19, 39	Sartocheck® 3 plus 317, 319, 320
INODEACE® 007 440 444	Modular Assembly System 19, 95	Sartocheck® 4 MultiUnit 317, 324 f.
INCREASE® 397, 410, 411		Sartocheck® 4 plus 317, 321 ff., 327
Instrument Services 397, 398	Nutrient Pad Sets 17, 217 ff.	Sartocheck® mini 317, 318
Laboratory Centrifuges 313, 316	OEM Products 329, 355, 356	Sartoclear® P Depth Filter Capsules 19, 83
Low Adsorption Cellulose	OLIM Floudets 529, 555, 556	Sartocon® Slice 13, 19, 116 ff.
Acetate Membrane Filters, Type 111 19, 20	pH mV Meter 387, 392	Sartoflow® Slice 200 19, 121
Low-Cost Polycarbonate Holder 19, 85	PMD320PA and PMD325PA 357, 370 f.	Sartofluor® MidiCaps 19, 75, 107, 108
	PMD500 357, 359, 372 ff.	Sartofluor® Mini Cartridges 14, 19, 113, 114
Manual Mass Comparators 375, 377	PMD500 Series	Sartoguard PES 19, 59, 61, 62
Metrological Weight Sets 375, 380	Process Analyzer 357	SartoJet Pump 19, 117
mg Weights 375, 382	Polyamide Membrane Filters 19, 26	Sartolab [®] P20 15, 19, 56,
Microbalances 333, 336, 338, 350	Polycarbonate Holders 19, 51, 52	57, 97, 101
Microsart® Combi.jet 197, 228, 229, 231, 232, 236 ff.	Polycarbonate Track-Etch- Membrane Filters, Type 230 19, 29	Sartolab [®] P20 plus 15, 19, 56, 57
Microsart® e.motion 16, 197, 206, 207, 217 ff., 239 f.	Polyethersulfone Membrane Filters, Type 154 19, 23	Sartolab® RF BT 19, 47, 60 Sartopore® 2 19, 58, 59, 66 ff.,
Microsart® @filter 100 16, 197,	Precision Balances Talent 329, 342	183, 185, 274, 276, 277, 283, 286
226 f., 231, 236 f.	Premium Microbalance ME36S 329, 336	Sartopore® 2 150 19, 66, 183, 185, 274, 276 f.,
Microsart [®] @filter 250 197, 226 f.	Premium	283, 286
Microsart® Funnel 100 197, 228, 229, 236	Ultramicrobalances 329, 336	Sartopore® 2 300 19, 66
Microsart® Funnel 250 197, 228, 229	Professional Meter 387, 390 f., 395	Sartopore [®] 2 Sterilizing Grade MidiCaps [®] 19, 67
MidiCaps [®] 19, 64, 66 ff., 107 f.	Re-usable 13 mm Syringe	Sartopore® 2 XLG 0.2 μm 19, 59, 73
Midisart® 2000 14, 19, 104, 105	Filter Holders 19, 41	Sartopore® 2 XLI 0.2 μm 19, 59, 69 f.
Midisart® BV 14, 19, 106	Re-usable 25 mm Syringe Filter Holders 19, 43	Sartorius Density Determination 329, 351
Mini Filter Cartridges 19, 81	Re-usable Sterility Test System 197, 259	Sartorius LMA200PM 357, 366 ff.
Minisart® 0.2 μm Syringe Filter 19, 33	Safety Weighing Cabinet	Sartorius LMA321
Minisart® 0.2 μm Syringe Filter Holders 19, 33	SWC 329, 348 ff.	and 316 357, 368 f.
Minisart® RC 12, 19, 36, 39	Sartobind [®] 168, 169, 187 ff.	Sartorius MA35 357, 360
Minisart® RC Units with	Sartobran® P 150 15, 19, 60	Sartorius MA100 357, 362
Hydrophilic, Solvent-resistant	Sartobran® P 300 19, 60	Sartorius MA150 357, 361

Index by Application | Product Name

Application Product Name Page	Application Product Name P	Page Application Product Name Page
Sartorius	Vivacon® 2 131, 166,	167 (YCW) 375, 382, 383
Pipette Calibration 329, 353	Vivacon® 500 131, 164,	165 (YCW8) 375, 384
Sartorius PMD320PA 357, 370, 371	Vivaflow 50 13, 131, 156,	157
Sartorius PMD320PA and PMD325PA 357	Vivaflow 200 13, 131, 158,	
SartoScale 19, 58, 83,	Vivapore Solvent	
School Kit 197, 254	Absorption Concentrators 131,	160
SENSOLUX® 289, 291, 296, 301 ff.		
Sensors 286, 387, 393, 394	Vivapure® 131, 147, 170, 171, 17	
Single-use Bioreactors 308 ff.	VivaSpec 131,	186
Specifications PMD500 373	Vivaspin 2 13, 131, 134,	135
Stainless Steel Holder 19, 43, 90 ff., 96, 120	Vivaspin 4 13, 131, 137,	138
Standard Analytical and	Vivaspin 6 13, 131, 139,	140
Precision Balances Extend 340, 341	Vivaspin 15 13, 131, 141,	142
Standard Flexboy® Bags 261 ff.	Vivaspin 15R 131,	143
Standard Micro-, Semimicro-, Analytical	Vivaspin 20 13, 144 ff., 18	131, 1 ff
and Precision Balances 337		
Sterisart® NF 197, 255 ff.	Vivaspin 500 13, 13	Ι π.
Sterisart® Universal Pump 197, 255	Vivaspin Centrifugal Units 12, 13, 31, 131,	
SuperSpinner D 1000 289, 297	Vivawell	
		, 31, 174
Test Weights (YCW8) 375, 384	Vivawell Vac Vacuum 131, 172,	174
Traditional Multi-Branch Manifolds and Individual Filter Holders 197, 241	VoluPAC™ Tubes 289,	298
	Wash Water Capsules 19), 80
Ultrafiltration Membrane Filters 19, 31, 131, 162	Weights 375, 379, 38	2 ff.
Ultrasart D20 12, 19, 45	Weight Sets 375, 3	
UniVessel® SU 289, 299 ff.	380,	
	WIT Trolley 317, 326,	
Vivacell 70 13, 131, 148 ff.	Woulff's Bottle 55, 246,	236, 248
Vivacell 100 13, 131, 151, 153		
Vivacell 250 13, 131, 151, 154, 155	(YAW) 375,	385
Vivaclear Centrifugal Filters 131, 147	(YCS) 375,	381

Index by Order Numbers

Order No.	Page	Order No	Page	Order No	Page
1EA0018	245	16D0325-05TF	227	00177	86, 111
1EAF0020	249	16D0325-H6BK	227	00179	90
1EAQ0017	245	16D0510-06BL	227	180C1E	47
1EAS0019	245	16D0510-06TG	227	180C2E	47
1EAS0026	234, 249	69EA0040	347	180C3E	47
1EAS0027	249	69M30100	367	180C4K	47
1ED0054	247	69Y03247	346	180C5E	47
1ED0055	247	90-KIT-01	169	180C6E	47
1EE0007	249	92IEXQ42D1-SS	195	180C7E	47
1EH0001	247	92IEXQ42D2-SS	195	180C8E	47
1EH0002	247	92IEXQ42D3-SS	195	224S	333
1EP0001	249	92IEXQ42D4-00A	193, 195	225P	333, 354
1EP0002	251	92IEXQ42D4-SSA	193, 195	225S 293C4-P13ACFFM	333, 354
1EV0001	247	92IEXQ42D9-00A 92IEXQ42D9-SSA	195 195	293C4-F13ACFFM	84 84
1EV0002 1EV0003	247 247	921EXQ42DC3SS	195	293F4HP13ACFFM	84
1ZA0003	169	92IEXQ42DN-11	193, 195	293F7HP13ACFFM	417
1ZA0005	169	92IEXS42D1-SS	195	293S5-P13ACFFM	84
1ZA0006	240, 249	92IEXS42D3-SS	195	293S9-P13ACFFM	84
1ZAS0007	238, 240, 249	92IEXS42D4-00A	193, 195	295PB1P13ACFFM	84
1ZE0003	203, 204	92IEXS42D4-SSA	193, 195	295PB2P13ACFFM	84
1ZE0004	203, 204	92IEXS42D9-00A	195	295PC1P13ACFFM	84
1ZE0008	323	92IEXS42D9-SSA	195	295PC2P13ACFFM	84
1ZE0009	323	92IEXS42DN-11	193, 195	323S	334
1ZE0010	323	92STPA42D1-SS	195	324P	333
1ZE0018	323, 325, 327	92STPA42D3-SS	195	324S	333
1ZE0021	323, 325	92STPA42D9-FFA	195	610AWG1	288
1ZE0025	323, 325	92STPA42DC3SS	195	611APR1	283, 286
1ZE0026	323, 325	92STPA42DN-11A	193, 195	611CDS2	274, 278, 286
1ZE0028	206	93IDA426DB-12V	194	611CDS6	286
1ZE0029	323	93IEXD42DB-12V	194	611CDU5	286
1ZE0030	323	93IEXQ42BC-12	194	611CEL1	286
1ZE0031	323	93IEXQ42DB-12V	194	611CKDI	283, 286
1ZE0032	323	93IEXQ42GB-12A	194	611CKDO	283, 286
1ZE0033	255	93IEXS42BC-12	194	611CKDU	286
1ZE0040	255	93IEXS42DB-12V	194	611CKHI	283, 286
1ZE0050	255	93IEXS42GB-12A	194	611CKRI	283, 286
1ZG0014	255	93PRAP06HB-12A	194	611CKRO	283, 286
1ZG0025	255	94ALD-06-001	194	611CKRU	286
1Z-LB-0002	323	94IDA-42-001	194	611CKTI	283, 286
1ZPX-D0002	201	94IEXD42-001	194	611CKTO	283, 286
1ZU0001	229, 234	94IEXQ42-001	194	611CKTU	286
	9, 232, 234, 237, 238	94IEXS42-001	194	612CDS2	274, 278
4SC02	346	96HICP42E3ESS	195	612CPS1A	278
7M19LSB00012	115	96HICP42E9BFF	195	613-AMDG1	274, 278
7M19LSB00085	95	96HICP42EUC11A	195	613-AMDG2	274, 278
7M19LSB00098	115	96IEXQ42E3ESS	195	613AOV	267, 272, 414
7ZSB0009	103	96IEXQ42E9BFF	195	613A0V200	271
9ZAIAM0001	195	96IEXQ42EUC11A 96IEXS42E3ESS	195	613A0V600	271
9ZGL0102	195		195	613AOV1000 613APV31	271
16A0710N 16A0725N	229 229	96IEXS42E9BFF 96IEXS42EUC11A	195 195	613APV50	274, 278, 281 274, 278, 281
16A08	227, 229	114H647ACN	209	613APV70	274, 278, 281
16D0110-07BL	227, 229	114H647ACR	209	613APV100	274, 278, 281
16D0110-07TG	227	114H650ACN	209	613CPF05V	267, 278, 279, 414
16D0110-H6BL	227	114H650ACR	209	613CPM4V	278
16D0110-H6TG	227, 238	114H6Z-47SCM	207	613L050	270, 271
16D0125-07BK	227	114H6Z-50SCM	207	613L050D	271
16D0125-07TF	227	00124	49, 50	613L100	270, 271
16D0125-H6BK	227	124S	333	613L100D	271
16D0125-H6TF	227	125P	333	613L150	270, 271
16D0210-06BL	227	130H6Z-50SCM	207	613L150D	271
16D0210-06TG	227	139H647ACN	209	613L200	270, 271
16D0225-06BK	227	139H647ACR	209	613L200D	271
16D0225-06TF	227	139H650ACN	209	613L250	270, 271
16D0310-H6BL	227	139H6Z-47SCM	207	613L250D	271
16D0310-H6TG	227	166MP-3	249	613L300	270, 271
16D0325-05BK	227	166MP-4	238, 240, 249	613L300D	271

Order No.	Page	Order No.	Page	Order No.	Page
613L-AE002	271	11106-293N	21	11306-142 N	25
613L-CH001	271	11107 21	1, 212, 213, 260	11306-293 N	25
613L-CH002	271	11301 24, 25, 204	1, 212, 213, 253	1132741BL	25
615ADC1	269	11301-013 N	24	11342-013 N	24
615ALC1	269	11301-025 N	24	11342-025 N	24
615Dl004	269	11301-037 N	24	11342-047 N	25
615Dl007	269	11301-047 ACN	25	11342-050 N	25
615DI010	269	11301-047 N	25	11342-090 G	25
615DI014	269	11301-050 ACN	25	11342-142 G	25
615DIC1	269	11301-050 N	25	11342-142 N	25
615S004 615S006	268 268	1130180ALN 11301-080 ALN	204 25	11342-293 G 11402Z-47SCM	25 207
615S012	268	11301-000 ALIV	25	1140325N	211
615SC001	268	11301-293 G	25	1140347ACN	209
623P	334	11302-013 N	24	1140347ACR	209
623S	334	11302-025 N	24	1140347N	211
01029	86, 111	1130247ACN	213	1140350ACN	209
01030	86, 111	11302-047 ACN	25	1140350ACR	209
1202S	334	11302-047 N	25	1140350N	211
1203S	334	1130250ACN	213	11403Z-47SCM	207
01324	46	11302-050 ACN	25	11403Z-50SCM	207
01325	46	11302-050 N	25	1140425N	211
2202S	334	11302-142 G	25	1140447ACN	209
2203P	334	11303-025 N	24	1140447ACR	209
2203S	334	1130347ACN	213	1140447N 1140450ACN	211 209
3203P 3203S	418 334	11303-047 ACN 11303-047 N	25 25	1140450N	209
4202S	334	1130350ACN	213	1140480ALN	204
5201S	334	11303-50 ACN	25	11404Z-47SCM	207
5202S	334, 335	11303-050 N	25	1140547ACN	209
5203P	334	11303-090 G	25	1140547N	211
5203S	334	11303-142 G	25	1140550ACN	209
6202P	334	11303-293 G	25	1140625N	211
6202S	334	11304-013 N	24	1140647ACN	209
62890PC	344	11304-025 N	24	1140647ACR	209
6565-250	345	11304-037 N	24	1140647N	211
6566-50	345	1130447ACN	213	1140647R	211
6960CP01	347	11304-047 ACN	25	1140650ACN	209
6960CP02	347	11304-047 N 1130450ACN	25	1140650ACR 1140650N	209 211
6960CP03 6960CP04	347 347	1130450 ACN	213 25	1140650R	211
8201S	334	11304-050 ACN	25	11406Z-47SCM	207
8202S	334	11304-090 G	25	1140725N	211
8407Para	395	11304-142 G	25	1140747ACN	209
8407pH	395	11304-142 N	25	1140747ACR	209
10202S	334	11304-293 G	25	1140747N	211, 260
1110413N	21	11304-293 N	25	1140747R	211
1110425N	21	11305-025 N	24	1140750ACN	209
1110447N	21	1130547ACN	213	1140750ACR	209
1110450N	21	11305-047 ACN	25	1140750N	211
11104-142G	21	11305-047 N	418	11407Z-47SCM	207
11104-142N	21	1130550ACN	213	11407Z-50SCM	207
11104-293G 11104-293N	21 21	11305-050 ACN 11305-050 N	25 25	12201S 1260237ALK	334 200
11104-293N 1110525N	21	11305-030 N 11305-142 G	25	1260237ALK	200
1110547N	21	11306-013 N	24	1260247ALN	200
1110550N	21	11306-020 N	24	1260250ALK	200
11105-142G	21	1130625ACN	213	1260250ALN	200
11105-293G	21	11306-025 N	24	1260280ALK	200, 203
1110613N	21	11306-030 N	24	12602-080 ALK	204
1110625N	21	11306-037 N	24	1300447ACN	209
1110630N	21	1130641BL	25	1300447ACR	209
1110647ACN	213	1130647ACN	213	1300447N	211
1110647N	21, 260	11306-047 ACN	25	1300450ACN	209
1110650ACN	213	1130647N	260	1300450N	211
1110650N	21	11306-047 N	25 212	1300480ALN 13004Z-47SCM	204
1110685N 1110690G	21 21	1130650ACN 11306-050 ACN	213 25	13004Z-47SCM 13004Z-50SCM	207 207
1110690G 11106-100G	21	11306-050 ACN 11306-050 N	25 25	13004Z-50SCN 1300547ACN	207
11106-100N	21	11306-030 N 11306-085 N	25 25	1300547N	211
11106-142G	21	11306-090 G	25	1300550ACN	209
11106-142N	21	11306-090 N	25	1300550ACR	209
11106-293G	21	11306-142 G	25	1300550N	211

Order No.	Page	Order No.	Page	Order No.	Page
13005Z-47SCM	207	1380647R	211	14143A	221
13005Z-50SCM	207	1380650ACR	209	14144A	221
1300625N	211	1380650N	211	14148A	221
1300647ACN	209	13806Z-47SCM	207	14155A	221
1300647ACR	209	13806Z-50SCM	207	14157A	221
1300647N	211	1390347ACN	209	14202P	334
1300647R	211	1390547ACN	209	14202S	334
1300650ACN	209	1390647ACN	209	14301-110K	201
1300650ACR	209	1390647ACR	209	1431160N	222
1300650N	211	1390647APR	222	1431190N	222
13006Z-47SCM	207	1390647N	211	14320-110ACD	201
13006Z-50SCM	207	1390647R	211	14321-110ACD	201
1310147N	215	1390650ACN	209	14429-25D	32, 163
1310150AHN	215	1390650ACR	209	14429-047 D	32, 163
1310150N	215	1390650N	211	14429-63D	32, 163
1310625N	215	1390650R	211	14429-76D	32, 163
1310647ACN	215	13906Z-47SCM	207	14439-25D	32, 163
1310647HCN	215, 260	13906Z-50SCM	207	14439-047 D	32, 163
1310647HEN	215	1405147N	218	14439-63D	32, 163
1310647N	215	1405147RDN	218	14439-76D	32, 163
1310650ACN	215	14053	218, 254	14459-63D	32, 163
1310650N	215	14055	218, 254	14529-047 D	32, 163
1310725N	215	1405647RDN	218	14539-047 D	32, 163
1310747ACN	215	1405747N	218	14539-50D	32, 163
1310747N	215	14058	219, 254	14549-43D	32, 163
1310750ACN	215	1405947N	219	14549-047 D	32, 163
1310750N	215	1406147N	219	14549-047 N	32, 163
13209-E	136	1406247N	219	14609-047 D	32, 163
13229-E	136	1406247RDN	219	14629-25D	32, 163
13239-E	136	1406347N	218	14629-047 D	32, 163
13249-E	136	1406447N	218	14629-63D	32, 163
13269-E	136	1406547N	219	14629-76D	32, 163
13279-E	136	1406647N	219	14639-047 D	32, 163
13400-0013	51	1406747N	218	14639-63D	32, 163
13400-013S	254	1406747RDN	218	14639—76D	32, 163
13400-042 Q	30	1406847N	218	14650-047 D	32, 163
13400-044 Q	30	1406850PDN	218	14659-047 D	32, 163
13400-047 Q	30	1406947N	219	14659—63D	32, 163
13400-050 Q	30	1407047N	219	14668-047 D	32, 163
13400-100 K	30	1407247N	219	14668—63D	32, 163
13400-120 K	30	1407447N	218	14679-047 D	32, 163
13400-124 K	30	1407547N	218	1540050FRN	222
13400-127 K	30	1407547RDN	218	1540050N	222
13400-130 K	30	1407647N	218	1540625N	23
13400-142 K	30	1407647RDN	218	1540647N	23
13400-150 K	30	1407747N	219	1540650N	23
13400-257 K	30	1407947N	219	1540725MIN	23
13400-260 K	30	1408047N 1408047RDN	219	1540747MIN	23
13400-279 K	30		219	1540750MIN	23
13400-293 K	30	1408347N	219	1541047ALR	222
13430-127 K	30	1408447N 1408447RDN	218	1541050ALR 1545847N	222 23
13430-130 K 13430-142 K	30	1408547N	218	1545850N	23
	30	1408647CCN	218 219	16201	54, 232, 244, 245
13430-257 K 13430-279 K	30 30	1408647N	219	16214	43, 169
13430-273 K 13430-293 K	30	1408047N	218	16219	54, 232, 244, 245
13440-042 Q	30	1408747RDN	218	16220	54, 244, 245
13440-044 Q	30	1408947N	219	16249	90, 96, 100, 101
13440-047 Q	30	1409047N	218	16251	86, 111
13440-050 Q	30	1409147N	219	16254	14, 87, 112
13440-130 K	30	1409147RDN	219	16274	91, 96
1350647ACN	215	1409247RDN	219		2, 96, 100, 101, 102
1350647ALS	216	1409547N	219	16276	93
1350647HCN	216, 260	1409647N	219	16277	94
1350647N	216, 200	1409647RDN	219	16288Pl	323
1350747ACN	215	1409747N	218	16288RV	320, 323
1350747HCN	260	14127K	222	16288TU	323, 325
1350747N	216	14130K	221	16288VPTU	325
1370647ALN	222	14131K	221	16290	320
1370747ALN	222	14132K	254	1629605	80
1380647ACN	209	14137K	221		234, 235, 244, 245
1380647ACR	209	14138K	221	16309	50
1380647N	211	14140K	221	16315	48

Order No.	Page	Order No.	Page	Order No.	Page
16316	49	16532 K	34	16880	96
16400-02CA-K	225	16533 K	34	16881	96
16400-02CE-K	225	16534 K	33	16931	103
16400-02EN-K	225	16534 Q	33	16963	259
16400-02GS-K	225	16537 K	34	16964	260
16400-02KF-K	225	16540	89	16966	259
16400-02LS-K	225	16541 K	34	16968	259
16400-02MF-K	225	16553 K	34	16969	259
16400-02MG-K	225	16555 K	34	16970	202, 259
16400-02OS-K	225	16555 Q	34	16973	259
16400-02RA-K	225	16565	45	16974	259
16400-02SB-K	225	16574	41	16975	259
16400-02TC-K	225	16579	88	16976 16978	202, 259 259
16400-02∏-K 16400-02TZ-K	225 225	16592 K 16592 Q	34 34	17002140	169
16400-02WL-K	225	16596HN		17004	54, 245
16400-02WN-K	225	16596 HYK	105	17005	54, 245
16400-02WZ-K	225	16596 HYQ	105	17005AL5301	327
16401-47-06ACK	224	16606	54, 245	17005AL5501	327
16401-47-06K	224	16610	55, 246	17006	54, 245
16401-47-06-VK	224	16611	54, 251	17012E	234, 237
16401-47-06-VWMK	224	16615	53, 250	17016	96, 202, 204
16401-47-07ACK	224	16617	97	17017	96
16401-47-07K	224	16623	239, 246, 253	17019	96, 100
16401-47-H6K	224	16625	238, 239, 240, 253, 254	17030	202, 204
16401-47-H6-VK	224	16639	46, 254	17033	96, 202, 204
16401-47-H6-VWMK	224	16644E	46	17036	96
16402-47-06ACK	224	16645E	46	17037	202
16402-47-06K	224	16646E	46	17038	90
16403-47-04K	224	16647	254	17039	88
16403-47-04-VK	224	16647E	46	17068	87, 112
16403-47-06K	224	16656	96, 103	17069	87, 112
16403-47-06-VK	224	16660	92	17070	98
16403-47-06-VWMK	224	16662	97	17085	203
16403-47-H6-VWMK	224	16663	45	17088	203
16404-47-06K	224	16664	45	17089	87, 96, 100, 112
16414	224	16671	238, 239, 240, 253	17090	100
16415 16416	224 224	16672 166721	54, 239, 245 54, 245	17105 17109	89 254
16417	224	16673	251	17103	49
16419	255	16685	46, 251	17147	49
16420	255	16692	53, 250	17150	96, 102
16424	224, 231, 235	16694-1-60-06	247	17170	98, 100
16464ACD GBD	258	16694-1-60-22	247	17174	54, 245
16466ACD	256	16694-2-50-06	239, 247	17175	54, 245
16466GBD	257	16694-2-50-22	247	17204	239, 245
16466GSD	257	16695	53, 250	17208	203
16467	256, 257, 258	16696	259, 260	17521001	116
16467ACD	256	1669700	55	17521022	120
16467GBD	257	16698	45	17521023	120
16467GSD	257	16699	259	17521101	116
16467TCD	256	16712	206, 239, 240	17521102	116
16468	256, 257, 258	16746	198	17521105	118
16468ACD	256	16747	198	17521110	118
16468GBD	257	16756	203	17521111	118
16469GBD	257	16757	199, 201	17521112	118
16469GSD 16470GBD	257	16807	212, 239, 240, 253	17521113	118
16475GBD	258 257	16823	98, 103	17525001 1752501	120 120
16475GSD	257	16824 16826	232, 244 259	17525002	120
16476GBD	257	16828	232, 244	17525SP-01	121
16477	257, 258	16831	232, 244	17525SP-02	121
16477GBD	257, 256	16832	232, 244	17525SYS-BT1	121
16506	45	16835	232, 244	17525SYS-BT2	121
16508	96, 100, 101	16836	235	1752880ACD	421
16508B	85	16837	235	1752880BZD	198, 200
	, 241, 244, 254	16840	224, 231 ff.	1752880VPD	198, 200
	, 234, 241, 244		224, 231, 232, 235, 245	17531	98, 99
16514E	42, 52	16842	232, 235	17532	98, 99
16517E	169	16843	232, 235	17533	98, 99
16517E	44, 254		231, 232, 235, 239, 240	17534	98, 99
16520 C	45	16848-CJ	237, 238	17535	98, 99
16523	259	16863	98, 101	17536	98, 99

Order No.	Page	Order No.	Page	Order No.	Page
17558 Q	40	17823 K	33	5185307T8-XX-B	108
17559 K	40	17823 Q	33	5185307T9-XX-A	108
17559 Q	40	17824 K	34	5185307TSSS	204
17573 ACK	40	17824 Q	34	5185358T7-XX-B	108
17573 K	40	17825 Q	34	5185358T8-XX-B	108
17573 Q	40	17829 K	34	5185358T9-XX-A	108
17574 K	40	17829 Q	34	5231307H4-00-B	60
17574K	259	17877 UPN	105	5231307H4-S0-B	60
17574 Q	40	18052D (SI		5231307H4-SS-B	60
17575 ACK	40	18053D (SI	•	5231307H5-00-B	60
17575ACK	234, 237ff.	18056D (SI		5231307H5-00-V	60
17575 Q	40	18058D (SI		5231307H7-P0-B	80
17576 K	40	18059	97	5231307H7-PQ-B	80
17576 Q	40	18068D (PI		5231307H7-PQ-B	80
17593 K	34	18075D (PI	,	5231307H7-V0-B	80
17593 Q	34	18080M	47	5231307H7-VQ-B	80
17594 K	34	18099	56	5231307H7 - VZ - B	80
17597 K	33	18103	318, 320, 323, 325	5231307H7 V2 B	80
17597 K 17597K	251	18104	318, 320, 323, 325	5231307H8-PQ-B	80
				5231307H8-V0-B	80
17597 Q	33	18113	238, 239, 240, 252		80
17598 K	34	18406-013 N	22	5231307H8-VQ-B	
17598 Q	34	1840647ACN	216	5231307H8-VZ-B	80
17635	98	1840647HDN	216	5231507H7B	65
17636	98	1840647N	260	5231507H8B	65
17649	238, 239, 240, 252	18406-047 N	22	5231507H9B	65
17655	198, 200, 203	18406-100 G	22	5235306D0-00-V	65
17656	203	18406-142 G	22	5231307H7-VO-B	80
17657	203	18406-293	22	5231307H7-VQ-B	80
17658	203	18407-013 N	22	5231307H7-VZ-B	80
17659	202, 203, 204	18407-025 N	22	5231307H8-P0-B	80
17660	203	1840747N	260	5231307H8-PQ-B	80
17661	203	18407-047 N	22	5231307H7-VQ-B	80
17662	203	18407-142 G	22	5231307H7-VZ-B	80
17712	80	18407-142 N	22	5231307H8-PO-B	80
17747	80	18407-293 G	22	5231307H8-PQ-B	80
17749	80	23006-25 N	29	5231307H8-VO-B	80
17750	80	23006-47 N	29	5231307H8-VQ-B	80
17751	80	23007-25 N	29	5231307H8-VZ-B	80
17756	259	23007-47 N	29	5231507H7B	65
17761 ACK	37	24002	254	5231507H8B	65
17761 K	37	25006-013 N	26	5231507H9B	65
17761 Q	37	25006-025 N	26	5235306D0-00-V	65
17762 K	37	25006-047 N	26	5235306D0-S0-V	65
17762 Q	37	25006-050 N	26	5235306D0-SS-V	65
17764 K	37	25006-090 G	26	5235306D7-00-A	65
17764 Q	37	25006-142 N	26	5235306D7-S0-A	65
17765 K	37	25006-293 N	26	5235306D7 56 7A 5235306D7-SS-A	65
17765 Q	37	25000-233 N 25007-013 N	26	5235306D7 33 77 5235306D8-00-A	65
17766	80	25007-015 N 25007-025 N	26	5235306D6-60-A	65
17771	80	25007-023 N 25007-047 N	26	5235306D8-SS-A	65
					65
17801	198, 199, 202, 204	25007-050 N	26	5235306D9-00-A	
17804 E	105	25007-090 G	26	5235306D9-S0-A	65
17804 G	105	25007-142 N	26	5235306D9-SS-A	65
17804 M	55	25007-293 N	26	5235306DS**M	59
17804M	239, 246	26288	320, 323, 325, 327	5235307H0-FF-V	65
17804 NPE	105		277, 278, 279, 280,	5235307H0-00-V	65
17804 NPG	105	281, 414		5235307H0-S0-V	422
17805BVE	106	61316 8, 267, 273,	274, 275, 279, 280,	5235307H7-FF-A	65
17805BVN	106	281, 414		5235307H7-HH-A	65
17805BVQ	106	6604247N	28, 110	5235307H7-00-A	65
17805 E	105	302146AL01KSG	116	5235307H7-S0-A	65
17805 G	105	641214	345, 346	5235307H7-SS-A	65
17805 NPE	105	5105307HS**M	59	5235307H8-FF-A	65
17805 NPG	105	5181407T7 B	114	5235307H8-00-A	65
17805 TCN	105	5181506T9 B	114	5235307H8-SO-A	65
17805 UPN	105	5181507T7 B	114	5235307H8-SS-A	65
17805 UPQ	105	5181507T8 B	114	5235307H9-FF-A	65
17809 UNN	105	5181507T9 B	114	5235307H9-00-A	65
17812 UNN	105	5181558T7 B	114	5235307H9-S0-A	65
17820 K	40	5181558T8 B	114	5235307H9-SS-A	65
17821 Q	37	5181558T9 B	114	5235307H9-53-A 5235307H0-SS-V	65
		5185306T9-XX-A	108	5235307HS**M	59
17822 K	37	518530619-XX-A 5185307T7-XX-B	108	5235357H3W	59 59
17822 Q	37	210220/1/-VV-D	100	3233330113IVI	59

Order No.	Page	Order No.	Page	Order No.	Page
5441306D4-00-B	422	5555303P9-SO-A	77	5605305G0-00-V	78
5441306D4-SO-B	422	5555303P9-SS-A	76	5605305G0-S0-V	78
5441306D4-SS-B	422	5555303PS**M	59	5605305G0-SS-V	78
5441306D5-00-B	422	5555305P0-00-V	76 77	5605305G7-00-A	78
5441307G4**B 5441307H4CEB	74 283, 286	5555305P0-S0-V 5555305P0-SS-V	77 76	5605305G7-SO-A 5605305G7-SS-A	78 78
5441307H4CEB 5441307H4-00-B	263, 266	5555305P7-00-A	76 76	5605305G8-00-A	78 78
5441307H4-SO-B	66	5555305P7-SO-A	77	5605305G8-S0-A	78
5441307H4-SS-B	66	5555305P7-SS-A	76	5605305G8-SS-A	78
5441307H5-00-B	66	5555305P8-00-A	76	5605305G9-00-A	78
5441307I4**B	71	5555305P8-SO-A	77	5605305G9-SO-A	78
5441358K4-SO-B	66	5555305P8-SS-A	76	5605305G9-SS-A	78
5441358K4-SS-B	66	5555305P9-00-A	76	5605305GS**M	59
5441358K5-00-B	66	5555305P9-SO-A 5555305P9-SS-A	77 76	5621504E9-B 5621505G9-B	82 82
5441506G7B 5441506G8B	68 68	5555305PS**M	59	5621506А9-В	82
5441506G9B	68	5591501P9-B	82	5621507A9-B	82
5441507H7B	68	5591502P9-B	82	5625304E0-00-V	77
5441507H8B	68	5591503P9-B	82	5625304E0-S0-V	78
5441507H9B	68	5591505P7-B	82	5625304E0-SS-V	77
5441558K7B	68	5591505P8-B	82	5625304E7-00-A	77
5441558K8B	68	5591505P9-B	82	5625304E7-SO-A	78
5441558K9B	68	5591520P9-B	82	5625304E7-SS-A 5625304E8-00-A	77 77
5445306G0-** 5445306G7-**-A	68 68	5591542P9-B 5595301PS**M	82 59	5625304E8-SO-A	78
5445306G8-**-A	68	5595302P0-00-V	76	5625304E8-SS-A	76 77
5445306G9-**A	68	5595302P7-00-A	76	5625304E9-00-A	77
5445306GS**M	59	5595302P8-00-A	76	5625304E9-SO-A	78
5445307G0**V	74	5595302P9-00-A	76	5625304E9-SS-A	77
5445307G7**A	74	5595302PS**M	59	5625304ES**M	59
5445307G8**A	74	5595303P0-00-V	76	5625305G0-00-V	77
5445307G9**A	74	5595303P0-S0-V	76 70	5625305G0-SO-V	78
5445307GS**M	59	5595303P0-SS-V 5595303P7-00-A	76 76	5625305G0-SS-V 5625305G7-00-A	77 77
5445307H0-** 5445307H7-**-A	68 68	5595303P7-SO-A	76 76	5625305G7-SO-A	77
5445307H8-**-A	68	5595303P7-SS-A	76 76	5625305G7-SS-A	77
5445307H9-**-A	68	5595303P8-00-A	76	5625305G8-00-A	77
5445307HS**M	59	5595303P8-SO-A	76	5625305G8-S0-A	78
5445307I0**V	71	5595303P8-SS-A	76	5625305G8-SS-A	77
5445307I7**A	422	5595303P9-00-A	76	5625305G9-00-A	77
5445307I8**A	71	5595303P9-SO-A	76	5625305G9-SO-A	78
5445307I9**A	71	5595303P9-SS-A	76 59	5625305G9-SS-A 5625305GS**M	77 59
5445307IS**M 5445358K0-**	59 68	5595303PS**M 5595305P0-00-V	76	5625306A0-00-V	59 77
5445358K7-**-A	68	5595305P0-SS-V	76 76	5625306A0-S0-V	78
5445358K8-**-A	68	5595305P7-00-A	76	5625306A0-SS-V	77
5445358K9-**-A	68	5595305P7-SS-A	76	5625306A7-00-A	77
5445358KS**M	59	5595305P8-00-A	76	5625306A7-S0-A	78
5445358MS**M	59	5595305P8-SS-A	76	5625306A7-SS-A	77
5471307F4	63	5595305P9-00-A	76	5625306A8-00-A	77
5471358G4	63	5595305P9-SS-A	76	5625306A8-SO-A	78
5475307F0 5475307F7	63 63	5595305PS**M 5595320PS**M	59 59	5625306A8-SS-A 5625306A9-00-A	77 77
5475307F8	63	5595342P0-00-V	76	5625306A9-SO-A	78
5475307F9	63	5595342P7-00-A	76	5625306A9-SS-A	77
5475307IS**M	59	5595342P9-00-A	76	5625306AS**M	59
5475358G0	63	5595342PS**M	59	5625307A0-00-V	77
5475358G7	63	5595350PS**M	59	5625307A0-S0-V	78
5475358G8	63	5601504E9-B	82	5625307A0-SS-V	77
5475358G9	63	5601505G9-B	82	5625307A7-00-A	77
5475358GS**M 5485307GS**M	59	5605304E0-00-V 5605304E0-S0-V	78 78	5625307A7-SO-A 5625307A7-SS-A	78 77
5485358MS**M	59 59	5605304E0-SS-V	78 78	5625307A7-33-A 5625307A8-00-A	77
5555303P0-00-V	76	5605304E7-00-A	78	5625307A8-SO-A	78
5555303P0-S0-V	77	5605304E7-SO-A	78	5625307A8-SS-A	77
5555303P0-SS-V	76	5605304E7-SS-A	78	5625307A9-00-A	77
5555303P7-00-A	76	5605304E8-00-A	78	5625307A9-SO-A	78
5555303P7-SO-A	77	5605304E8-SO-A	78	5625307A9-SS-A	77
5555303P7-SS-A	76	5605304E8-SS-A	78	5625307AS**M	59
5555303P8-00-A	76 77	5605304E9-00-A	78	6906918	344, 346, 365, 395
5555303P8-SO-A 5555303P8-SS-A	77 76	5605304E9-S0-A 5605304E9-SS-A	78 78	6906937 6906940	344, 346, 365, 395 365
5555303P8-SS-A 5555303P9-00-A	76 76	5605304E9-55-A 5605304ES**M	78 59	6906941	365, 367
55555551 5 50-A	, 0	SSSSS IES IVI	55	3330011	000, 007

Order No.	Page	Order No.	Page	Order No.	Page
6965542	365	6981139	253	6986117	99
6980102	234	6981288	90	6986119	99
6980103	232, 234, 242	6981314	103	6986119	99
6980104	234	6981540	252	6986125	251
6980110	52, 85	6982001	91, 92, 93	6986129	99
6980119	49, 50	6982002	91	6986130	99
6980120	49	6982003	87, 112	6986131	99
6980121	49	6982005	87, 90, 112	6986132	98
6980123	49	6982006	87, 90, 112	6986133	98
6980124	234	6982012	92	6986137	99
6980151	90, 91	6982020	423	6986138	99
6980176	86, 111	6982022	94	6986129	99
6980178	87, 90, 112	6982029	103	6986130	99
6980180	87, 90, 112	6982036	91	6986131	99
6980225	52, 234, 237	6982043	91, 92, 93	6986132	98
6980226	52	6982044	94	6986132	98
6980227	52	6982060	103	6986133	98
6980228	52	6982061	103	6986137	99
6980229	52	6982070	91, 92, 93	6986138	99
6980230	52	6982071	423	6988093	103
6980232	52, 85	6982072	91, 92, 93	6988094	97
6980233	52	6982077	94	7357312	346
6980234	52	6982078	94	7357314	344, 346
6980235	52, 234, 237	6982079	94	61215030F05M1A	278
6980236	52	6982141	320, 323	61215030F05M1D	278
6980272	234	6982142	320, 323	61215050F05M1A	278
6980274	229, 234, 237	6983001	50	61215050F05M1D	278
6980383	85	6983002	50	61215070F05M1A	278
6980389	99	6983003	50, 245	61215070F05M1D	278
6980390	99	6983004	50	61215100F05M1A	278
6980395	99	6983005	50	61215100F05M1D	278
6980396	99	6983006	49	61316030F05M1A	275
6980407	103	6983007	49	61316030F05M1D	275
6980415	99	6983009	49, 50	61316050F05M1A	275
6980420	99	6983010	49	61316050F05M1D	275
6980573	259	6985000	88	61316070F05M1A	275
6980574	259	6985001	88	61316070F05M1D	275
6980656	87, 91, 92, 93, 94, 112	6985002	88	61316100F05M1A	275
6980700	89	6985004	85	69898525	199
6980701	89	6985010	89	3051442901ESG	116
6980702	91, 92, 93	6985011	88	3051445901ESG	116
6980703	89	6985093	98	3051446801ESG	116
6980704	89	6985128	100, 102, 103	3051460901ESG	116
6980705	89	6985131	99	3051462901ESG	116
6980706	89	6985149	113	3051463401ESG	116
6980707	91, 92, 93	6985151	113	3051465001ESG	116
6980708	91, 92, 93	6985183	91, 92, 93, 94	3051465901ESG	116
6980711	91, 92, 93	6985184	91, 92, 93, 94	3051466801ESG	116
6980712	89, 92, 93	6985216	103	3051545801WSG	116
6980713	89	6986006	97	30518606010SG	116
6980714	94	6986017	53, 250	3051860601WSG	116
6980715	94	6986055	90, 91	30518607010SG	116
6980716	94	6986070	46	3051860701WSG	116
6980717	87, 91, 92, 93, 94, 112	6986071	46	3081441902ESG	119
6980718	94	6986072	46	3081442902E-SG	119
6980719	94	6986073	46	3081443902ESG	119
6980721	87, 112	6986084	90	3081445902ESG	119
6980722	87, 91, 92, 93, 94, 112	6986090	103	3081446802ESG	119
6980737	87, 90, 112	6986091	103	3081462902ESG	119
6980740	93	6986092	103	3081463402ESG	119
6980801	87, 90, 91, 92, 112	6986105	53, 250	3081463902ESG	119
6981001	234	6986110	98	3081465002ESG	119
6981002	234	6986111	98	3081465902ESG	119
6981003	234	6986112	99	3081466802ESG	119
6981004	234	6986113	99	3081467902ESG	119
6981031	86, 111	6986114	99	3081545802WSG	119
6981032	86, 111	6986115	99	3081860602WSG	119
6981033	86, 111	6986116	99	3081860702WSG	119
6981034	86, 111	6986117	99	BBI-885 0321	293
6981063	234	6986119	99	BBI-885 3002	292
6981064	234	6986125	251	BBI-885 3037	292
6981065	234	6986129	99	BBI-885 3088	293
6981090	52	6986116	99	BBI-885 3096	293

Order No.	Page	Order No.	Page	Order No.	Page
BBI-885 3134	293	BBI-8862631	290	CPA223S	339, 347, 350
BBI-885 3142	293	BBI-8863024	290	CPA224 S	347
BBI-885 3150	293	BBI-8863121	290	CPA224S	338, 347, 350, 351
BBI-885 3169	293	BBI-8863202	290	CPA225D 33	8, 347, 350, 351, 354
BBI-885 3177	293	BBI-8863245	290	CPA323S	339, 347, 350
BBI-885 3185	293	BBI-8864403	292	CPA324S	338, 347, 350, 351
BBI-885 3193	293	BBI-8864446	292	CPA423	347
BBI-885 3533	292	BBI-8864829	291	CPA423S	339, 347, 350
BBI-885 3568	292	BBI-8864837	291	CPA623S	339, 347, 350
BBI-885 3584	292	BBI-8864845	291	CPA1003P	339, 350
BBI-885 3606	292	BBI-8864853	291	CPA1003S	339, 350
BBI-885 3666	292	BBI-8864926	291	CPA2202S	339, 347, 350
BBI-885 3677	292	BBI-8864934	291	CPA3202S	339, 347
BBI-885 3688	292	BBI-8864942	291	CPA4202S	339, 347
BBI-885 3738	292	BBI-8864953	291	CPA5201	339, 347
BBI-885 3762	292	BBI-8865027	291	CPA5202S-DS	339, 350
BBI-885 3789	292	BBI-8865035	291	CPA6202P	339, 347
BBI-885 3800	292	BBI-8865124	291	CPA6202S	339, 347
BBI-885 4238	293	BBI-8865132	291	CPA8201	339, 347
BBI-885 4246	293	BBI-8865221	291	CPA10001	339, 347
BBI-885 4254	293	BBI-8865230	291	CPA12001S	339, 347
BBI-885 4416	292	BBI-8865329	291	CPA16001S CPA34000	339, 347
BBI-885 4505	292	BBI-8865337 BBI-8865426	291 291	CPA34000 CPA34001P	339, 347 339, 347
BBI-885 4513	292 292		291	CPA340015	339, 347
BBI-885 4521 BBI-885 4556	292	BBI-8865434 BBI-8865523	291	CTMCTPA2H	291
BBI-885 4564	292	BBI-8865531	291	CTMCTPA5H	291
BBI-885 4572	292	BBI-8865620	291	DBB001L	311
BBI-885 4599	292	BBI-8865639	291	DBB007L	311
BBI-885 4600	292	BBI-8865728	291	DBB002L	311
BBI-885 4610	292	BBI-8865736	291	DBB020L	311
BBI-885 4629	292	BBI-8865906	291	DBO002L	311
BBI-885 4637	292	BBI-8865922	291	DBO010L	311
BBI-885 4640	292	CC3000K	378	DBO020L	311
BBI-885 4700	292	CCE6	377, 378	DBP010LSM	311
BBI-885 4711	292	CCE10K3	377	DBP020LSM	311
BBI-885 4722	292	CCE36	377, 378	DC-90005	295
BBI-885 4733	292	CCE40K3	377, 378	DC-90010	295
BBI-886 0416	293	CCE60K2	424	DCC0304WK	298
BBI-886 0998	293	CCE60K3	377, 378	DCC0304WS	298
BBI-886 1005	293	CCE66	377, 378	DCS09	296
BBI-886 1013	293	CCE111	378	DCSB1	296
BBI-886 1021	293	CCE505	378	DCS-B1	303
BBI-886 1022	293	CCE605	377	DCSC1	296
BBI-886 1099	293	CCE1000S-L	376	DCSC2	296
BBI-886 1102	293	CCE1004	377, 378	DCSC3	296
BBI-886 1455	292	CCE1005	377, 378	DCSC4 DCSF1	296
BBI-886 1463	292	CCE2004 CCE5003	377, 378	DCSF1 DCSF2	296 296
BBI-886 1471 BBI-886 4470	292 293	CCE5003	377, 378	DCSF3	296
BBI-886 4489	292	CCE10000S	377, 378 376, 377, 378	DF-050MB-SSH4	
BBI-886 4497	293	CCE100005	424	DH-020LBRM-1	308
BBI-8531609	314	CCE10000U-L	376, 378	DH-020LBRM-2	308
BBI-8531722	314	CCE20000	377	DH-020LBRMC1	308
BBI-8531730	314	CCE20000S-L	376, 378	DH-020LBRMC2	308
BBI-8533024	314	CCE50001S-L	376	DH-020LOR2-1	310
BBI-8533032	314	CCI60K2	377, 378	DH-020LOR2-2	310
BBI-8535027	314	CCI100K2	377, 378	DH-020LORM-1	309
BBI-8535035	314	CCI300K	377, 378	DH-020LORM-2	309
BBI-8535108	314	CCL1007	376	DH-020LPR2-1	310
BBI-8535116	314	CCR10	376	DH-020LPR2-2	310
BBI-8850062	292	CCR10-1000	376	DH-020LPRM-1	309
BBI-8860130	290	CCR1000	376	DH-020LPRM-2	309
BBI-8860238	290	CCS600K	377, 378	DH-020LRR2-1	310
BBI-8860858	424	CCS1000K	377, 378	DH-020LRR2-2	310
BBI-8860866	290	CCS3000K	377	DHPRM11	309
BBI-8862320	290	CCT1000K	377, 378	DU0002LL-SSV	303
BBI-8862338	290	CCT2000K	377, 378	DZ002LVHI	303
BBI-8862427	290	CPA2P	338, 339, 350	DZAMP2-2	297
BBI-8862435	290	CPA2P-F	338, 339	DZAMP3-2	297
BBI-8862524	290	CPA26P	338, 354	DZFH1	303
BBI-8862532	290	CPA64	338, 347, 350	DZMAA DZMAP	303
BBI-8862621	290	CPA124S	338, 347, 350, 351	DZIVIAY	303

Order No.	Page	Order No.	Page	Order No.	Page
DZMB	303	ME414S	346, 350	SWC900	349, 350
DZMM2	297	ME415S	346	SWC900NF	350
DZMM3	297	ME614S	346, 350	SWC900T	349, 350
DZVE1				SWC900TNF	349, 350
	303		370, 371, 415, 416	SWC1200	349, 350
DZVE2	303	PMD320PA-000U	371		
DZVHB	303		370, 371, 415, 416	SWC1200NF	350
DZVHO	303	PMD325PA-000U	371	SWC1200T	349, 350
ED124	347	PMD503-000U	374	SWC1200TNF	350
ED124S	341, 347, 350	PMD510-000U	373	TE64	343
ED153	341, 350	PMD511-000U	373	TE124S	343
ED153-CW	341	PMD520-000U	373	TE153S	343
ED224S	341, 347, 350	PMD521-000U	373	TE212	343
ED323S	341, 350	PMD532-000U	373	TE214S	343
ED323S-CW	341	PMD542-000U	374	TE313S	343
ED423S	341, 350	PMD551-000U	374	TE412	343
ED423S-CW	341	PMD552-000U	374	TE601	343
ED623S	341, 350	PMD590-000U	374	TE612	343
ED623S-CW	341	PY-C02	394	TE1502S	343
ED822	341	PY-C03	394	TE2101	343
ED822-CW	341	PY-C12	394	TE3102S	343
ED2201	341	PY-I01	394	TE4100	343
ED2201-CW	341	PY-I02	394	TE4101	343
ED2202S	341	PY-I03	394	TE6100	343
ED2202S-CW	341	PY-104	394	TE6101	343
ED3202S	341	PY-105	394	TE12000	343
	341	PY-106	394	VC25S1	155
ED4202S				VC1001	153
ED4202S-CW	341	PY-107	394		
ED5201	341	PY-108	394	VC1002	153
ED5201-CW	341	PY-P10	392, 393	VC1011	153
ED6202S	341	PY-P11	392, 393	VC1012	153
ED6202S-CW	341	PY-P12	393	VC1021 VC1022	153
ED8201	341	PY-P20	392, 393		153 153
ED8201-CW	341	PY-P21	393	VC1031	
FFB102603	265	PY-P22	393	VC1032	153
FFB102643	265	PY-P23	393	VC1041	153
FFB102670	265	PY-P24	393	VC1042	153
FFB102812	265	PY-PC1	394	VC1052	153
FFB103547	265	PY-R01	393, 394	VC1061	153
FFB103551	265	PY-T01	394	VC1062	153
GPC26-CW	353	PY-Y01	395	VC1071	153
GPC65-CW	353	PY-Y02	395	VC1072	153
GPC225-CW	353	PY-Y03	395	VC2501	155
H2O-AFS1	286	PY-Y04	395	VC2511	155
H2O-ALS1	286	PY-Y05	395	VC2521	155
H2O basic-B	283	PY-Y06	395	VC2531	155
H2O basic-T	425	PY-Y07	395	VC2541	155
H2Opro-ADM1	286	PY-Y10	395	VC2571	155
H2Opro-AMDG1	425	PY-Y11	395	VCA002	145, 146, 150, 153, 155
H2Opro-AMDG2	286	PY-Y12	395	VCA004	150
H2Opro-DI-B	285	PY-Y13	395	VCA005	145, 146, 150
H2Opro-DI-D	285	PY-Y21	395	VCA007	150
H2Opro-DI-T	285	PY-Y21-6	395	VCA009	155
H2Opro-UF-B	285	PY-Y22	395	VCA010	146, 150, 153, 155
H2Opro-UF-D	285	PY-Y22-6	395	VCA011	146, 150, 153, 155
H2Opro-UF-T	285	PY-Y23	395	VCA012	146, 150, 153, 155
H2Opro-UV-B	285	SE2	336, 346, 378	VCA014	153
H2Opro-UV-B-TOC	285	SMB70-3006-00	186	VCA25	155
H2Opro-UV-D	285	SMB80-3003-75	186	VCA200	145, 146
H2Opro-UV-D-TOC	285	SMB80-3003-76	186	VCA700	150
H2Opro-UV-T	285	SMB80-3003-77	186	VCA701	150
H2Opro-UV-T-TOC	285	SMB80-3003-84	186	VCA800	153
H2Opro-VF-B	285	SMB80-3003-96	186	VD1005	378
H2Opro-VF-D	285	SMB80-3004-07	186	VF05C0	157
H2Opro-VF-D-TOC	285	SMB80-3004-70	186	VF05C4	157
H2Opro-VF-T	285	SMB80-3004-71	186	VF05P0	157
H2Opro-VF-T-TOC	285	SMB80-3004-80	186	VF05P1	157
	7, 366, 367, 415	SMB80-3004-81	186	VF05P2	157
	6, 350, 354, 378	SMB80-3004-82	186	VF05P3	157
	6, 350, 354, 415	SMB80-3005-00	186	VF05P4	157
ME235P	346, 350	SMB80-3005-10	186	VF05P6	157
ME235P-SD	425	SMB80-3005-11	186	VF05P7	157
ME235S	346, 350	SMB80-3005-12	186	VF05P9	157
ME254S	346, 350	SN01C	378	VF20C0	159

Order No.	Page	Order No.	Page	Order No.	Page
VF20C4	159	VN02H22ETO	167	VS0192	132
VF20H0	159	VN02H23	167	VS0202	135
VF20H1	159	VN02H23ETO	167	VS0212	135
VF20H2	159	VN02H31	167	VS0221	135
VF20H9	159	VN02H31ETO	167	VS0231	135
VF20P0	159	VN02H32	167	VS0232	135
VF20P1	159	VN02H32ETO	167	VS0241	135
VF20P2	159	VN02H33	167	VS0242	135
VF20P3	159 159	VN02H33ETO	167 167	VS0251 VS0252	135 135
VF20P4 VF20P7	159	VN02H41ETO VN02H42ETO	167	VS0252 VS0271	135
VF20P9	426	VN02H42L10 VN02H43	167	VS0291	135
VF988	345, 354	VN02H43ETO	167	VS0292	135
VF2396	354	VN02H91	167	VS0403	138
VF2562	345	VN02H92	167	VS0404	138
VF2880	345	VN02H93	167	VS0413	138
VF3604	354	VP0501	161	VS0423	138
VF3677	354	VP0502	161	VS0424	138
VF4016	344	VP0503	161	VS0433	138
VFA003	159	VP2001	161	VS0434 VS0443	138
VFA004 VFA005	157, 159 159	VP2002 VP2003	161 161	VS0443 VS0444	138 138
VFA005 VFA006	156, 157, 159	VP2003 VPA002	161	VS0473	138
VFA009	150, 157, 159	VPA005	153, 161	VS0474	138
VFA012	157, 159, 176, 178	VPA006	161	VS0601	140
VFA013	159	VPA007	161	VS0602	140
VFA016	157	VS01HT01	133	VS0611	140
VFA020	426	VS01HT21	133	VS0621	140
VFA030	157	VS01S1	132	VS0631	140
VFA031	157	VS02H01	135	VS0642	140
VFA032	157, 159	VS02H02	135	VS0651	140
VFA034	157	VS02H11	135	VS0652	140
VFA036	159	VS02H12	135	VS0661	140
VFP001	157, 159, 176, 178	VS02H21	135 135	VS0662 VS0671	140 140
VFP002 VFS202	157, 159, 176, 178 159	VS02H22 VS02H91	135	VS0671 VS0672	140
VFS204	159	VS02H92	135	VS0691	140
VFS502	157	VS02S1	135	VS0692	140
VFS504	157	VS02U1	135	VS1501	142
VK01P042	147	VS02U2	135	VS1502	142
VL1005	378	VS02V1	135	VS1511	142
VN01H01	165	VS02V2	135	VS1512	142
VN01H02	165	VS02X1	135	VS1521	142
VN01H2-SETO	165	VS02X2	135	VS1522	142
VN01H3-SETO	165	VS04S3 VS06S1	138 140	VS1531 VS1532	142 142
VN01H4-SETO VN01H21	165 165	VS15RH01	143	VS1532 VS1541	142
VN01H21 VN01H21ETO	165	VS15RH02	426	VS1542	142
VN01H21E10	165	VS15RH11	143	VS2002	146
VN01H22ETO	165	VS15RH12	143	VS2011	146
VN01H23ETO	165	VS15RH21	143	VS2012	146
VN01H31	165	VS15RH22	143	VS2021	146
VN01H31ETO	165	VS15RH91	143	VS2022	146
VN01H32	165	VS15RH92	143	VS2031	146
VN01H32ETO	165	VS15S1	142	VS2032	146
VN01H33ETO	165	VS20S1	146	VS2041	146
VN01H41	165 165	VS0101 VS0102	132 132	VS2051 VS2052	146
VN01H41ETO VN01H42	165	VS0102 VS0111	132	VS2052 VS2061	146 146
VN01H42ETO	165	VS0111	132	VS2062	146
VN01H42ETO VN01H43ETO	165	VS0121	132	VS2071	146
VN01H91	165	VS0122	132	VS2072	146
VN01H92	165	VS0131	132	VS2092	146
VN01HH12	165	VS0132	132	VS6001	150
VN02H01	167	VS0141	132	VS6002	150
VN02H02	167	VS0142	132	VS6011	150
VN02H2-SETO	167	VS0151	132	VS6012	150
VN02H03	167	VS0152	132	VS6021	150
VN02H3-SETO	167	VS0161 VS0162	132 132	VS6022 VS6031	150 150
VN02H4-SETO VN02H21	167 167	VS0162 VS0171	132	VS6031 VS6032	150 150
VN02H21ETO	167	VS0171 VS0172	132	VS6041	150
VN02H22	167	VS0191	426	VS6071	150

Order No.	Page	Order No.	Page	Order No.	Page
VS6072	150	WZ12001	356	YCS01-524-0X	381
VSA001	142	WZA26-CW	356	YCS01-525-0X	381
VSA002	142	WZA64	356	YCS01-613-0X	381
VSA003	150	WZA64-X	356	YCS01-614-0X	381
VSA005	146	WZA65-CW	356	YCS01-615-0X	381
VS-ARABUFPK	176	WZA124	356	YCS01-653-0X	381
VS-ARAMAXIB	176	WZA224	356	YCS01-654-0X	381
VS-ARAMAXIK	176	WZA224-ND	356	YCS011-351-0X	381
VS-ARAMINIB	176	WZA225-CW	356	YCS011-352-0X	381
VS-ARAMINIK	176	WZA323	356	YCS011-511-0X	381
VS-ARGBUFPK	176	WZA523	356	YCS011-611-0X	381
VS-ARGMAXIB	176	WZA623-X	356	YCS011-612-0X	381
VS-ARGMAXIK	176	WZA1203	356	YCS011-651-0X	381
VS-ARGMINIB	176	WZA6202-X	356	YCS011-652-0X	381
VS-ARGMINIK VS-ARSTPKA2	176 176	WZA8202 WZA12001	356 356	YCS31-611-0X YCS31-612-0X	381 381
VS-ARSTPKG2	176	WZA12001 WZA12001-X	356	YCS31-613-0X	381
VS-AVPQ020	169, 181	WZG1	356	YCS31-614-0X	381
VS-AVPQ101	169, 182	WZG2	356	YCS31-615-0X	381
VS-AVPQ102	169, 182	WZG10	356	YCS31-651-0X	381
VS-AVPQ502	169, 183	WZG20	356	YCS31-652-0X	381
VS-IX01DH24	169, 171	YAC01MSA	344	YCS31-653-0X	381
VS-IX01DM24	169, 171	YAC01MSE	344	YCS31-654-0X	381
VS-IX01QH24	169, 171	YAC01MSU	344	YCS31-655-0X	381
VS-IX01QM24	169, 171	YAT01MA	365, 367	YCS31-711-0X	381
VS-IX01SH24	169, 171	YAW01	385	YCS31-712-0X	381
VS-IX01SQ16	171	YAW02	385	YCS31-713-0X	381
VS-IX20DH08	169, 171	YAW03	385	YCS31-714-0X	381
VS-IX20DM08	169	YAW04	385	YCS31-715-0X	381
VS-IX20QH08	169, 171	YAW05	385	YCW013-0X	382
VS-IX20QM08	169, 171	YAW11	385	YCW023-0X	382
VS-IX20SH08 VS-IX20SM08	169, 171	YAW12 YAW13	385 385	YCW053-0X YCW0111-0X	382 382
VS-LVPQ500	169, 171 185	YAW14	385	YCW111-0X YCW113-0X	382
VS-LVPQ1000	185	YAW21	385	YCW0121-0X	382
VS-MCBUFPK	178	YAW32	385	YCW123-0X	382
VS-MCMAXIB	178	YAW41	385	YCW153-0X	382
VS-MCMAXIK	178	YAW42	385	YCW0211-0X	382
VS-MCMINI24	178	YAW43	385	YCW213-0X	382
VS-MCMINIB	178	YAW50	385	YCW0221-0X	382
VS-MCST04	178	YAW50GL	385	YCW223-0X	382
VS-RP218L24	180	YAW51	385	YCW253-0X	382
VS-SP08HAIGG	179	YAW52	385	YCW311-0X	383
VS-SP08HAR	179	YAW53	385	YCW312-0X	383
VS-SP50HAR	179	YAW100CI	378, 385	YCW313-0X	383
VW08ID02	169, 171	YAW100GL YAW200GL	385	YCW314-0X YCW316-0X	383 383
VW08IQ02 VW08IQ02V	169, 171 175	YAW500GL	385 385	YCW321-0X	383
VW08IS02	169, 171	YAW1000GL	385	YCW322-0X	383
VW08IS02V	175	YAW2000GL	385	YCW323-0X	383
VW08VAA02	173	YAW5000GL	385	YCW324-0X	383
VW08VAA03	173	YAW10000GL	385	YCW326-0X	383
VW08VAA04	173	YBR02FC	346	YCW351-0X	383
VW08VAC01	173, 174, 175	YBR03PS2	344	YCW352-0X	383
VW24HT051	133	YBT01	346, 347	YCW353-0X	383
VW96VAA03	172	YBT02	346, 347	YCW354-0X	383
VW96VAA04	172	YCC01-0024M01	346	YCW356-0X	383
VW96VAA05	172	YCC01-MSD3	344	YCW411-0X	383
VW96VAC01	172, 174, 175	YCC01-MSED3	344	YCW412-0X	383
WZ2P-CW	356	YCC01_MSM3	344	YCW413-0X	383
WZ64-CW	356	YCC01-USBM2 YCP03-1	346 354	YCW414-0X YCW416-0X	383 383
WZ64S WZ124-CW	356 356	YCP04-HW	354	YCW421-0X	383
WZ124-CW WZ124S	356	YCP04MS	345, 354	YCW422-0X	383
WZ1243 WZ214S	356	YCP04-PT	345, 354	YCW423-0X	383
WZ215-CW	356	YCP04-PTPro	345, 354	YCW424-0X	383
WZ224-CW	356	YCP04-PTProPlus	354	YCW426-0X	383
WZ323	356	YCP04-VTK	345, 354	YCW451-0X	383
WZ523	356	YCP04-VTKPlus	354	YCW452-0X	383
WZ523-CW	356	YCS01-513-0X	381	YCW453-0X	383
WZ614-CW	356	YCS01-514-0X	381	YCW454-0X	383
WZ1203	356	YCS01-515-0X	381	YCW456-0X	383
WZ8202	356	YCS01-523-0X	381	YCW0511-0X	382

Order No.	Page	Order No.	Page	Order No.	Page
YCW512-0X	383	YCW4228-00	384	YDS80C	378
YCW513-0X	383	YCW4238-00	384	YDS82C	378
YCW514-0X	383	YCW4528-00	384	YDS85C	378
YCW516-0X	383	YCW4538-00	384	YDS87C	378
YCW0521-0X	382	YCW5128-00	384	YFH01MS	345
YCW522-0X	383	YCW5138-00	384	YFS01	344, 346
YCW523-0X	383	YCW5148-00	384	YGS01ME	346
YCW524-0X	383	YCW5228-00	384	YHS01MS	344, 349
YCW526-0X	383	YCW5238-00	384	YHS02	344, 346
YCW551-0X	383	YCW5248-00	384	YIB01-0DR	345, 346, 352
YCW552-0X	383	YCW5528-00	384	YIB01-0UR	346, 352
YCW553-0X	383	YCW5538-00	384	YP50K	378
YCW554-0X	383	YCW5548-00	384	YPE01RC	344, 346
YCW556-0X	383	YCW6148-00	384	YPR02C	378
YCW611-0X	383	YCW6228-00	384	YRB05Z	346, 347
YCW612-0X	383	YCW6238-00	384	YRB06Z	347
YCW613-0X	383	YCW6248-00	384	YRB08Z	347
YCW614-0X	383	YCW6528-00	384	YRD03Z	344, 346
YCW615-0X	383	YCW6538-00	384	YRD11Z	344, 346
YCW616-0X	383	YCW6548-00	384	YSC02	344, 365
YCW621-0X	383	YCW6554-0X	383	YSL01D	346
YCW622-0X	383	YCW6559-0X	383	YSN01DC	378
YCW623-0X	383	YCW6569-0X	383	YSN01LC	378
YCW624-0X	383	YCW7138-00	384	YSS3138-6538-0X	381
YCW625-0X	383	YCW7148-00	384	YSS5128-6528-0X	381
YCW626-0X	383	YCW7154-0X	383	YSTP01	345, 346, 352
YCW651-0X	383	YCW7159-0X	383	YSZ01C	378, 385
YCW652-0X	383	YCW7169-0X	383	YSZ01RMC	378, 385
YCW653-0X	383	YCW7254-0X	383	YSZ02C YTC01	378, 385
YCW654-0X	383	YCW7259-0X	383	YWCF02	346
YCW655-0X	383	YCW7269-0X YCW7554-0X	383	YWCF03	350 350
YCW656-0X YCW711-0X	383 383	YCW7554-0X YCW7559-0X	383 383	YWCG01	350
YCW711-0X YCW712-0X	383	YCW7569-0X	383	YWCG01	350
YCW714-0X	383	YCW8157-0X	383	YWCG02	350
YCW715-0X	383	YCW8159-0X	383	YWCG04	350
YCW716-0X	383	YCW8257-0X	383	YWCG07	350
YCW721-0X	383	YCW8259-0X	383	YWCG16	350
YCW722-0X	383	YCW8557-0X	383	YWP01CP	347
YCW723-0X	383	YCW9157-0X	383	YWP01MC	346
YCW724-0X	383	YCW9159-0X	383	YWP01ME	346
YCW751-0X	383	YDB01WZA	353	YWP01MS	345
YCW752-0X	383	YDB05MA	365	YWP03MS	345, 349
YCW753-0X	383	YDH01MS	345	YWT03	345, 346
YCW754-0X	383	YDK01	346, 347, 351	YWT04	345, 346
YCW813-00	383	YDK01LP	347, 351	YWT09	345, 346
YCW814-0X	383	YDK01MS	345, 351	YWT10	350
YCW823-00	383	YDK02MS	345	YWT11	350
YCW824-0X	383	YD001MS-B	344		
YCW853-00	383	YD001MS-P	344		
YCW854-0X	383	YD001MS-R	344		
YCW913-00	383	YDP01MA	365		
YCW914-00	383	YDP03-0CE	365		
YCW1111-0X	382	YDP10-0CE	344		
YCW1121-0X	382	YDP10BT-0CE	344		
YCW1211-0X	382	YDP20-0CE	337, 340, 346, 360		
YCW1221-0X	382	YDP20-PH	395		
YCW1511-0X	382	YDR200SIC	378		
YCW1521-0X	382	YDR500SIC	378		
YCW2111-0X YCW2121-0X	382 382	YDR1000SIC YDS01C	378 378		
YCW2211-0X	382	YDS01CP	347		
YCW2211-0X YCW2221-0X	382	YDS01WZA	353		
YCW2511-0X	382	YDS02CP	347		
YCW2521-0X	382	YDS03C	378		
YCW3128-00	384	YDS04MA	365		
YCW3138-00	384	YDS05C	378		
YCW3228-00	384	YDS20C	378		
YCW3238-00	384	YDS22C	378		
YCW3528-00	384	YDS24C	378		
YCW3538-00	384	YDS26C	378		
YCW4128-00	384	YDS62C	378		
YCW4138-00	384	YDS64C	378		

Sartorius Stedim Biotech GmbH Weender Landstrasse 94–108 37075 Goettingen Germany

Phone +49.551.308.0 Fax +49.551.308.3289

www.sartorius-stedim.com

Sartorius Weighing Technology GmbH Weender Landstrasse 94–108 37075 Goettingen Germany

Phone +49.551.308.0 Fax +49.551.308.3289

www.sartorius-mechatronics.com

Specifications subject to change without notice. Printed in Germany on paper that has been bleached without any use of chlorine.

Publication No.: S--0300-e11065 Order No.: 85030-519-74